

#### **Sydney University Cricket Club**

#### **Contact details:**

TAG Family Foundation Grandstand B23 Regimental Drive The University of Sydney NSW 2006

**P** (02) 9351 4965 | **M** 0403 945 159

**E** info@sydneyuniversitycricket.com.au


www.sydneyuniversitycricket.com.au

Sydney University
Cricket Club

Annual Report 2019–20











The Sydney University Cricket Club would like to thank all of our donors, sponsors and strategic partners:

























## Contents

| Chairman's Report                     | 2  | A.W. Green Shield Statistics                           | 02          |
|---------------------------------------|----|--|-------------|
| Office Bearers, Delegates & Officials | 4  | Awards and Trophies 2019–20 Season                     | 63          |
| SUCC Vice Presidents and Life Members | 5  | Representative Players and Scholarship Holders         | 64          |
| Vice President (Finance) Report       | 6  | Lions Report   | 66          |
| General Manager's Report              | 8  | UWCC President Report                                  | 68          |
| Director of Cricker Report            | 10 | Obituaries   | 72          |
| Foundation Report                     | 12 | Remembering the Fallen                                 | 75          |
| SUCC Foundation                       | 14 | Club Administration Records                            | 76          |
| Club Captain's Report                 | 16 | Sydney Uni Sport & Fitness Blues and Golds for Cricket | t <b>78</b> |
| First Grade Report                    | 20 | University Players in Test Cricket                     | 80          |
| Second Grade Report                   | 28 | University Players in First Class Cricket              | 82          |
| Third Grade Report                    | 32 | Club Trophy Winners                                    | 84          |
| Fourth Grade Report                   | 36 | Club Records: All Grades, 1864–2019                    | 87          |
| Fifth Grade Report                    | 40 | Club Records: 1854-93                                  | 90          |
| Metropolitan Cup Report               | 44 | First Grade Records                                    | 92          |
| Poidevin-Gray Shield Statistics       | 48 | Second Grade Records                                   | 98          |
| Full Club Statistics                  | 52 | Third Grade Records                                    | 100         |
| First Grade Statistics                | 56 | Fourth Grade Records                                   | 102         |
| Second Grade Statistics               | 57 | Fifth Grade Records                                    | 104         |
| Third Grade Statistics                | 58 | Lower Grade Records                                    | 106         |
| Fourth Grade Statistics               | 59 | Poidevin-Gray Shield Records                           | 107         |
| Fifth Grade Statistics                | 60 | A.W. Green Shield Records                              | 108         |
| Metropolitan Cup Statistics           | 61 | Veterans Records                                       | 109         |
| Poidevin-Gray Shield Statistics       | 62 | All Time Leading Aggregates                            | 110         |
|                                       |    |  |             |

# Chairman's Report

## I HOPE THIS REPORT FINDS YOU AND YOUR LOVED ONES WELL DURING THESE EXTRAORDINARY TIMES.

It's fair to say the 2019–20 season was like no other ever seen before in our 156-year history. I understand not even in war times has a Grade or Premier Cricket season been abandoned; a reasonable sign of the enormous difficulty and uncertainty experienced by us all this year.

On this it is worth acknowledging and thanking the many people who have helped us navigate the substantial uncertainty and change. Firstly to SUSF who have been fantastic in the way they have communicated and worked to support SUCC throughout the turbulence, despite their own significant uncertainty and challenges. Secondly to Cricket NSW and the SCA who have made tough, unpopular and in my opinion very good decisions during extreme uncertainty and lots of opinion. They should all be commended for their management of the crisis. Lastly to our General Manager Colin Robertson who has been nothing short of brilliant throughout the enormous chaos.

That said, despite the challenges that COVID-19 presented and continues to present, it's important that we don't lose sight of the great season that 2019-20 was. From both a playing perspective, and in terms of the club's off-field performance we had a fantastic year, and one that we should celebrate.

#### Our on-field success

The on-field momentum this season continued. From a silverware and team result perspective, whilst an unusual finish, we had a great year including these impressive achievements:

- First grade Runners up in the Belvedere Cup.
- First grade Champions in the Limited-Overs competition.
- Third grade Both Premiers and Minor Premiers.
- Fourth grade Both Premiers and Minor Premiers.

The list of achievement continues, with many great individual accolades including:

- Our leadership remains stellar with Liam Robertson (First Grade) and Henry Clark (Third Grade) ranking first by the umpires, along with Max Hope (Second Grade) and Andrew Wilkinson (Fifth Grade) being coming second and third respectively.
- Liam Robertson and Dugald Holloway were both selected in the First Grade team of the season.

- Hayden Kerr managed to debut both for The Sydney Sixers and NSW Blues.
- Hayden Kerr winning the Bill O'Reilly Medal.

My thanks and congratulations to not only the players involved in these achievements, but the enormous support from players, coaches and supporters. All of these are team results in the end, and all should be congratulated.

Another important success story from the season has been again the fantastic leadership from our captains. The results speak for themselves, but the player feedback clearly highlighted the quality of leadership at the club. My personal view is that the captains have a very significant impact on our ongoing playing performance, and their hard work is often overlooked. So to Liam Robertson (First Grade), Max Hope (Second Grade), Henry Clark (Third Grade), Ash Cowan (Fourth Grade), Andrew Wilkinson (Fifth Grade), Greg Cade (Metropolitan Cup), Ryan McElduff (Poidevin-Gray) and Willoughby Watson (Green Shield) my sincere thanks for all of your efforts.

Coaching also continues to be a big focus and enormous asset for the club. You can't have high quality expectations without a strong group of dedicated coaches who are obsessed with player development. To **Cam Borgas**, and his team of **Tim Ley** (First Grade and Poidevin-Gray), **Grant Lambert** (Specialist), **Chris Blake** (Fielding), **David Alleyne** (All round) along with **Henry Clark** and **Ryan Danne** looking after AW Green Shield, my sincere thanks for your efforts. In reviewing the player feedback, it was clear how well respected our coaching is, and your efforts are greatly appreciated.

#### Significant off field momentum

This year was always going to be a significant challenge off the park. Our newly appointed General Manager Colin Robertson took the reins only as the season commenced and had a lot to get up to speed on to ensure smooth running of the club. Pleasingly the results were immediate, with Colin quickly building on the great work done in previous years. He was able to combine his business skill and love of both the game and our club to achieve some great progress on all fronts. We are very lucky for his expertise and dedication, and on behalf of the club I wanted to thank Colin for a great job this year. We are in great hands.

From a sponsor perspective we again managed to recruit the cream of the crop. My thanks go out to the amazing supporters of our Club including FDC Construction, Henry William Lawyers,

Firetrail Investments, Surjit's Indian Restaurant, Sports Clinic, ISC and The Toxteth. Your support is very much appreciated, and our success in recent years is in a very big way due to your support.

We had a number of crucial contributors who were "just" off the field. Some notable mentions:

- Phil Logan who again did a stellar job as Chairman of Selectors. It is often a thankless task, but Logs is very dedicated to the selections and does a great job.
- John Kilford, Russell Cowell, Jon Cant, Samir Doshi and Alex Clark represented us brilliantly from a scoring perspective, with John also looking after the all-important net co-ordination at training.
- Anand Karuppiah brought enormous energy to the AW
  Green Shield management that has been commented on and
  appreciated by all involved. Thank you Anand. Mandy Johns
  once again ran the canteen over the Green Shield season
  and her contribution is as always very much appreciated.

The year has been incredibly productive from our Board's perspective, with an energy and enthusiasm that is only growing our momentum. To our President Bruce Collins and fellow Board members Liam Robertson, Ben Joy, Tom Kierath, Greg Mail, Josh Toyer, Hayden Kerr, Tom Fullerton, Hartley Anderson, David Miller, Phil Logan and Mark Faraday, my sincere thanks for your enormous and ongoing contribution to the club. We made great progress this year and, pending AGM elections, I look forward to working with you to keep this momentum going. I should note that both Mark Faraday and Greg Mail stepped down from the board this year, with Mark Faraday taking a Director's role with SUSF, and Greg Mail the role of Director of Cricket at CNSW. We wish both of Greg and Mark enormous success in these roles and thank them for their ongoing support of SUCC.

Also, I wish to thank our Club Patron **Alan Crompton**. Alan has presided in the role since 2003 and has recently expressed a desire to stand down from the role. I reluctantly accept this request but thank him for his enormous contribution to our great club for a period of over 60 years.

From a financial management perspective, the club continues to improve its financial capability and balance sheet. As discussed in previous forums, a big focus for the Board is to strengthen our outlook by securing additional playing facilities and the right Cricket infrastructure. To do this, it was identified that we needed to strengthen the club balance sheet to best be able to drive this agenda in key areas through co-

investment. To this objective, the club finishes the 2019–20 season with a healthy cash position of \$103, the highest in our history. This great result provides us with a platform to make significant headway in dealing with some of the big infrastructure challenges facing us in current times.

During these financially uncertain times, this surplus provides is with some measure of comfort. We have elected to isolate half of the funds as a buffer against potential unforeseen ongoing financial impact from COVID-19. That said, we are not resting on our laurels, and we are close to being able to announce our first investment initiative in conjunction with SUSF. This is following ten years of player and supporter feedback, and as many years negotiating with many stakeholders. We are excited by the prospect of announcing this project as soon as the details are confirmed. Our hope is that this project will signal the launch of a wider fundraising and investment initiative. Details to follow, but we are enthused to see some emerging momentum on this important club initiative. This has been made possible by many years of hard work, generosity and support from the SUCC community.

I also wanted to report on the most important and valuable part of SUCC; our culture. One of performance, fairness and winning the right way. I am glad to report that this year we again prospered on this theme by coming third in the all-important Spirit of Cricket Award. I have always considered this to be one of the best indicators for how we are going as a club from a culture perspective. A culture of playing the game in the correct way, that has been passed down over 150 years is extremely valuable, and in many ways our one of our most important assets. From this perspective, we continue to thrive, and my thanks goes to all previous and current players for their enormous contribution to this core pillar to our substantial momentum.

Lastly, we appreciate the enormous support of our community. Be it parents, friends, former players or sponsors. Seeing you at the games or functions is a great joy to the playing group. Your ongoing support is a big driver in our success on and off the field, and for your efforts we are very thankful.

I am excited to write this as the starting date of the 2020–21 season is becoming a little clearer. Wishing all the players good luck in making our 157th season even better than the last.

Sincerely

Adam Theobald CHAIRMAN

ANNUAL REPORT 2019-20 // Sydney University Cricket Club // ANNUAL REPORT 2019-20

## Office Bearers, Delegates & Officials

| Patron                 | Alan Crompton OAM   |
|------------------------|---|
| President              | Bruce Collins QC  |
| Board of<br>Management | Chairman: A F Theobald  Vice-Presidents: Finance: B Joy Operations: T W R Kierath Treasurer: L S Robertson  General Manager: C M Robertson  Director of Cricket: C J Borgas  Secretary: H Kerr  Foundation Chair: P W Logan  Club Captain: T Fullerton  Delegates to SCA: J Toyer  Delegate to NSWCA: J Toyer  Alumni/Foundation: H Anderson  Performance: G J Mail |
| Coaches                | Club:  C J Borgas  T Ley (Assistant)  Specialists: D Alleyne G Lambert  Poidevin-Gray: T Ley  A W Green Shield: H. Clark/R. Danne   |
| Captains               | First Grade: L S Robertson  Second Grade: M Hope  Third Grade: H Clark  Fourth Grade: A Cowan  Fifth Grade: A Wilkinson  Metropolitan Cup: G Cade  Poidevin-Gray: R McElduff  Green Shield: W Watson  |

## SUCC Vice Presidents

#### **AGM WHEN FIRST ELECTED**

| R E Alexander           | 1969 | R Green               | 1983 | MJ Phelps       | 2019 |
|-------------------------|------|-----------------------|------|-----------------|------|
| H Anderson              | 1993 | J A Grimble           | 1988 | G H Pike        | 1975 |
| Hon Justice D Armati    | 1978 | B Hickey              | 1986 | K W Pitty       | 1996 |
| J Baird                 | 1979 | M J Ives              | 1969 | D Quoyle        | 2001 |
| J W Banks               | 1991 | P V James             | 1970 | G E Reed        | 1986 |
| Dr. P J Beale           | 1982 | Dr T Jenkins          | 1983 |                 |      |
| Adj Prof. M T B Bonnell | 1995 | T W R Kierath         | 2019 | Dr R J Richards | 1958 |
| D A Butchart            | 2009 | J Kilford             | 2019 | Prof D D Ridley | 1976 |
| L J Carrington          | 1978 | R J Lamble AO         | 1957 | D Robinson      | 1970 |
| B W Collins QC          | 1989 | Dr C Latimer          | 1986 | J F Rodgers     | 1975 |
| G Cooper                | 1990 | E B LeCouteur         | 1965 | P J Rodgers     | 1990 |
| R Cotton                | 1971 | R J Lee               | 1971 | G C Russell     | 1969 |
| E J M Cowan             | 2019 | TJD Ley               | 2019 | J M Saint       | 2019 |
| Dr M J Counsel          | 1983 | M G L'Estrange AO     | 1976 | G J Scahill     | 1972 |
| T Croft                 | 2008 | P W Logan             | 1990 | D D Scanlan     | 1970 |
| A B Crompton OAM        | 1968 | G B T Lovell          | 1990 |                 |      |
| D Cheever               | 1997 | P H T Lovell          | 1965 | P H Scanlan AM  | 1968 |
| M Dickens               | 1983 | P Mackay              | 1983 | Dr D Scott-Orr  | 1958 |
| B M Druery              | 1975 | C I M McRae           | 1981 | M F Sewell      | 1980 |
| J G Erby AM             | 1962 | G J Mail              | 2019 | A D Shaw        | 1990 |
| J H Everett AO          | 1964 | J Malicki             | 1973 | J B Spence      | 1975 |
| A J Falk                | 1974 | G R J Mathews         | 2019 | S Stanton       | 2019 |
| M C Farrow              | 1995 | l Moran               | 2019 | R H Storey      | 1972 |
| I E Fisher              | 1970 | D C V Morgan          | 1982 |                 |      |
| I W Foulsham            | 1970 | T Murphy              | 1995 | R J Thomas      | 1969 |
| Peter W Gray            | 1981 | Mr Justice P J Newman | 1965 | Dr C J Tomko    | 1995 |
| Phil G Gray             | 1992 | M B Pawley OAM        | 1967 | J R White       | 1981 |
| Phil J Gray             | 1989 | A Pearson             | 1999 | E G Wiles       | 1996 |
| S Gray                  | 2001 | R Pearson OAM         | 1975 | G R Wilson      | 1978 |
|                         |      |                       |      |                 |      |

## SUCC Life Members

#### **AGM WHEN NOMINATED**

| D A Butchart     | 2010 | M C Farrow   | 2005 | G H Pike        | 2014 |
|------------------|------|--------------|------|-----------------|------|
| L J Carrington   | 2014 | I E Fisher   | 1999 | D Quoyle        | 2007 |
| B W Collins QC   | 2003 | I W Foulsham | 2003 | Prof D D Ridley | 1996 |
| E B Le Couteur   | 1996 | G Harris     | 2008 | J F Rodgers     | 1996 |
| A B Crompton OAM | 1983 | P W Logan    | 2007 | G J Scahill     | 1977 |
| M W B Faraday    | 2017 | G J Mail     | 2017 | A F Theobald    | 2015 |

## Vice President (Finance) Report

PLEASE FIND ENCLOSED FINANCIAL REPORTS FOR SYDNEY UNIVERSITY CRICKET CLUB'S (SUCC) 2020 ANNUAL REPORT. IN THE 12 MONTHS TO 31 MAY 2020 THE CLUB RECEIVED REVENUE OF \$306,915 (DOWN FROM \$342,737 IN THE 2018/19 YEAR) AND INCURRED EXPENSES OF \$252,033, LEAVING A SURPLUS FOR THE YEAR OF \$54,882.

The comparative result for 2018/19 was a surplus of \$19,663. The club continues to be in a surplus position at the end of 2019/20 with a total consolidated surplus of \$101,439, in line with the \$100,000 balance NSW cricket recommends clubs holding.

As a board we are committed towards strengthening our financial position, as we look to invest in the growth of the cricket club both on and off the field. We are approaching a period of significant risk, with an uncertain outlook with respect to funding in the future, which is why maintaining a surplus within the club is crucial to ensure we can maintain the high standard of coaching and management the club enjoys.

The University of Sydney continues supporting the student activities, especially the sporting clubs. The Club wishes to thank the University for this, as well as all our other club sponsors.

Congratulations to all members and supporters for another successful season, albeit with a strange conclusion, and we look forward to many more to come.

Ben Joy
VICE PRESIDENT (FINANCE)

### **Financial Statements**

#### **Income & Expenditure Summary**

For the year ended 31st May 2020

|  | 2019/20 | 2018/19 |
|--|---------|---------|
|  | Actual  | Actual  |
| Consolidated surplus/(deficit) at 1 June | 46,557  | 26,894  |
| Income:                                  |         |         |
| Grants/allotments                        | 181,737 | 237,930 |
| Sponsorships                             | 38,580  | 38,000  |
| Fundraising & Social                     | 28,565  | 23,820  |
| Cricket Operations                       | 58,033  | 42,987  |
| Total Revenue                            | 306,915 | 342,737 |
| Expenditure:                             |         |         |
| Fundraising & Social                     | 5,963   | 42,372  |
| Cricket Operations                       |         |         |
| - Coaching Program                       | 97,015  | 91,888  |
| - Match Day                              | 67,452  | 81,569  |
| General Administration                   | 81,603  | 107,245 |
| Total Expenditure                        | 252,033 | 323,074 |
| Surplus/(deficit) for year               | 54,882  | 19,663  |
| Consolidated surplus/(deficit) at 31 May | 101,439 | 46,557  |

## General Manager's Report

THE 2019/20 SEASON IS ONE WHICH WILL BE ESPECIALLY REMEMBERED FOR REASONS NOT ONLY RELATING TO THE NORMAL **CRICKET PERFORMANCES AND CLUB OPERATIONS BUT ALSO TO EXTREMITIES IN** THE WEATHER AND LATTERLY THE COVID-19 PANDEMIC. THE CLUB WAS POSITIONED STRONGLY FOR PREMIERSHIPS IN FIRST. THIRD AND FOURTH GRADES, HAVING ALL **QUALIFIED FOR HOME QUARTER FINALS.** THREES AND FOURS DESERVEDLY WON THEIR RESPECTIVE MINOR PREMIERSHIPS WITH CONSISTENTLY STRONG ALL ROUND PERFORMANCES THROUGHOUT THE SEASON. **OUR FIRST GRADERS DISPOSED OF THE** LOSING FINALISTS TAG BY SECURING THE LIMITED OVERS CUP IN A TOUGH TUSSLE WITH NEIGHBOURS RANDWICK PETERSHAM.

The season was always going to be a testing period for the club, firstly with the departure of Dale Bryant my predecessor and the retirement of numerous experienced stalwarts of the playing group.

Dale leaves a legacy of administration excellence which I thankfully can utilize to smooth the transition into my new role. I have over many years been a close supporter of Sydney University Cricket Club and now realize the work that Dale had been leading behind the scenes to ensure the success of the club in all aspects. I wish Dale all the very best in his new position with Cricket New South Wales. Our loss is their gain. Thank you for all your dedication during your time with our club.

The playing group said farewell to Tom Kierath, a magnificent servant of the club. His determination, competitiveness, leadership and all round cricketing abilities are a resource extremely difficult if not impossible to replace. Tim Ley also called a closure on his stellar career with SUCC at the end of 2018/19 season. During his time with the club he has spearheaded the attack from the front and lifted the team in tough times. His departure along with second grade skipper James Larkin, Steve (runs in the sun Hobbo) Hobson, together with other club members, created opportunities for younger players to seize. These rebuilding phases in any club determine

the depth and strength of the organization. Sydney University CC has certainly experienced this in 2019/20 and will benefit from tough seasons in a few of our grades to emerge stronger having learnt from this.

My thanks must go firstly to Adam Theobald, Bruce Collins and the entire board for the manner in which I was welcomed into the team. Adam's direction and foresight is a privilege to work with and I have learnt a tremendous amount from him and will continue to do so. Hartley Anderson and Phil Logan have been quiet experienced advisors, always prepared to discuss strategies and planning from their position of having been there and done that on numerous previous occasions. I thank you both. To Ben Joy, Dave Miller, Josh Toyer and Liam Robertson (mid-tier) specialists, your knowledge and modern perspective on the club's operation and finances has been a huge help. Your involvement on the board along with Tom Kierath, augurs well for the club's administration in the future. Ed Arnott must be thanked for his work during the absence of a General Manager at the busiest time of the season and for the introductions to the systems and other club administrators

Cameron Borgas, Tim Ley and their coaching team have handled the training and on field aspect with the utmost professionalism expected of this great club. I thank Cameron for his advice and support throughout the season, especially during my baptism of fire initial few months. It was a great feeling to know I was surrounded by experienced individuals when required. Grant Lambert has added the extra professionalism as always. Chris Blake, Dave Alleyne and our Green Shield coaches, Henry Clark and Ryan Danne, complimented an impressive coaching team.

The Sydney University Club Captain's role was awarded to Tom Fullerton. I first met Tom in September at the season launch and it very quickly became apparent to me that Tom's personality exuded the quiet confidence of a young passionate, reliable clubman, with the integrity befitting the position of a club leader. I am indebted to Tom for his assistance throughout the season especially with our weekly website posts and player driven events. He made a significant contribution to the success of the Trivia evening. It is a pleasure to announce that he has accepted a second term as Club Captain. I look forward to building on our working relationship for the success of the club.

To all our team captains, Liam Robertson, Max Hope, Henry Clark, Ash Cowan, Andrew Wilkinson and Greg Cade your weekly communication and time spent making sure the playing group are all well advised and informed is greatly appreciated. Weekly selection meetings, myCricket duties and captain's reports are additional tasks that you take on over and above your on field leadership. Congratulations must also be given to Liam Robertson and Henry Clark for being selected as their respective grade captains of the year. Max Hope and Andrew Wilkinson also ranked highly in the awards for second and fifth grades highlighting the wealth of leadership skills within the club. Thanks must also be given to Phil Logan for his calm knowledgeable advice given in selection deliberations, a role that is extremely important in assisting the captains. Successful clubs revolve around team leaders and we at SUCC are very fortunate to have an abundance of quality in this department.

2019/20 witnessed the first of SUCC's Indigenous Academy training sessions that coincided with Cricket Australia's reconciliation round. Behind the scenes work done by a passionate group of volunteers, led by Tim Croft, Phil Logan, John Grimble and the indigenous community has been very much appreciated and the foundations have been laid to develop this extremely worthwhile project.

John Kilford once again has been a pleasure to work with and his professionalism over and above his first grade scoring is irreplaceable. He continues to offer invaluable support to Russell Cowell our second grade scorer who we also thank for his efforts during the season. Russell is always keen to learn and his communication during the season is appreciated.

Whilst our Green Shield on field season was extremely disappointing, a huge thanks must always go to the people behind the scenes that make it all happen. Anand Karrupiah (Manager) and organization, Mandy Johns for her work in the canteen and general support, Samir Doshi for his scoring duties along with all the parents of our players.

Special mention must be made of our behind the scenes stats guru, Max Bonnell. His weekly contributions to the website and this annual report are invaluable and keep the SUCC community fully up to date with all the milestones and achievements. An enormous thankyou Max.

James Rodgers as always continues his contribution to the Club through his historical insights, combined with his assistance in the annual report and his mandatory visits to SUCC matches across the grades. You are a legend James. Disappointments during the season were firstly the Great Debate having to be postponed and secondly the Annual SUCC Golf Challenge. I must convey my appreciation to Liam Robertson in particular, for the enormous amount of work he had dedicated to the planning of the golf event that was going witness a full field at St. Michaels Golf Course. Unfortunately, the Covid–19 pandemic took control seven weeks prior to the event and all golf courses closed their doors to corporate days three weeks out from tee off. Our thanks must also go to our Chairman Adam Theobald for securing the major sponsorship of "Horwood Nolan Real Estate". We look forward to working with all the partners that had committed to the Challenge when the situation returns to normal.

SUCC would not be able to operate without the massive contribution from our major sponsor FDC Construction and Fitout, together with Henry Williams Lawyers, Firetrail Investments, The Toxteth Hotel, Surjit's Indian Restaurant, ISC Teamwear and the Sports Clinic. Our sincere thanks goes out to you all.

At the end of 2019, SUSF said farewell to Rob Smithies after a stellar career with the organisation. On behalf of all the Board, players and supporters of SUCC we thank Rob for his efforts and support over the years and wish him all the very best in the future. We look forward to working closely with Interim CEO Ed Smith, together with Tristan Liles, Daryl Davidson and all the staff at SUSF. We fully understand how much you do for us and are extremely appreciative.

We all look forward to an uninterrupted successful 2020/21 season for the Club.

Colin Robertson
GENERAL MANAGER

ANNUAL REPORT 2019-20 // Sydney University Cricket Club // ANNUAL REPORT 2019-20

## Director of Cricket Report

2019-20 WAS ANOTHER VERY SUCCESSFUL SEASON FOR THE SYDNEY UNIVERSITY CRICKET CLUB, HIGHLIGHTED BY OUTSTANDING INDIVIDUAL PROGRESS THROUGHOUT OUR PLAYING GROUP AND THE ADDITION OF A FURTHER FOUR PREMIERSHIPS TO OUR COLLECTION. UNFORTUNATELY, THE SEASON WAS BROUGHT TO A SUDDEN END IN THE MOST UNPRECEDENTED CIRCUMSTANCES, WITH THE EFFECTS OF THE COVID-19 GLOBAL PANDEMIC LEADING TO A CANCELLATION OF ALL FINALS AT THE CONCLUSION OF THE MINOR ROUND AS SYDNEY BRACED TO ENTER A COMPLETE LOCKDOWN.

A Club Championship winning 2018–19 season was followed by a relatively significant turn-over of senior personnel, with ten players who had played 1st or 2nd Grade not continuing in 2019–20. Long term injuries to Joe Kershaw and Devlin Malone further stretched our depth during the season, but this also presented opportunity.

It was extremely pleasing to see an incredible 32 players progress up the grades across the season, to all achieve a new personal best level of cricket. This was highlighted by Hayden Kerr earning selection for both NSW and the Sydney Sixers, and Kieran Tate, William Masojada and Charlie Dummer all making their 1st Grade debuts for the club.

To provide some context, I have tracked this data point for the past four seasons and the number of personal bests recorded this season is almost 50% higher than any previous year, and clearly demonstrates opportunity exists to progress your cricket up the grades at Sydney University Cricket Club.

Premierships in 1st Grade (Limited-Overs Cup), 3rd Grade, 4th Grade and at University Nationals also indicate that the opportunities presented were largely taken with both hands, and that this internal progress of talent was well deserved and did not compromise our success.

The 3rd Grade were particularly dominant and thoroughly deserving of their title. It would have been a great shock if they didn't claim the Premiership in the traditional manner, had COVID-19 not interrupted the season prior to the 1st week of

finals. They were a very well balanced team, well led by Henry Clark and regularly had 11 contributors. Charles Litchfield (443 @ 44) and Bennett Walsh (365 @ 73), amongst others, dominated with the bat while Henry Clark (27 @ 10), Sam Wood (18 @ 14), Murray Watts (17 @ 9) and Josh Toyer (17 @ 16) excelled with the ball. Congratulations to all who were involved throughout the season.

The 4th Grade had an excellent season and timed their run extremely well to sneak over the top of a strong Hawkesbury team by 1 point to claim the Premiership. Well done to skipper Ash Cowan, who claims yet another Premiership for the Club and was well supported by Michael Robinson who did a fine job as the stand in skipper when Ash was injured during the middle of the season. Not dissimilar to the 3rd Grade, the 4's had a really even contribution from all 11 players regularly, but in particular were spear-headed by Rex Greaves (30 @ 15), Jazz Rinka and Michael Robinson who collectively took 71 wickets @ 16.

It must be said that while these premierships were very well deserved, it certainly was not the ideal way to win them. There is nothing better than hitting the winning run or claiming the last wicket on Grand Final weekend and the elation and celebrations that follow. The cancellation of the finals series dealt the 1st Grade a particularly cruel hand, meaning we claimed a 3rd consecutive runner up title in the Belvidere Cup, despite only losing 1 match for the entire season and having the confidence from already defeating our closest rival in the Grand Final of the Limited-Overs Cup.

We should be extremely proud of the season the 1st Grade put together - to go an entire season losing only 1 match across both 2-day and 50 over cricket is an unbelievable effort and there were a number of outstanding performances and memorable moments throughout the season. Hayden Kerr took his game to another level, and was awarded the O'Reilly Medal for the competition's best player in a 4 way tie. Liam Robertson (936 @ 46) and Dugald Holloway (46 @ 18) were rewarded for great seasons with selection in the First Grade Team of the Year. Dugald's development has been terrific to watch and, like Hayden Kerr, his performances come as no surprise after a number of years of hard work in our Elite Athlete Program. Tim Cummins also enjoyed an outstanding year with bat and gloves, while Ryan McElduff continued his development as a player and a leader with a number of vital contributions with bat and ball and excellent leadership across both PG's and

Uni Nationals. Charlie Cassell and Ben Joy both also enjoyed strong seasons with the ball (and with the bat in BJ's case!), with Charlie dominant across 1st Grade, PG's and at Uni Nationals with 45 wickets @ 17 across all formats.

It would also be remiss of me to not highlight these three particular memorable moments:

The incredible chase of 462, 9 wickets down at Manly, with it all coming down to Ben Joy hitting a six off an Australian Test bowler to secure an incredible win.

Ryan McElduff (67no) showing experience beyond his years to pair up with Ben Joy to take us from 9/153 to equal with Penrith's 199 in the Limited Overs Semi Final "winning" tie (as the higher ranked team a tie was enough to progress into the GF).

And finally, the Liam Robertson - Dave Miller partnership of 119 which demonstrated incredible resilience to rescue us from 5/49, before we produced our most clinical bowling and fielding performance of the season to claim the cup against Randwick Petersham in the Limited Overs Grand Final.

Some of the other excellent performances throughout the season included Lewis McMahon (35 @ 15) and Kieran Tate (33 @ 17) leading the 2's bowling attack with distinction, Joshua Joseph's batting across three grades (513 @ 51), Shehan Canagasingham's skill again on show in 4's and 5's (25 @ 10), as well as the fine all round performances of Cullen Hathurusinghe, Max Hope, Matt Moran, Ben Mitchell, Dave Miller, Oli Zannino, William Masojada and Ryan Danne across a variety of grades. Well done also to our representative players, Jackson Gwynne (u19 ACT/NSW Country), Joe Kershaw (ACT/NSW Country 2nd XI), Nick Larkin (Sheffield Shield winner with NSW and runner up BBL with Melbourne Stars) and Hayden Kerr (NSW and BBL winner Sydney Sixers).

Other highlights include top 3 finishes in both Club Championship and Spirit of Cricket, winning the University Nationals Grand Final at Karen Rolton Oval in Adelaide (despite the challenge of it clashing with week 2 of exams) to secure Sydney University the overall title for 2019, and the introduction of both an u14 academy and an indigenous academy for the first time at Sydney University Cricket Club.

Thank you to our captains, Liam Robertson, Max Hope, Henry Clark, Ash Cowan, Andrew Wilkinson and Greg Cade who all did a fantastic job selecting, organising and leading their teams throughout the season. Pleasingly, Liam and Henry were awarded the competition's most outstanding captains for 1st

and 3rd Grade respectively, while Max and Andrew were also on the podium for 2nd and 5th Grade – this speaks volumes of the calibre of leaders we are lucky to have at our club in these challenging roles. Thank you also to our selection Chair, Phil Logan, for his wise counsel and his ability to navigate many complex decisions with clarity, consistency, and fairness.

Well done and thank you to our fantastic off-field team led by Colin Robertson, who has been a great addition to the club in the role of General Manager increasing our professionalism and communication across the board.

John Kilford continues to be one of the most important people at the club, performing a variety of vital roles, including practice captain, 1st Grade scorer and photographer, outstandingly well in a volunteer capacity.

Thank you also to Tom Fullerton, who did an excellent job as Club Captain, and together with Max Hope played a big role producing our website and social media content, our ground staff led by Daryl Davidson, and Anand Karuppiah for assisting our Green Shield squad as team manager.

Thank you and well done to all our coaches – Tim Ley, Ed Arnott, Chris Blake, Dave Alleyne, Grant Lambert, Henry Clark and Ryan Danne. You have all added significant value and should be very proud of the important role you've each played in the club's success.

Finally, thank you to SUSF and the SUCC Board who have both been excellent to work with -your ongoing support is much appreciated.

The Sydney University Cricket Club is a great club because it is full of great people. And it is this that makes it such a wonderful club to be a part of. I look forward to the 2020–21 season with great optimism.

Cameron Borgas
DIRECTOR OF CRICKET

ANNUAL REPORT 2019-20 // Sydney University Cricket Club // ANNUAL REPORT 2019-20

## Foundation Report

#### I OPEN THIS LATEST FOUNDATION REPORT BY ANNOUNCING A VERY IMPORTANT **CHANGE TO THE WAY WE ADMINISTER** THE FOUNDATION.

Donations to the Foundation have historically been held in perpetuity, meaning the current capital of around \$1 million will never be spent and only earnings will be available to the Club. Those earnings are typically applied to the Club's annual coaching and administrative costs and other projects, such as overseas tours.

The change I refer to, which was adopted by the Board of the Club late in 2019, is that while you are very welcome to specify that your donation is to be held in perpetuity, if you do not it will be applied in the short term to the most appropriate project of the Club.

For example, the Club's current focus is on infrastructure projects, with a view to ensuring we can provide the playing and training facilities we need to secure the Club's future. We face a tremendous challenge in securing grounds, for which the cost has risen substantially. Access to grounds is now the major issue for cricket in general in Sydney and our Club has been impacted more than most.

I ask all our supporters to give generously to the Club's current infrastructure appeal and, in so doing, leave a lasting legacy for the Club. In previous reports, I have highlighted the donation made by Mr Barry Lambert towards the Martin Lambert Indoor Nets. The nets form a part of the high performance sporting facility at the Sydney Uni Football Ground (previously No. 2 Oval) which includes this 3-lane indoor net cricket facility: the Club's administration offices; a Boardroom; a two-floor high performance gymnasium; and a 300-person function room. The immediate focus is to replace the No. 1 Oval Scoreboard with a state of the art digital scoreboard, but there are also pressing needs to upgrade St Paul's Oval and secure our 3rd playing venue.

Scholarships go to the core of what we offer our players. With future University funding not guaranteed, we need to work hard to preserve our scholarship offerings by funding them ourselves. In previous reports, I have mentioned the Mick O'Sullivan Scholarship, which was announced at the Blue & Gold Luncheon in November 2016. Approaching the four year mark, we are at a funding level of only around 60%. In other words, we still need in excess of \$10,000 in further donations

for the scholarship to be fully funded. It is beyond dispute that a key point setting us aside from other Premier Cricket clubs is our ability to support talented young men to maximise their potential both on and off the field through cricket scholarships. We desperately need to complete the funding of this scholarship in memory of Mick, an icon of our Club, to sit alongside the recently funded Dick Mesley Scholarship.

Finally, it has been my privilege in recent moths to work closely with two of my former teammates, John Grimble and Tim Croft, in setting up a talent and identification program for local indigenous youth. While our initial sessions in the Martin Lambert Indoor Nets in February and March were not blessed with favourable weather conditions, we have planted the seeds of a program for which I see the sky as the only limit. As a supporter of the Club, you will see updates on the program when cricket resumes after COVID-19 and I ask you to please consider contributing to this very worthy cause.

To contribute to the Foundation, please visit http://www. sydneyuniversitycricket.com.au/the-foundation. By arrangement, we can also accept bequests, so please think about this when reviewing your will or estate plan.

I conclude by thanking all our supporters who have contributed to the Foundation in the last 12 months and the Board and staff of the Club for their support and guidance. Under mandatory University rotation policy, I stood down as Chairman in March but am confident we will see the Foundation progress strongly under the new leadership of David Miller.

Phil Logan **CHAIRMAN** 

### **Financial Statements**

#### Income & expenditure statement for the USSF - Cricket division

For the period ended 31 December 2019

|   | 2019      | •          | 201       | 8          |
|---|-----------|------------|-----------|------------|
|   | \$        | \$         | \$        | \$         |
|   |           |            |           |            |
| Income:   |           |            |           |            |
| Donations   | 3,118.00  |            | 100.00    |            |
| Investment Income   | 37,418.27 | 40,536.27  | 36,189.00 | 36,289.00  |
| Expenditure:  |           |            |           |            |
| Grant to SUCC   | 37,149.19 | 37,149.19  | 35,875.00 | 35,875.00  |
| Surplus/(deficit)   |           | 3,387.08   |           | 414.00     |
| Total Market Y/E Value of Fund                                    |           | 973,239.73 |           | 909,515.00 |
| (Carried Fwd amounts not included previously in year end figures) |           | 14,434.82  |           | 11,047.74  |

### **SUCC Foundation** Members

#### **Patrons**

- AJ Bartley SC
- J Clarke (in memory of DS Clarke AO +)
- BW Collins QC
- JH Everett AM
- EB Le Couteur
- GH Pike
- RJ Woodfield +

#### **Trustees**

- RO Albert AO
- Prof. MT Bonnell
- Dr MJ Counsel
- AB Crompton OAM
- RJ Lee
- The L'Estrange Family
- RJ Lamble AO

#### **Life Members**

- H Anderson
- Sir Ronald Brierley
- P Burgess
- Dr AL Cash
- GCooper
- RL Cowan
- DA De Carvalho AM (in memoriam)
- ER (Tom) Dodd
- BS Elliott
- JGW Erby AM
- M Farrow
- IW Foulsham
- Dr DG Fox +
- SS Gujral
- MJHawker
- Justice JD Heydon AC
- Dr C Latimer

- JW Laurie (in memory of JR Hoyle & NL Corkhill)
- JG L'Estrange
- **GBT Lovell**
- PHT Lovell
- H McKay
- RC Mesley +
- FFC Munro
- T Murphy
- J Murray
- M O'Dea AM

Dr T Nevell +

- Dr DD Ridley
- JF Rodgers
- RAC Rogers +

PH Scanlan AM

- MF Sewell
- Dr GS Smith +
- A Sullivan QC
- JP Sullivan +
- Sydney Uni Veterans CC
- **RJ Thomas**
- **USA Foundation**
- Judge WDT Ward +
- EG Wiles
- Sir Bruce Williams KBE +

#### **Members**

- WM Allworth
- Judge D Armati
- P Armitage
- KW Asprey QC +
- K Bangs +
- J Banks
- Judge RTH Barbour QC+
- Dr PJ Beale
- JusticeA Bell SC
- A Betts
- S & EBland
- D Bryant

ANNUAL REPORT 2019-20 // Sydney University Cricket Club

- - ME Caisley
  - M Chambers
  - JAChapman AM +

W Caisley

- DC Cheever
- PJ Cockcroft
- **GB** Connor
- MC Corlette
- **RB** Corlette
- EJM Cowan
  - **DAJ Cozens**
  - DR Cristofani + CA Cristofani
- R Crittenden
- P Cross
- MG Dawson
- FH De Carvalho + R De Carvalho
- DAT Dickins +
- A Dietsch
- **B** Druery
- D Dwyer
- AG Edgar +
- P Edwards
- CA Elder
- Dr DG Emery
- NA Emery +
- WI Enright
- AJ Falk
- IE Fisher
- R Giles
- PN Glenton
- G Goodsir
- N Gordon
- RAI Grant AM
- Dr D Grattan-Smith
- Peter Gray SC
- **PG Gray** PJ Gray

- Prof. AD Buckingham PH Greenwood
  - JA Grimble
  - P Grimble
  - Dr M Guiness
    - Hon. Justice RV Gyles Dr S Harbison

MA Groves

- MM Helsham AO QC +
- GF Henville
- **G** Humby
- P Jackson
- PV James
- Dr T Jenkins
- P Jenkyn
- **RG Johnston**
- B Joy SE Judd
- G Keighran
- T Kierath
- PW Knight J Kuner
- MGL'Estrange AO
- P Langdon
- R Lange
- **RS Laurie**
- MLe Lievre
- **HM Learoyd**
- A Little PW Logan
- Dr DHLoxton
- **JHLoxton**
- AM McCredie
- RM McCredie
- I McCristal + GC McEachran
- S McElduff
- Dr JW McGarity
- D McInnes
- SH McKell + Dr P McLaughlin

- Dr D Meintjes +
- Dr TA Mitchell
- DCV Morgan
- Dr DV Moss R Mulready
- Judge TFM Naughton +
- GC Needham +
- **BS Nicholson**
- J Niesche RY Norton +
- MW O'Sullivan +
- PW Pathirana
- MB Pawley OAM • K Pitty
- FW Pratt GE Reed
- Dr RJRichards
- DC Robinson PJ Rodgers
- Dr C Rogers
- **DSanders**
- GJ Scahill

DD Scanlan

- Dr D Scott-Orr
- PL Sharp
- AD Shaw
- PD Short
- P Somerville
- P Southwell A Spencer
- Dr F Stening
- Sir George Stening +

Justice ARN Talbot

- G Swords
- WR Thompson

Dr CJ Tomko

P Towzell

- Dr MA Tonkin
- TA Tonkin
- BH Travers AM OBE +

- Dr FB Wagner
- R Webber
- R White SC
- CJ Whittaker
- AGC Wiles
- ME Wilson +
- IG Wilson
- PC Wynn Dr EJ Yarad

#### Undergraduate Members

- AJ Abadee
- R Amos
- JA Angus
- JR Blackman
- M Bland
- JD Brockhoff OAM +

JM Boulden

- D Butchart
- G Calloway
- N Carter
- J Conomos T Cowan

- DB Walker +
- Prof.S White AM
- **REWWiles**
- R Wilkinson
- PR Wood

### Subscribers &

- J Allingham
- D Baffsky
- PML Blazey +
- J Brewster
- B Brock
- M Bullivant
- G Butler
- G Carroll

IC Carroll

- M Charrett
- DA Dawson

- MG Davison
- J Dettman
- MR Dickens Sir Talbot Duckmanton
- CBE+
- J Dunlop Dr R Dunlop +
- A Eastcott
- A Flbourne
- J Ellis **GGW Erby**
- M Evans G Fitzsimons
- T Forde
- AG Frost P Garrett SJ Gray
- L Hartman J Hennessy
- L Hennessy B Hickey
- Dr S Hicks WA Higgs
- R Hooke
- H Hughes MM Ivanchenko
- MJ Ives M Kelly
- R Kelly MR Kent
- J Kirrane
- JR Kitto W Knight
- MJ Le Couteur J Leekan P Leroy
- Lifestyle Solutions R Lucas

S Malouf

CT Morrow

 Sir Eric McClintock QBE+

Sydney University Cricket Club // ANNUAL REPORT 2019-20

- P Mulvaney

J Motum

- P Murray
- JA Newman
- JK O'Sullivan
- A Packham
- S Pardy
- A Pearson Dr A Pfeifer
- Colonel PH Pike + RM Radford AM +
- NGH Raffan A Ridley
- G Russell MJ Sainsbury
- S Sayers GJ Seib
- G Sheruun

G Sherwin

- D Simpson +
- B Smith

A Smith

- P Stanbridge NC Stokes
- **RH Storey**

Sydney University

G Smoker

- Hockey Club
- R Theobald + J Tomko
- JS Topper R Tullock

Dr ND Vitharana

- Dr BK Walder + R Walsh
- T Watkins JW Weight JGB Westphalen +
- J Wheeler B Wood
- F Yeates +

S Wood

15

# Club Captain's Report

**ALTHOUGH THE 2019/20 SEASON CAME** TO AN ABRUPT AND UNPRECEDENTED **EARLY CONCLUSION. SYDNEY UNIVERSITY** CRICKET CLUB ONCE AGAIN HAS MUCH TO CELEBRATE AFTER YET ANOTHER SUCCESSFUL SEASON. A 1ST GRADE LIMITED-OVERS. A 3RD GRADE AND A 4TH **GRADE PREMIERSHIP HEADLINE OUR ON-**FIELD TRIUMPHS, AS WELL AS WINNING THE UNI NATIONALS IN ADELAIDE. OFF THE FIELD WE WELCOMED OUR NEW GENERAL MANAGER COLIN ROBERTSON, EAGERLY **ORGANISED THE MUCH-ANTICIPATED** RETURN OF THE UK TOUR AND RAN OUR MOST ATTENDED SUNDRIES TRIVIA NIGHT ON RECORD. WITHOUT THE HARD WORK OF OUR **COACHES, THE GENEROUS EFFORTS OF OUR VOLUNTEERS AND A SHARED LOVE FOR THE GAME AMONGST OUR PLAYING GROUP. THIS** SUCCESS AND THESE EXPERIENCES WOULD **NOT BE POSSIBLE.** 

Firstly, a big thank you must be extended to each of our captains. Their dedication and hard work sets the tone, not only for on-field success, but also for the fantastic SUCC culture of mateship and enjoyment that we are lucky to be a part of.

Liam Robertson once again led 1st Grade to a successful year and demonstrated his ongoing commitment to improving the Club. With the bat, Liam had a prolific season, the highlight arguably being his match-defining 66 in the Limited-Overs Final which, alongside Dave Miller, lifted the Students out of early trouble to claim the title. 1st Grade were also poised to challenge for the Belvidere Cup, finishing 2nd on the ladder. Liam's commitment to the Club extended off-field, not only through the duties of 1st Grade captain, but also as a dedicated member of the Board. In particular, he took the SUCC Golf Day to new heights this year, and despite its current postponement, laid the foundation for bigger and better golf days in the years to come.

Max Hope took the helm of 2nd Grade in 2019/20 and led a young side with energy and enthusiasm. Hopey has long been an invaluable volunteer for the Club and this year proved no

different. A founding member of the SUCC Army, frequent provider of SUCC Instagram content as well as go to Club interviewer/commentator/presenter, Max was never far from the off-field action. He again served as the coveted Quizmaster, wrote numerous articles for the Club website and perhaps most importantly could be routinely found in the Toxteth beer garden on a Saturday evening ready to lead whatever festivities might ensue. Max is truly a pillar of the Club and we thank him for another outstanding season of service.

Henry Clark skippered 3rd Grade to a dominant season, earning 75 points and losing only 1 match on route to a Minor Premiership and the Mitchell Cup. The lack of finals cricket should take nothing away from the 3s side, who finished the year with an incredible quotient of 2.16 and thoroughly deserved to be Premiers. Clarky also headed the UK Tour Committee and devoted many hours to its organisation, as well as assisting with the Trivia Night and coaching the Green Shield team alongside Ryan Danne.

Ash Cowan secured his third premiership as captain, leading 4th Grade to win the Reid Cup by a single point. Ash has provided many years of service to the Club and this year was no exception. The Father of the Uni Army as well as the master of tongs at any and all Club events, Smash is the heartbeat of the SUCC faithful. We cannot thank him enough for his continuing devotion and infectious enthusiasm for all things SUCC.

Andrew Wilkinson led 5th Grade with distinction and served as a valuable mentor and friend to many members of the playing group. A truly selfless member of our Club, Wilko routinely puts SUCC before himself, playing extra games to assist Metro Cup and being the first to offer his assistance whenever there is work to be done.

Greg Cade skippered Metro Cup and played an essential role in mentoring many of our younger players. Metro's is often the development ground for our Green Shield talent, and it is fantastic to have the experience of Greg to guide them in their first games at the Club.

Special thanks must also go to our coaches. Cameron Borgas once again provided his expertise to lift the Club to new heights, improving our players in both the technical and mental aspects of the game. This year we welcomed Tim Ley into the coaching fold with immediate effect. Much loved by the playing group, Plugger led the preseason inter-varsity tour to Brisbane and was always amongst the action at training,

passing on his invaluable knowledge as a legend of our Club. David Alleyne, Chris Blake, Ed Arnott and Grant Lambert provided further specialist assistance and we thank them for their contributions.

We are also very fortunate to enjoy the services of John Kilford, Russel Cowell and Jon Cant as scorers throughout the season. John in particular goes above and beyond, attending every training to run our sessions and taking a keen interest in every player at the Club. John, your contributions certainly do not go unnoticed and on behalf of the playing group I'd like to thank you very much.

This year marked the first of Colin Robertson's reign as our General Manager. Colin threw himself into the role brilliantly and was a pleasure to work closely with throughout the year. Proactivity and enthusiasm were the hallmarks of his work during the season and we look forward too many more years under Colin's administration.

A big thank you must also be extended to Adam Theobald and the entire board for their hard work and passion for the Club. Much of this work is done behind closed doors and board members often don't receive the praise they deserve, as without them, the Club simply would not function.

The Club was again supported by a number of generous sponsors. We are very lucky to enjoy the fantastic facilities on No. 2 Oval and the Martin Lambert indoor nets as part of Sydney Uni Sport and Fitness. To all of our other sponsors; FDC Construction, Firetrail Investments, Surjits Indian Restaurant, Henry William Lawyers, ISC Sport, The SportsClinic and The Toxteth, thank you for your ongoing support.

A highlight of the year and one of our most exciting projects was the organisation of the upcoming UK Tour. Thank you to the Tour Committee, led by Henry Clark, for all their hard work. Fundraising efforts led to our biggest and most profitable Trivia Night and a fantastic match between the Old Tourists and Future Tourists under lights on No. 1. Jack Hill in particular deserves recognition for assembling an outstanding fixtures list. Whilst postponed, we eagerly anticipate the Tour going ahead next year.

SUCC has experienced immense success over the last two decades. 28 premierships across the grades from 45 grand finals shows that the on-field formula is unparalleled. But in my mind what has sustained that success is undoubtedly the off-field culture of SUCC that keeps our players coming back each

year, hungry for more. AJ Grant once said to a young 4th Grade dressing room that the game of cricket is too fickle to enjoy if vou're only invested in individual success. Rather, you have to enjoy the success of your teammates as much as your own and the success of your Club even more to truly get the most out of your cricket. This is what SUCC does so well, establishing a culture of inclusion that allows our players to identify as part of a treasured community of mates. There are no better examples of this than the heroic welcome that successful players receive each Saturday at the Toxteth or the number of players that turn up to support their mates as part of the SUCC Army. Too many players, both past and present, have built this culture for them all to be named here, but to each and every one of them, thank you. It has been a pleasure to serve the Club this year and a privilege to give a little back after all the Club has offered me in only a few short seasons. I eagerly await a return to normality following the Covid pandemic and the opportunity to properly celebrate our 2019/20 success.

Tom Fullerton
CLUB CAPTAIN

ANNUAL REPORT 2019-20 // Sydney University Cricket Club // ANNUAL REPORT 2019-20

# Club Championship - 2019/20 Ladder



| CLUB CH | AMPIONSHIP                       |        |
|---------|----------------------------------|--------|
| RANK    | CLUB                             | POINTS |
| 1       | Bankstown Cricket Club           | 1487   |
| 2       | Eastern Suburbs Cricket Club     | 1253   |
| 3       | Sydney University Cricket Club   | 1238   |
| 4       | Sydney Cricket Club              | 1185   |
| 5       | Manly-Warringah Cricket Club     | 1126   |
| 6       | St George Cricket Club           | 1121   |
| 7       | Randwick Petersham Cricket Club  | 1105   |
| 8       | Northern District Cricket Club   | 1077   |
| 9       | Parramatta District Cricket Club | 1041   |
| 10      | UTS North Sydney Cricket Club    | 1040   |
| 11      | Penrith Cricket Club             | 1028   |
| 12      | Gordon Cricket Club              | 914    |
| 13      | Mosman Cricket Club              | 900    |
| 14      | Sutherland District Cricket Club | 807    |
| 15      | Blacktown Mounties Cricket Club  | 789    |
| 16      | Western Suburbs Cricket Club     | 787    |
| 17      | Campbelltown-Camden Cricket Club | 776    |
| 18      | University of NSW Cricket Club   | 772    |
| 19      | Hawkesbury Cricket Club          | 714    |
| 20      | Fairfield-Liverpool Cricket Club | 529    |





## First Grade Report

THE FIRST GATHERING OF THE PRESEASON WAS IN JULY. FOR MANY THIS WAS A CHANCE TO RIGHT THE THREE FINAL LOSSES OF THE PREVIOUS SEASON. WITH LARGELY THE SAME GROUP AVAILABLE AND A RENEWED ENERGY, THERE WAS PLENTY OF OPTIMISM FOR WHAT LAY AHEAD IN SEASON 2019/20. THE ANNUAL PRE-SEASON TOUR TO BRISBANE ONCE AGAIN PROVIDED THE GROUP WITH AN OPPORTUNITY TO KICK THE SEASON OFF WITH AN OLD-FASHIONED BONDING STYLE TRIP AMONGST SOME HIGH QUALITY, COMPETITIVE CRICKET.

Round one rolled around in late September and the Students were buoyed by the inclusion of Cricket NSW regular and SUCC poster boy Nick Larkin. In what would set the tone for the season to come, Hayden Kerr bludgeoned the Sydney attack to all parts of the University No.1 Oval, setting up a first-round bonus point win. As is the mark of any successful campaign, contributions across the season came from 18 different players with each finding a way to step up when the side required it most. This show of depth was the most pleasing aspect of the season and continues to highlight the strength of SUCC throughout the grades.

Another tightly contested season proper saw last season's premiers (Penrith) finish in the bottom half of the table, highlighting the strength of teams across the board. With consistent performances throughout the season, we managed to finish the season 2nd on the ladder. Unfortunately, with the cancellation of the finals series this was not enough to win the coveted Belvidere Trophy which went to Randwick Petersham who were deserved winners after going through the regular season undefeated.

The highlight of the season again saw the Students dominate the limited overs competition. After a tight grand final loss the previous year, the emphasis was on approaching our cricket with a sense of freedom to ensure we went one better. In what would eventually yield Hayden the O'Reilly medal, he was able to continuously set the tone up the front of the innings with both bat and ball. 861 runs @ 53.81 anchored by a remarkable T20 campaign, would see Hayden also debut for both NSW and the Sydney Sixers across the summer. Having arrived at

SUCC as a 17-year-old from Bowral and ultimately making his way through the grades, Hayden has become a true success story in where hard work and an innate belief can get you.

The limited overs final win over Randwick Petersham was our second victory in the competition across three years. We had earned hosting rights after finishing top of the table and then escaping a semi final tie for the ages against Penrith. Ben Joy and Ryan McElduff the heroes putting on a plus side of 50 partnership for the final wicket to tie the game. Having won the toss in the final we posted a below par 194 all out, although this total at one stage seemed too good to be true with the Students in a precarious position at 5/50. Enter the cool calm and collected David Miller who was having a strong season and was a much-welcomed addition back into the first-grade side - he and your scribe began resurrecting the innings with a crucial stand of 119. From the onset of the bowling innings it was clear the Students would not let another grand final slip away. Gloveman and senior statesman Tim Cummins claimed five catches as he combined with Dugald Holloway (4-19) and Charlie Cassel (3-36) to leave Randwick reeling at 7-70. With the last wicket dismissing Randwick for 113, the strong Uni army contingent that had settled into the hill for the days play led the celebrations well into the night.

Statistically across the season there was no shortage of individual players who performed well. I will let the numbers attached in this annual report do the talking but will touch on a few members of the side whose contribution went above and beyond just the numbers. Dugald Holloway, after a breakthrough season the prior year backed it up with another stellar season. 46 wickets @ 18 across the year are what the numbers will say. What they won't show are the tough over's Dugald bowled week in week out and the countless big wickets he picked up across the season. Importantly, no spell was ever too hard, no end too windy or a day too hot - Dugald always wanted the ball in his hands and was ready to roll his sleeves up to get the job done when required. Most notably was his performance with the ball in the Limited Overs final - a genuine redemption story given the events that transpired 12 months earlier. Charlie Cassel after a strong first season in 2nd grade came into his own as a firstgrade cricketer picking up 24 wickets in first grade at an average of 19. Most notedly for Charlie was his uncanny ability to pick up wickets with the new ball getting the Students off to a strong start. He will undoubtedly take a huge amount of confidence into next season, where he will continue to lead the attack with

Tim Cummins again was the ultimate professional and student of the game. Beyond his statistical contribution, Tim's passion for the game continues to set the example for the younger members of the side. His performances across the year cannot be underestimated particularly with the gloves – a role we often take for granted, he continues to set the standards and lead our side in the field.

All things considered, season 2019/20 was an extremely successful campaign for the club. Adding another Limited Overs Trophy to the cabinet and coming 2nd to Randwick in the Belvidere cup was no mean feat. Unfortunately, the season was cut short due to unforeseen circumstances - hopefully with the extended break this year the team will return with plenty of enthusiasm and ready to go in season 2020/21. I would like to thank both Tim Ley and Cam Borgas for their contribution and support to both myself and the team. The standards they drove across the club this year was a huge factor in both 1st Grades success and the success of the club. Equally as important, John Kilford was tireless in his efforts 'on the book'. His contributions to the club go above and beyond his scoring on the weekends and he is truly appreciated across the playing group. There is no way that we could function without people like John. Lastly, I would like to thank the board for their continued support. Onwards and upwards to season 2020/21.

Liam Robertson
CAPTAIN

Sydney University Cricket Club // ANNUAL REPORT 2019-20

# First Grade - 2019/20 Ladder



| THE  | BELVIDERE CUP       |    |    |    |   |   |    |             |                 |                 |                  |        |          |
|------|---------------------|----|----|----|---|---|----|-------------|-----------------|-----------------|------------------|--------|----------|
| RANK | TEAM                | P  | W1 | wo | D | u | LO | RUNS<br>FOR | WICKETS<br>LOST | RUNS<br>AGAINST | WICKETS<br>TAKEN | POINTS | QUOTIENT |
| 1    | Randwick Petersham  | 15 | 9  | 2  | 3 | 1 | 0  | 4039        | 98              | 3393            | 143              | 77     | 1.737    |
| 2    | Sydney University   | 15 | 10 | 0  | 4 | 0 | 1  | 3492        | 107             | 2967            | 122              | 66     | 1.3419   |
| 3    | Bankstown           | 15 | 8  | 1  | 2 | 4 | 0  | 3379        | 114             | 2631            | 139              | 61     | 1.5659   |
| 4    | Sydney              | 15 | 9  | 0  | 2 | 4 | 0  | 3403        | 95              | 3571            | 139              | 57     | 1.3943   |
| 5    | Eastern Suburbs     | 15 | 8  | 0  | 4 | 3 | 0  | 3242        | 102             | 3119            | 117              | 53     | 1.1923   |
| 6    | UTS North Sydney    | 15 | 4  | 2  | 3 | 6 | 0  | 3440        | 105             | 4146            | 150              | 47     | 1.1853   |
| 7    | Northern District   | 15 | 7  | 0  | 2 | 6 | 0  | 3190        | 96              | 3565            | 103              | 44     | 0.9601   |
| 8    | Campbelltown-Camden | 15 | 7  | 0  | 2 | 5 | 1  | 3019        | 128             | 3009            | 110              | 44     | 0.8622   |
| 9    | St George           | 15 | 6  | 0  | 4 | 5 | 0  | 3289        | 130             | 2616            | 105              | 41     | 1.0155   |
| 10   | Western Suburbs     | 15 | 6  | 0  | 3 | 6 | 0  | 3502        | 100             | 3784            | 139              | 39     | 1.2864   |
| 11   | Manly-Warringah     | 15 | 4  | 1  | 3 | 7 | 0  | 3206        | 112             | 3594            | 132              | 37     | 1.0513   |
| 12   | Penrith             | 15 | 5  | 0  | 5 | 5 | 0  | 3154        | 87              | 3833            | 126              | 36     | 1.1917   |
| 13   | Parramatta          | 15 | 5  | 0  | 3 | 7 | 0  | 3386        | 109             | 3513            | 100              | 34     | 0.8843   |
| 14   | Mosman              | 15 | 5  | 0  | 2 | 8 | 0  | 3543        | 124             | 3681            | 100              | 32     | 0.7762   |
| 15   | Gordon              | 15 | 4  | 0  | 3 | 8 | 0  | 3755        | 133             | 3124            | 99               | 29     | 0.8947   |
| 16   | Sutherland          | 15 | 4  | 0  | 2 | 9 | 0  | 3392        | 107             | 3586            | 101              | 26     | 0.8929   |
| 17   | UNSW                | 15 | 4  | 0  | 2 | 8 | 1  | 3301        | 137             | 3126            | 94               | 26     | 0.7245   |
| 18   | Hawkesbury          | 15 | 3  | 0  | 5 | 5 | 2  | 3473        | 127             | 3748            | 79               | 23     | 0.5764   |
| 19   | Blacktown Mounties  | 15 | 3  | 0  | 3 | 9 | 0  | 3098        | 146             | 2813            | 90               | 22     | 0.6789   |
| 20   | Fairfield-Liverpool | 15 | 2  | 0  | 5 | 7 | 1  | 2949        | 123             | 3433            | 92               | 17     | 0.6425   |

# First Grade - 2019/20 Ladder

| FIRS | T GRADE LIMITED-OVERS ( | CUP    |     |       |      |                |                |                 |                 |        |                  |
|------|-------------------------|--------|-----|-------|------|----------------|----------------|-----------------|-----------------|--------|------------------|
| RANK | TEAM                    | Played | Won | Drawn | Lost | Runs<br>Scored | Overs<br>Faced | Runs<br>Against | Overs<br>Bowled | Points | Net Run-<br>Rate |
| 1    | Sydney University       | 5      | 4   | 1     | o    | 1088           | 195.3          | 802             | 200             | 27     | 1.5552           |
| 2    | Sydney                  | 5      | 4   | 0     | 1    | 1216           | 221.4          | 1205            | 235             | 25     | 0.3581           |
| 3    | Randwick Petersham      | 5      | 4   | 0     | 1    | 1275           | 216.1          | 1239            | 223.5           | 24     | 0.3629           |
| 4    | Penrith                 | 5      | 3   | 1     | 1    | 932            | 177.1          | 861             | 200             | 20     | 0.9556           |
| 5    | Eastern Suburbs         | 5      | 3   | 1     | 1    | 802            | 166            | 802             | 195.2           | 20     | 0.7255           |
| 6    | Gordon                  | 5      | 3   | 0     | 2    | 1119           | 197.4          | 994             | 234             | 20     | 1.4132           |
| 7    | Manly-Warringah         | 5      | 3   | 0     | 2    | 1081           | 226.1          | 1072            | 216.1           | 18     | -0.1795          |
| 8    | Parramatta              | 5      | 2   | 1     | 2    | 782            | 155.5          | 816             | 196.1           | 14     | 0.8585           |
| 9    | Bankstown               | 5      | 2   | 1     | 2    | 881            | 200            | 787             | 197             | 14     | 0.4101           |
| 10   | St George               | 5      | 2   | 1     | 2    | 898            | 199.2          | 823             | 199.5           | 14     | 0.3866           |
| 11   | Blacktown Mounties      | 5      | 2   | 1     | 2    | 867            | 169.5          | 761             | 131.2           | 14     | -0.6894          |
| 12   | Northern District       | 5      | 2   | 1     | 2    | 989            | 188.2          | 951             | 175.4           | 13     | -0.1623          |
| 13   | Hawkesbury              | 5      | 2   | 1     | 2    | 949            | 191.5          | 948             | 164.2           | 13     | -0.8218          |
| 14   | UNSW                    | 5      | 2   | 0     | 3    | 1031           | 224.2          | 1006            | 207.4           | 12     | -0.2485          |
| 15   | Western Suburbs         | 5      | 2   | 0     | 3    | 1114           | 232.4          | 1229            | 232             | 12     | -0.5094          |
| 16   | Sutherland              | 5      | 1   | 1     | 3    | 855            | 196.1          | 1018            | 195.2           | 7      | -0.8531          |
| 17   | Campbelltown-Camden     | 5      | 1   | 1     | 3    | 805            | 199.2          | 945             | 182.3           | 7      | -1.1396          |
| 18   | Fairfield-Liverpool     | 5      | 1   | 1     | 3    | 855            | 199.5          | 1002            | 182.2           | 7      | -1.2169          |
| 19   | UTS North Sydney        | 5      | 1   | 0     | 4    | 1143           | 226            | 1199            | 218.5           | 6      | -0.4215          |
| 20   | Mosman                  | 5      | 0   | 0     | 5    | 912            | 193.2          | 1134            | 189.5           | 0      | -1.2564          |

# Kingsgrove Sports Twenty20 Cup - 2019/20 Ladder

| SYDN | SYDNEY THUNDER CONFERENCE |        |     |     |      |      |         |                 |                 |                  |        |                     |  |  |
|------|---------------------------|--------|-----|-----|------|------|---------|-----------------|-----------------|------------------|--------|---------------------|--|--|
| RANK | TEAM                      | PLAYED | WON | BYE | DRAW | LOST | RUNSFOR | OVERS-<br>FACED | RUNS<br>AGAINST | OVERS-<br>BOWLED | POINTS | NET<br>RUN-<br>RATE |  |  |
| 1    | Bankstown                 | 6      | 6   | 1   | 0    | 0    | 920     | 112.2           | 878             | 120              | 18     | 0.8732              |  |  |
| 2    | Penrith                   | 6      | 4   | 1   | 0    | 2    | 991     | 120             | 872             | 120              | 12     | 0.9917              |  |  |
| 3    | Hawkesbury                | 6      | 4   | 1   | 0    | 2    | 918     | 107.4           | 962             | 120              | 12     | 0.5096              |  |  |
| 4    | Northern District         | 6      | 4   | 1   | 0    | 2    | 755     | 109.5           | 804             | 119.4            | 12     | 0.1554              |  |  |
| 5    | Parramatta                | 6      | 4   | 1   | 0    | 2    | 934     | 120             | 892             | 109.5            | 12     | -0.3381             |  |  |
| 6    | Sydney University         | 6      | 3   | 1   | 0    | 3    | 1034    | 120             | 982             | 115.5            | 9      | 0.139               |  |  |
| 7    | Campbelltown-Camden       | 6      | 2   | 1   | 0    | 4    | 735     | 117             | 722             | 117.2            | 6      | 0.1286              |  |  |
| 8    | Blacktown Mounties        | 6      | 2   | 1   | 0    | 4    | 803     | 117             | 794             | 114              | 6      | -0.1017             |  |  |
| 9    | Western Suburbs           | 6      | 1   | 1   | 0    | 5    | 773     | 117             | 816             | 115.5            | 3      | -0.4378             |  |  |
| 10   | Fairfield-Liverpool       | 6      | 0   | 1   | 0    | 6    | 764     | 120             | 905             | 108.2            | 0      | -1.9872             |  |  |

#### **Acknowledgement**

To Ian Bird photography for First Grade limited overs photos http://www.ianbirdphotography.com











Limited Overs Cup Champions victory song in the sheds

Captains and Officials Limited Overs Final













Dave Miller pulls one away

Tim Cummins and Liam Robertson

Damien Mortimer on the front foot

Will Masojada pouches a high ball

Hayden Kerr and Charlie Dummer celebrations

Charlie Cassell Lets one fly - Limited Overs Final



26 ANNUAL REPORT 2019-20 // Sydney University Cricket Club // ANNUAL REPORT 2019-20 27

## Second Grade Report

# IT WAS A FRUSTRATING SEASON FOR THE SYDNEY UNIVERSITY SCOOBY DOOS SIDE IN 2019/20, MISSING THE FINALS FOR JUST THE SECOND TIME IN THE LAST 10 SEASONS... AHH WELL DIDN'T MATTER MUCH ANYWAY AS NO-ONE PLAYED FINALS CRICKET...

An awfully slow start to the premiership defence was ultimately too much for the Students to overhaul at the back end of the season, eventually finishing the season in a sour tasting 14th.

A common trend consisting of an hour-long period in the game whilst we were batting where the wheels didn't just fall off, they exploded, was the catalyst of our downfalls. This then unsurprisingly resulted in us making a very sub-par score on generally speaking batting friendly tracks and giving the bowlers with not much to defend.

Despite 2nd graders Hobson and Larkin moving on to greener wickets and pastures, as well as Cassell and Joy beginning the season in deserved 1st Grade spots, the side was in good shape with the arrival of Dum'n Dummer from Campbelltown-Camden and FunderMervaa from our University brothers in Melbourne. Add in stalwarts Miller, George, Danne and Tate still present and expectations were as high for the 2019/20 season as they should have been – premiership retention.

These premiership retention dreams took an instant and quite brutal hit in round one...and two...and three...and four (to be fair it was only a draw)...and five (back on the loss train)...and six.

It was a rather dismal start to the season for the Students and morale was low as we entered December without single win to our name. We sat 19th on the ladder (probably 20th but what's the difference) but knew it would only take getting the monkey off the back with one win to get the ball rolling and mount a charge for the top six.

Thankfully an outright win in Round 7 over UNSW in the battle of the nerds got the boys back into the mix, the match sponsored by Cirque Du Soleil in one of the biggest circuses I have ever seen.

However an unforgivable loss to ND's that saw us lose 6/23 needing just 27 runs to win at Lunch on Day 2 in the very next round slashed all wind that had managed to gather in the sails, and the twos boys went off home to enjoy a few Christmas puddings' and a few more on top of that (or maybe that was just me) with the bookies almost putting a line through the blue and gold's for the season...almost.

A rejuvenated unit returned following the Christmas break and we set upon regaining whatever pride could be attained for honour's sake. This included some absolute dismantling of both Sutherland and Blacktown, and with Campbelltown firmly in the Students sights, a few teams inside the six were looking over the shoulders upon rumblings of the big, big sound out of Camperdown.

However after staving off smoke and heat already throughout the season it was a near apocalyptic flood at University Oval that got in the road of a certain six points against the Ghosts, P.Epsi seen lurking in the shadows with a sly grin on his face knowing his dirty work here was done.

A winless last three games for the Students, including another wash out against Easts in Round 15, meant that the Uni boys were to finish well back on the grid, sadly a deserved spot on the ladder considering the inconsistent and infuriating season it was.

As is the case with every season – injuries and form slumps show why premierships are so hard to win. There's no doubt we had our fair share of bad luck throughout the year but the simple fact was that we did not play enough competitive cricket for long enough periods of time to be a threatening force in the competition. A stern focus on playing tough cricket for 96 overs in the day will be the way the Scooby Doos get back in the top six mix next season.

#### **Player Highlights:**

#### Ryan Danne

A fantastic hundred against the Ghosts at University Oval in blistering a heat a real highlight for the young man's season\*. Still a rubbish Nash player. \*Consisted of 14 games for unspoken reasons...

#### Tom Fullerton

Joined the side in Round 9 from 3rd grade and immediately looked at home. Glorious to watch, as pleasant a stroke maker at the club. Fantastic clubman.

#### Alex Shaw

As good a team man there can be. Infuriatingly good Nash player. A fighting 50 in the second dig at Coogee early in the season saving the boys from outright a fine example of the Grape's determination.

#### Kieran Tate

Bowled his heart out all year – often in tough conditions with not much on the board to work with. Already a staple in the side, Tatey improved out of site and earned a deserved First Grade Cap. Although he BBQ'd half the team throughout the year he also won us a very tight fixture v the Cats with the stick.

#### Lewis McMahon

First proper crack in the 2s for a few years and finished as the competition's leading wicket taker. Often seen dragging the other 10 battlers along with him into the contest. Incredibly skilful bowler, seen best by a Michelle 5-fa at Glenn McGrath Oval. Breakthrough year for the Stick.

#### **Brodie Frost**

Rocks in his head at the best of times, air at the worst. A good man to have up your sleeve with bat or ball in hand, Brockley bowled some seriously imposing spells and won us a few games with bat in hand too.

#### Will Masojada

I'm certain we would have won a few more fixtures if this idiot were in the side more often. Sadly won't be seeing much of him in the future as he cements his spot in 1s. Breathtaking stroke play in some half-centuries throughout the year.

#### Nick Walker/Dave Miller

Two gents I looked to for leadership and advice on more than one occasion and was never let down. Sadly and selfishly didn't see as much of them in my side as I would have liked. Both bleed maroon for country, so forever immortals in my eyes.

#### Ben Joy/Varun George/Ben Trevor-Jones

Always a treat to welcome genuine first graders back into the mix and these three all made match-winning contributions when they served their time. BTJ's stolen wicket at Blacktown probably the highlight of the year.

#### Josh Toyer/Henry Clark/Murray Watts

All of these men played a handful of games in the side but performed incredibly well and always on the back of incredible performances in the Thirsty's 3rds. A privilege to be there when JT became the club's leading 2nd Grade wicket taker.

#### Bennett Walsh/Josh Joseph/Charlie Dummer/Oli Zannino

I don't know who recruited these men to the club but what fantastic finds. All glorious to watch perform their crafts and all fantastic men to take the field by your side. Walshy's catch in Round 3 v Manly to get us back in the contest was one of the most surreal things I have ever seen on a cricket field. If you know, you know.

A huge thank you to Colin Robertson in his first season as General Manager, an equally big thank you to my fellow skippers and Cam Borgas as Club Coach for your guidance throughout the season. It's been a fantastic challenge to skipper a team with such high aspirations and an instilled drive to win. I have learnt many things throughout the year from the boys around me and can't wait to get back out there in season 2020/21 (pandemic pending) to give it all another a red-hot crack. Did we win? Sometimes. How'd we do it? Rarely convincingly!

#### Max Hope CAPTAIN

ANNUAL REPORT 2019-20 // Sydney University Cricket Club // ANNUAL REPORT 2019-20
Sydney University Cricket Club // ANNUAL REPORT 2019-20

# Second Grade - 2019/20 Ladder




| THE  | ABERT CUP           |    |    |    |   |    |    |             |                 |                 |                  |        |          |
|------|---------------------|----|----|----|---|----|----|-------------|-----------------|-----------------|------------------|--------|----------|
| RANK | TEAM                | Р  | W1 | wo | D | Li | LO | RUNS<br>FOR | WICKETS<br>LOST | RUNS<br>AGAINST | WICKETS<br>TAKEN | POINTS | QUOTIENT |
| 1    | Bankstown           | 15 | 10 | 0  | 3 | 1  | 1  | 2954        | 107             | 2458            | 133              | 70     | 1.4938   |
| 2    | Eastern Suburbs     | 15 | 9  | 1  | 3 | 2  | 0  | 3228        | 93              | 2939            | 137              | 69     | 1.618    |
| 3    | St George           | 15 | 8  | 1  | 3 | 3  | 0  | 3180        | 98              | 2519            | 114              | 59     | 1.4685   |
| 4    | Western Suburbs     | 15 | 7  | 1  | 3 | 4  | 0  | 2858        | 100             | 3442            | 162              | 55     | 1.3451   |
| 5    | Parramatta          | 15 | 9  | 0  | 1 | 5  | 0  | 3293        | 95              | 3149            | 113              | 55     | 1.2439   |
| 6    | Sydney              | 15 | 6  | 1  | 3 | 4  | 1  | 3126        | 121             | 2964            | 132              | 53     | 1.1505   |
| 7    | Manly-Warringah     | 15 | 5  | 2  | 2 | 6  | 0  | 2831        | 114             | 2827            | 143              | 49     | 1.2562   |
| 8    | UTS North Sydney    | 15 | 6  | 1  | 3 | 4  | 1  | 3475        | 141             | 3409            | 144              | 49     | 1.041    |
| 9    | Northern District   | 15 | 7  | 0  | 4 | 4  | 0  | 2950        | 108             | 3045            | 105              | 46     | 0.9419   |
| 10   | Blacktown Mounties  | 15 | 6  | 0  | 2 | 6  | 1  | 3262        | 144             | 3348            | 120              | 39     | 0.8119   |
| 11   | Gordon              | 15 | 4  | 1  | 3 | 7  | 0  | 2767        | 96              | 3259            | 128              | 38     | 1.132    |
| 12   | Randwick Petersham  | 15 | 6  | 0  | 2 | 7  | 0  | 3160        | 114             | 3067            | 114              | 38     | 1.0303   |
| 13   | Campbelltown-Camden | 15 | 4  | 1  | 4 | 4  | 2  | 2685        | 146             | 2807            | 90               | 38     | 0.5896   |
| 14   | Sydney University   | 15 | 3  | 1  | 3 | 8  | 0  | 3361        | 135             | 2879            | 126              | 33     | 1.0896   |
| 15   | Sutherland          | 15 | 5  | 0  | 3 | 5  | 2  | 3231        | 120             | 3258            | 109              | 33     | 0.9008   |
| 16   | Penrith             | 15 | 5  | 0  | 2 | 8  | 0  | 2912        | 112             | 3108            | 119              | 32     | 0.9955   |
| 17   | Mosman              | 15 | 4  | 0  | 3 | 8  | 0  | 2930        | 127             | 3489            | 121              | 28     | 0.8001   |
| 18   | Fairfield-Liverpool | 15 | 2  | 0  | 5 | 8  | 0  | 2959        | 136             | 2628            | 76               | 17     | 0.6292   |
| 19   | UNSW                | 15 | 2  | 0  | 5 | 6  | 2  | 2902        | 121             | 3244            | 83               | 17     | 0.6136   |
| 20   | Hawkesbury          | 15 | 1  | 0  | 5 | 9  | 0  | 2661        | 118             | 2886            | 77               | 11     | 0.6017   |



2nd Grade Team Season 2019-20







Bowlers Max Hope, Ryan Danne and Ben Joy warm up



Brodie Frost focuses on fielding warm up



Dave Miller in charge of the fielding drills



Focused, Lewis McMahon



Max Hope discusses tactics



# Third Grade Report

# WHAT A TRULY BIZARRE END TO THE SEASON THAT WAS. HOWEVER, AS THEY SAY, IT DOESN'T MATTER HOW YOU GET THEM AS LONG AS YOU DO, THERE ARE NO PICTURES DRAWN IN THE SCORECARD ETC., ETC... SO WE WILL TACK THEM. THIRD GRADE PREMIERS 2020!

While I wasn't aware of it at the time, when Cam asked me to skipper third grade this season I was obviously the preferred fourth choice... Jack Hill declined, Tom Kierath retired and Josh Toyer (according to himself) decided to focus on just being bald, sweaty and angry. Nevertheless, I was honoured to be asked because I love this club and I love the legacy we are building in third grade. Since 2012, we have played in 18 of the 21 rounds of finals cricket, having missed just three grand finals and having won three of the last five premierships. While this premiership will always have an Asterix next to it, there is zero doubt in my mind that we would have been crowned premiers even if we had been able to play finals cricket this year; such had been our domination throughout the year.

Those devoted annual report readers will recall the rambling prose of my predecessor, Ashley Cowan, detailing the current SUCC third grade journey. Ashley wrote that this journey began at the hands of former SUCC stalwart Peter Murray, flourished under himself and I have been honoured to continue its success this season. Ash deserves an enormous amount of credit for just how dominant our third and fourth grade sides have been in recent years, and I hope we continue this in future seasons.

I am not entirely sure who deserves the credit but whoever was charged with the task of overseeing our recruitments in the offseason deserves enormous plaudits. Those people new to SUCC not only played exceptional cricket but bought into everything we offer as a club and we are an even better club for having them as members. It is fair to say competition for spots is always exceptionally fierce at SUCC, but the arrivals of Bennett Walsh, Joshua Joseph, Ben Mitchell, Andrew Hazard, Oli Zannino and not to mention the return of Sam Wood, have taken this to another level. Only because of the strength of our performances were players like Rex Greeves and Michael Robinson forced to play the majority of the season in fours despite dominating week in week out.

There were a number of notable performances, both on and off field but let us focus on the field here, throughout the season.

#### Notable performances with the bat:

#### Bennett Walsh 125\* (chasing 187) v. Sydney (Round 1).

Bennett joined the elite club of scoring 100 on debut for the club (your scribe may or may not also be a member of said club). At the second drinks break, we were about 3/90, Bennett was 70\* and proclaimed, "yeah it's weird I am not really seeing the ball so I think I am just going to start blocking straight ones and then hitting the rest over the fence". The rest, as they say, is history.

#### Tom Fullerton 124\* (including a 215run partnership) and Matt Moran 142 v. Randwick Petersham (Round 2).

The first of the many rare bromances that infiltrated our team this season. The two Paulines (fairly sure that's the correct term) violently bullied Randwick. Matt, as Matt does, plundered anything that wasn't a perfect delivery, while Tom announced himself with elegance and grace. Tom messaged me after this performance asking "could you please ensure the fall of wickets are entered into MyCricket so Matty and my partnership is recorded." Records mean nothing if they aren't verified online. Who said you do it for the love of it?!

#### Charles Litchfield 118 (120) v. Sutherland (Round 9]).

Rarely, when the third ball of the innings gets dispatched over cover for 6, do things turn around for the bowling team. This was no different. Given he has been the leading run scorer in third grade for the past three seasons, it is probably fair that Litchfield made it clear that he had zero respect for the Sutherland bowlers. Litchy dispatched the shark attack at will. While he did his best Ashely Cowan impersonation when he was on 99 (running down the wicket and trying to slog a spinner only to slip, fall and almost get stumped) and then skied one with 3 runs to win, this was an imperious innings.

#### Jack Hill 96\* v. Campbelltown-Camden (Round 12).

There are many reasons I was thankful to be unavailable for this round:

- it was 48 degrees and we were playing at Raby;
- · Jack Hill scored runs:
- · Jack Hill sat nude in the change room during every break; and
- Matt Moran tried to explain the theory of 'Hot Air rising' to the Campbelltown children.

This round also cost us our scorer, with Jon Cant realising that spending his Saturdays watching us battlers in jeans at Raby in scorching temperatures was not worth it.

#### Charles Litchfield 154 v. St George (Round 14).

Charles didn't hit the third ball of the innings for 6 over cover in this innings... instead he did it in the third over. While, obviously scoring 154 runs was impressive, the state that he arrived at the ground made it all the more incredible. I think it's fair to say that Litchy took on Peter Epsi and won.

#### Notable performances with the ball:

#### Henry Clark 5/25 (incl. hat-trick) v. Sydney (Round 1).

Ben Joy has revelled for years yelling "yes the window" implying I have a two-ball window to dismiss batsman because my action is so wrong. Fair to say, the window worked wonders this day, with numbers 9, 10 and 11 unable to hit straight ones.

#### Murray Watts 6/22 v. Randwick Petersham (Round 2).

Muzz is the dream to captain, especially when you win the toss on a ranging green seamer and he proceeds to dismiss the top 6 batsmen of the opposition. To make this even sweeter, each of these dismissals were caught behind off defensive shots. Not for the last time this season, Muzz was a bully this day and my god it was enjoyable to watch from first slip.

#### Ben Mitchell 5/19 of 6 v. Parramatta (Round 5).

As mentioned, your scribe is not one to begrudge mopping up the tail. Benny took the last five wickets in a devastating spell including the catch of the season off his bowling. Notably, Benny was on a hattrick at one stage; having caught the edge twice in a row, he walked up to me and said "so I am thinking of slower ball into the wicket...". Thankfully his cricketing ability trumps his theories.

#### Henry Clark 6/28 off 14 v. UNSW (Round 7).

More blokes missing straight ones. Importantly this game marked the rarest occasion I have experienced on a cricket field. This was the first game after Cricket NSW's new helmet policy came into effect. Somehow the UNSW wicketkeeper was caught unawares. Informing the umpires that he could not possibly keep in a helmet because his doctor had told him if he "tripped fell and hit his head, he would die with a helmet on". Kensotech hey.

#### Josh Toyer 5/57 off 16 v. Northern Districts(Round 8).

Toyer (the angry bald man) has pretty much made a career out of bumping 15-year-old kids and this day was no different. He bumped out five blokes and essentially told them to \*\*\*\* off. Also, Ben Mitchell was stuck in Bathurst because of "fires / cousin's birthday" (tough to determine which was the real reason). Ash Cowan volunteered as our substitute fielder, having finished his circuit only an hour before being picked up. Your scribe was also wrongly and yet repeatably accused of claiming bump balls. For some reason all those who had vision of the catch (including the batsman) were adamant it bounced...

#### Josh Toyer 5/46 v. St George [14].

"I am not bowling at that end, no seamer should, its \*\*\*\*\*\* stupid. I am just not \*\*\*\*\*\* bowling that end. \*\*\*\*\*\* ridiculous..." Toyer's spell from that end saw him take 5/21 off 5 overs to win the game.

#### Notable performances off field

Now I am sure most of these will be censored out of this Report, but these blokes deserve a mention for their honourable attempts to take on the Pepsi challenge: Andrew Hazard, Murray Watts, AJ Grant, Jack Hill, Sam Wood and Nicky Craze. However, as mentioned, Charles Litchfield took the cake. I could not possibly write this Report without, on behalf of Jack Hill, acknowledging the enormous effort our emergency servicemen have done this summer. I think it is fair to say, singing the team song in the basement of Matt Moran's estate will be a lasting memory of this season.

It has been an enormous learning curve for me captaining this season; on and off field. I could not possibly have done it without the advice and support of Jack Hill, Josh Toyer and Nicky Craze. I looked to these three for leadership and advice on many occasions throughout the season and was never let down. Thank you for your support and assistance. Beyond these three, to all the boys who played threes this year, thank you for making my first year as Captain so enjoyable and rewarding.

Phil Logan, Cam Borgas and all my fellow Captains who make up our selection committee. It hasn't always been smooth sailing and, as I said, it has been an enormous learning curve, but I am so thankful for the time and effort you all put into our club. It may not be a perfect system, but I honestly believe our selection process is an enormous part of our success. Specifically, Max and Ash, thank you for talking me through the rattle cage.

Colin Robertson, you were thrown in the deep-end and my goodness you handled it with intellect, care and remarkable poise. You have been an absolute pleasure to deal with and I am very grateful for how approachable and supportive you have been this season. Adam Theobald and our entire board, the overwhelming majority of work you do is unseen and often underappreciated. However, it is abundantly clear we would not function without your dedication and seemingly never-ending efforts.

I look forward to seeing you all again in September to do it all again. Up the Uni boys.

33

Henry Clark
CAPTAIN

ANNUAL REPORT 2019-20 // Sydney University Cricket Club // ANNUAL REPORT 2019-20

## Third Grade -2018/19 Ladder



| THE  | MITCHELL CUP        |    |    |    |   |   |    |             |                 |                 |                  |        |          |
|------|---------------------|----|----|----|---|---|----|-------------|-----------------|-----------------|------------------|--------|----------|
| RANK | TEAM                | P  | W1 | wo | D | ш | LO | RUNS<br>FOR | WICKETS<br>LOST | RUNS<br>AGAINST | WICKETS<br>TAKEN | POINTS | QUOTIENT |
| 1    | Sydney University   | 15 | 10 | 1  | 3 | 1 | 0  | 3039        | 89              | 2163            | 137              | 75     | 2.1627   |
| 2    | Mosman              | 15 | 10 | 0  | 1 | 4 | 0  | 3191        | 128             | 2752            | 122              | 62     | 1.1052   |
| 3    | Bankstown           | 15 | 9  | 0  | 3 | 3 | 0  | 2278        | 96              | 2630            | 135              | 57     | 1.218    |
| 4    | Sydney              | 15 | 7  | 1  | 1 | 6 | 0  | 2487        | 117             | 2635            | 139              | 54     | 1.1213   |
| 5    | Parramatta          | 15 | 8  | 0  | 5 | 2 | 0  | 2790        | 104             | 2743            | 119              | 53     | 1.1638   |
| 6    | Manly-Warringah     | 15 | 6  | 1  | 4 | 4 | 0  | 2828        | 102             | 2559            | 131              | 51     | 1.4193   |
| 7    | Eastern Suburbs     | 15 | 7  | 0  | 4 | 4 | 0  | 2684        | 120             | 1867            | 114              | 47     | 1.3657   |
| 8    | Penrith             | 15 | 7  | 0  | 3 | 5 | 0  | 2344        | 107             | 2473            | 113              | 45     | 1.001    |
| 9    | Northern District   | 15 | 6  | 0  | 3 | 6 | 0  | 2079        | 103             | 2815            | 142              | 41     | 1.0182   |
| 10   | UTS North Sydney    | 15 | 6  | 0  | 2 | 7 | 0  | 3113        | 134             | 2681            | 119              | 39     | 1.0312   |
| 11   | UNSW                | 15 | 6  | 0  | 2 | 7 | 0  | 2443        | 131             | 2442            | 107              | 38     | 0.8171   |
| 12   | St George           | 15 | 5  | 0  | 4 | 6 | 0  | 3217        | 109             | 3212            | 105              | 34     | 0.9648   |
| 13   | Gordon              | 15 | 5  | 0  | 3 | 7 | 0  | 2315        | 103             | 2625            | 106              | 33     | 0.9076   |
| 14   | Campbelltown-Camden | 15 | 4  | 0  | 3 | 6 | 2  | 2363        | 138             | 2214            | 110              | 28     | 0.8507   |
| 15   | Western Suburbs     | 15 | 4  | 0  | 3 | 8 | 0  | 2855        | 125             | 2674            | 121              | 27     | 1.0335   |
| 16   | Sutherland          | 15 | 4  | 0  | 3 | 8 | 0  | 2398        | 116             | 2364            | 106              | 27     | 0.9269   |
| 17   | Randwick Petersham  | 15 | 4  | 0  | 2 | 9 | 0  | 2302        | 135             | 2990            | 111              | 26     | 0.633    |
| 18   | Hawkesbury          | 15 | 3  | 0  | 5 | 7 | 0  | 2442        | 136             | 2922            | 104              | 23     | 0.6391   |
| 19   | Blacktown Mounties  | 15 | 3  | 0  | 3 | 9 | 0  | 2090        | 111             | 2648            | 107              | 21     | 0.7608   |
| 20   | Fairfield-Liverpool | 15 | 2  | 0  | 5 | 7 | 1  | 2473        | 139             | 2322            | 95               | 17     | 0.7279   |



SUCC Third Grade Premiers 2019-20 (absent - Ben Mitchell, James Crowley, Nicky Craze, Josh Joseph)







Matt Moran and Tom Fullerton



Happy 3rd Grade skipper Henry Clarke updates scoreboard



Ed Arnott keen to get out in the middle



3rd Grade team support



Michael Robinson congratulates Tom Fullerton



## Fourth Grade Report

#### **WOW. WHAT A YEAR. PREMIERS. YOU BEAUTY!**

From the harrowing semi-final loss last year to the Premiership this year, what a journey. Both years saw the minor premiership as the common factor. To be honest we considered ourselves the best team both years but ultimately it is so hard to win the comp, and I am very grateful that the best team won this year. It was remarkable on several aspects, not least a COVID-19 curtailment of the season.

For brevity's sake it's a bullet point series of moments this season for your reading pleasure:

- Rd1 vs Sydney, Josh Joseph, on debut and fresh from Norths, pulverising 95 (101) and holing out on the fence 30 overs in. Sam Wood coming back from a self-imposed hiatus, 52 (46) and 3/48.
- Rd2 vs Randwick Petersham, Brayden Dilley and Liam Coelho put on 143\* to take us to a match winning 2/205 in return. Brayds' 62\*was inflated in the last few overs as he unfortunately denied Liam 94\* a chance at a ton. Your scribe heartlessly demanded the match over at tea rather than allow him to get his maiden 4s century (sorry mate).
- Rd3 vs Seagulls, JJ scored a delightful ton and Rex Greaves took 6fa! This was also avenging our loss from last year, what could be more perfect? Your scribe chunked a catch at mid-on and broke a pinky and missed the next 5 games.
- Rd4 vs Norths, they were comprehensively beaten by Oli Zannino, James Veitch, and Benny Mitchell. Rexy, worn out from the last round's epic effort, was indisposed.
- The next couple of rounds were uneventful, Shez, Quay, Rob, Rex useful.
- Rd7 vs UNSW, Jazz Rinka performed on the highest level,
   17.1 overs, 7 maidens, 3 fa 16. Sexy Rexy also sublime,
   20.6.3.50. But it was his 57\* (5 4s, 4 6s) that won the day.
- Rd8 vs Rangers, this was AJ's game. Taking a gentleman's 2/44 from 10 in the first inns he singlehandedly destroyed the bowling and failing any other contributions fell a bit short in the 2nd inns. His 107 was a monumental innings and cemented his position as the leading run scorer in the history of 4th Grade.
- Rd9 vs Sharks, this was Michael Robinson's game. The
  great man, having taken over as skip from your scribe for
  the past 5 games, has now found himself back into the
  fray as a player only. And play he did. In the 1st inns Rob

- compiled a delightful 82, and then in return took 3/25 from 10 straight to ensure the Units won with a coveted bonus.
- Rd10 vs Cats, AKA finals prep. This was an amazing game, firstly for having several former first graders (Nicky, Crowls, Withers, Newman, your scribe) facing off on a wet St Paul's deck. Crowls and Cowan (45\* and 51) played hard in a 1st inns hampered by rain, but in the end the cats and Grego held firm to win a belter.

From that point, we destroyed our competition and found ourselves up the top of the table.

- Rd11 vs Warriors, AC 24, BD 22, Rex 3/27, Leggie 2/2.
   Jazz Rinka 7.1.3.16. Quickest bumper in 4th grade history (since Darbos).
- Rd12 vs Ghosts, wow this was a destructive match,
   Powys (76) could have got 300 if patient enough, but our
   declaration on 1st inns (after winning the toss) of 8/292
   (46 overs) is one of the proudest moments of my entire
   captaincy. A washout week two meant that we only ended
   up with one point for our efforts, but it is a noteworthy
   match and I'm pretty sure unique in SUCC history.
- Rd13 vs Lions. Well we got our just rewards here. The Units turned up demanding a full result and it was my man Michael Robinson's match figures of 8/85 and a big young country prospect Jackson Gwynne 6/56 who destroyed the opponents and meant we acquired a fully deserved 10 points.
- Rd14 vs Dragons. This was Andrew Hazard's match, and what a match he had. 70 runs opening the stick and 3/31 in the 1st inns with the ball (incl 2 caught and bowled). He was ably supported by the left arm stylings of Jazz Rinka, who took 10.3.4.24 to return to good form leading into finals. Your scribe could have commented more on the earlier proceedings of day 1, but that would have been in absentia.
- Rd15 vs Roosters. Rex added another 3 wickets to take his tally to 30 for his debut season in 4s (4th in the Grade for the year). Robbo cemented his spot as the best all-rounder in 4s and Jacko, Wood, Haz and Vanders bowled well without too much luck in a high quality rained out match

After this we finished on top of the table and no more cricket was played, thus making us the Premiers by virtue of our regular season performance. Some may say a hollow victory, however after playing for 18 years and being cruelly denied on many occasions, winning a premiership after being the best team at the end of the regular season doesn't seem unworthy whatsoever. We were the best team in the comp, and we had the best performance, and everyone that played with us during the year should be proud. One thing that has been apparent again this year is that we had a whole team of contributors, and everyone stepped up throughout the year. I am blessed to have such a great squad and club to play with each week and I wouldn't trade it for the world.

As always, I would like to give thanks to a few people. First and foremost, my leadership brethren, Max Hope and Henry Clark. These blokes were of tremendous help and offered so much quality advice, and a really strong level of support. Also, thanks to the other captains, Andrew Wilko especially. Logs and Cam were solid support for me over the year, and I thank you, especially when hard decisions had to be made. The Board as always, I am so grateful of your support and for your exceptional leadership. Col Robbo welcome to the role of GM. You have done a great job this year and you should be proud of the way the club is being run.

Congrats to Henry for leading the 3s lads to the premiership this year, emulating the glorious 2015/16 3s and 4s (3s and 4s) premiership year. The 3s and 4s group is such a deep and experienced squad, and I'm hoping that will continue to build over the next few years, as well as the youngsters moving up to 2s and beyond. Not only do we expect each year to be playing finals, we expect to be playing (and winning) Grand Finals. It is a fantastic achievement and one that we should be aware of and proud of, long may it reign.

Anyway, for me personally some stats. From the last 5 seasons as skip it's 3 premierships, 3 minor premierships and 2 semi-final losses, so I'm obviously lucky to have such an amazing bunch of blokes to play with year after year. I can't wait to try it all again and get back together with the boys, and the best cricket club in the world.

37

Cheers.

Ash Cowan

ANNUAL REPORT 2019-20 // Sydney University Cricket Club // ANNUAL REPORT 2019-20

# Fourth Grade - 2018/19 Ladder



| THE  | REID CUP            |    |    |    |   |    |    |             |                 |                 |                  |        |          |
|------|---------------------|----|----|----|---|----|----|-------------|-----------------|-----------------|------------------|--------|----------|
| RANK | TEAM                | P  | W1 | wo | D | Li | LO | RUNS<br>FOR | WICKETS<br>LOST | RUNS<br>AGAINST | WICKETS<br>TAKEN | POINTS | QUOTIENT |
| 1    | Sydney University   | 15 | 9  | 1  | 2 | 3  | 0  | 2807        | 112             | 2354            | 136              | 67     | 1.448    |
| 2    | Hawkesbury          | 15 | 9  | 1  | 2 | 3  | 0  | 2589        | 90              | 2797            | 144              | 66     | 1.481    |
| 3    | Penrith             | 15 | 8  | 0  | 4 | 3  | 0  | 2168        | 99              | 2522            | 146              | 52     | 1.2677   |
| 4    | Eastern Suburbs     | 15 | 8  | 0  | 3 | 3  | 1  | 2662        | 137             | 1910            | 110              | 52     | 1.119    |
| 5    | Manly-Warringah     | 15 | 6  | 1  | 4 | 4  | 0  | 2742        | 110             | 2389            | 121              | 50     | 1.2625   |
| 6    | St George           | 15 | 6  | 1  | 3 | 5  | 0  | 2407        | 103             | 2316            | 142              | 49     | 1.4328   |
| 7    | Sutherland          | 15 | 4  | 2  | 4 | 5  | 0  | 2442        | 109             | 2480            | 137              | 49     | 1.2376   |
| 8    | Bankstown           | 15 | 7  | 0  | 4 | 4  | 0  | 2509        | 119             | 2044            | 118              | 47     | 1.2172   |
| 9    | UNSW                | 15 | 7  | 0  | 3 | 5  | 0  | 2815        | 101             | 2276            | 116              | 46     | 1.4205   |
| 10   | Northern District   | 15 | 5  | 1  | 3 | 6  | 0  | 2419        | 108             | 2431            | 127              | 44     | 1.1701   |
| 11   | Sydney              | 15 | 4  | 1  | 4 | 6  | 0  | 2152        | 108             | 1911            | 122              | 38     | 1.2721   |
| 12   | Mosman              | 15 | 5  | 0  | 4 | 5  | 1  | 2377        | 113             | 2247            | 103              | 35     | 0.9642   |
| 13   | Blacktown Mounties  | 15 | 5  | 0  | 5 | 5  | 0  | 2122        | 104             | 2274            | 107              | 35     | 0.9601   |
| 14   | Gordon              | 15 | 5  | 0  | 5 | 5  | 0  | 2641        | 116             | 2976            | 125              | 35     | 0.9563   |
| 15   | Fairfield-Liverpool | 15 | 5  | 0  | 3 | 6  | 1  | 2275        | 129             | 2813            | 113              | 33     | 0.7084   |
| 16   | Randwick Petersham  | 15 | 4  | 0  | 4 | 6  | 1  | 2835        | 139             | 2481            | 91               | 29     | 0.7481   |
| 17   | UTS North Sydney    | 15 | 4  | 0  | 3 | 7  | 1  | 1943        | 116             | 2748            | 120              | 27     | 0.7314   |
| 18   | Parramatta          | 15 | 3  | 0  | 4 | 8  | 0  | 2210        | 95              | 2733            | 103              | 24     | 0.8767   |
| 19   | Western Suburbs     | 15 | 1  | 0  | 5 | 8  | 1  | 2644        | 153             | 2384            | 81               | 12     | 0.5871   |
| 20   | Campbelltown-Camden | 15 | 0  | 0  | 5 | 8  | 2  | 1792        | 159             | 2465            | 58               | 5      | 0.2652   |



SUCC Fourth Grade Premiers 2019-20 (absent - AJ Grant, Jackson Gwynne, Ed Arnott, Brayden Dilley)



## Fifth Grade Report

## ANOTHER SEASON DRAWS TO A CLOSE, AND WHILE THE LADDER SHOWS A MODEST 15TH PLACE FINISH FOR THE 5TH GRADE SQUAD IT FELT LIKE WE WERE ONLY A FEW KEY OVERS AWAY FROM ANOTHER FINALS APPEARANCE.

Highlights were still plentiful, and there was still a great feeling of positivity throughout the group despite the lacklustre final result. Tough games were the story of the early season, with tight losses to eventual finalists in Manly-Warringah, and Premiers UTS North Sydney preventing us from building much momentum. An attempt to bounce back after the Christmas break was disrupted by the weather with 4 rounds worth of points being washed away. All in all, 2019/20 offered the chance for the team to prove themselves and gain experience, looking forward to an anticipated 2020/21 season.

The boys came out of preseason fit, firing, and full of enthusiasm and this translated into a strong Round 1 win. Our bowlers controlled the game early, holding a young Sydney side to 180 on a good Camperdown wicket. Shehan Canagasingham showing his quality with a clinical 3/24 off his 10 overs. But it was not all smooth sailing in the chase, with the score at 2/28 it was discovered that the Camperdown changerooms had automatically locked, with the lower order unable to retrieve their kit. A collapse in the form of 6 consecutive wickets timed out now loomed and Sydney pressed hard for the breakthrough. But the Uni order held firm, putting together long, and fruitful partnerships until the rooms could be reopened and the tail required to finish off the chase. Mention goes to Chris Thompson who (despite batting on one leg) displayed the power hitting that struck fear into the hearts of those brave enough to bowl to him in pre-season. A win to start the season, and the song heard all across Camperdown Park thanks to the now propped open changeroom door - it felt good to be back playing cricket.

With both weeks of Round 2 washed out we were next travelling to the beaches to take on Manly. A very evenly matched game could have gone either way, but the home team held their nerve to chase our total down with just 2 overs left to play and 2 wickets in hand. Osman-Brad Kayani spent the majority of day 1 filling his boots with dots as he slowly managed his way to 74, holding the innings together on a wicket that proved tough to score on. Shehan featured again with the ball taking 5/46 on day 2 in a strong start to his season. UTS North Sydney were our opponents for the next

round and the script was oddly similar. Uni held to a below par score around 200, but bowled well to take the game deep and force a close result. Islam opened his account for the season with a solid 49; unlucky not to make it to 50 after a ball found his pad either directly in front of middle or missing down-the-leg, depending on who you ask. The two tough losses back to back took its toll on the students' morale but we were keen to improve our standards across the rest of the season.

Enter Maxim Shanahan who having missed the first few rounds spent in Japan spectating the Rugby World Cup arrived back onto the field with an excellent all-round performance against Parramatta. First, 3/49 with the ball including the important wickets at the death, helping to keep the total low. Then in the face of rain potentially ending the game early, the pair of Half-Time Hennessy and Shanahan added 82 for the 6th wicket. Not only maintaining a high enough run rate to win in the face of a game ending downpour, but to chase Parramatta's total with time to spare. Azhar Saeed also made his presence felt, setting up the chase with a sparkling 51 that would start an outstanding run of form through to the Christmas break. His next innings would be the final highlight of 2019, 117 against Northern District - the highest individual total from the 5th grade players this season as part of the biggest partnership (159 for the fourth wicket). Az hit the ball to all parts of Storev Park, and Northern Districts were hapless to defend his 17 boundaries, and 2 sizeable sixes. Raising his bat in celebration should be remembered fondly, especially as your scribe botched the camerawork and was only able to record a brief clip of an empty outfield, and changeroom floor.

Much less cricket was played post-Christmas, as more than half our matches were rain affected draws. Shehan earned the 3 votes against Blacktown in a dominant team performance. He made the batsmen look silly on his way to 6/18, carving his way through the top order with guile and swing. Sanjay Anandarajah supported ably on both sides of the ball taking 2 of the 4 wickets left by Shez and making 40 at the top of the order. Max Shanahan continued his excellent season with 56\*, taking to the closing role and making it his own.

Although not having featured statistically so far in the season, Matthew Johns bowled with great discipline and maturity without reward. He remained patient and was rewarded in a tight contest against Fairfield-Liverpool. With day 1 abandoned, and at the end of a long 120 over day at Don Dawson, Joey bowled the team to within an inch of victory with his maiden club 5fa a fine prize for a season of toil.

Having cherry picked an assortment of statistical performances from across the season it would be remiss of me to not mention those that had a less measurable impact. Murray Miles was always a key player for us, despite not capturing a big bulk of the wickets. Like Joey he bowled dependably without reward, and stood up as a senior player in critical moments. Lewis Ansell always looked to contribute on both sides of the game, and it was often difficult to get the ball out of his hand - even on a 40+ degree day at Raby when he would also open the batting later in the day. Morris Fredriksson went almost under the radar, as all good keepers do. A leg side stumping to a Medium Fast bowler is always something to be satisfied with. Youngsters Ashwin Dixit and Aryan Rodrigues were handy inclusions around the Green Shield season and are two players to watch for next season. Well done to those who were able to perform well and play in a higher grade this season: Azhar, Islam, Shanners, and Joey just to name a few, as well as the debutants from the Metropolitan Cup team: Henry Cain, Clancy Barrett, Lachy Anderson.

As always, such seasons don't happen without the work behind the scenes. Thanks as always, to Colin for all his hard work, especially keeping Camperdown covered and unlocked each game. Thanks to Cam and all the coaches for preparing us as best as possible week to week. Thanks to Fullers and well done on a successful first year (of many?) as Club Captain. Thanks to Peeky and Lewis for your help captaining the team in my absence. Thanks to all the captains for your support, insight and advice. Congratulations especially to Henry and Ash. Although it wasn't the victorious finals campaign you were after, both teams were comfortably the best in the competition and thoroughly deserve their titles. Finally, thanks to all the players I've mentioned here and all those that I haven't. It is a joy to captain, play, and train with you all. I hope we can achieve even more in the coming season and I look forward to sharing that success with you. See you in preseason.

Andrew Wilkinson
CAPTAIN

## Fifth Grade -2018/19 Ladder



| THE  | DAVID SHERWOOD CUP  |    |    |    |   |   |    |             |                 |                 |                  |        |          |
|------|---------------------|----|----|----|---|---|----|-------------|-----------------|-----------------|------------------|--------|----------|
| RANK | TEAM                | P  | W1 | wo | D | ш | LO | RUNS<br>FOR | WICKETS<br>LOST | RUNS<br>AGAINST | WICKETS<br>TAKEN | POINTS | QUOTIENT |
| 1    | UTS North Sydney    | 15 | 9  | 1  | 2 | 2 | 0  | 2558        | 116             | 2647            | 173              | 69     | 1.4412   |
| 2    | Penrith             | 15 | 7  | 2  | 4 | 2 | 0  | 2255        | 95              | 2256            | 149              | 63     | 1.5677   |
| 3    | Sutherland          | 15 | 3  | 3  | 4 | 5 | 0  | 2133        | 104             | 2620            | 167              | 52     | 1.3073   |
| 4    | St George           | 15 | 7  | 0  | 3 | 4 | 0  | 2583        | 106             | 1892            | 120              | 51     | 1.5455   |
| 5    | Hawkesbury          | 15 | 7  | 0  | 4 | 4 | 0  | 2847        | 103             | 2693            | 119              | 48     | 1.2214   |
| 6    | Manly-Warringah     | 15 | 5  | 1  | 4 | 5 | 0  | 2524        | 115             | 2358            | 115              | 45     | 1.0704   |
| 7    | Northern District   | 15 | 6  | 0  | 6 | 3 | 0  | 2531        | 86              | 2191            | 102              | 44     | 1.3701   |
| 8    | Mosman              | 15 | 6  | 0  | 6 | 2 | 1  | 2049        | 109             | 2449            | 106              | 43     | 0.8136   |
| 9    | Fairfield-Liverpool | 15 | 5  | 0  | 5 | 4 | 1  | 2157        | 113             | 2300            | 114              | 41     | 0.9461   |
| 10   | Sydney              | 15 | 6  | 0  | 4 | 5 | 0  | 2152        | 118             | 1649            | 111              | 40     | 1.2276   |
| 11   | Gordon              | 15 | 4  | 1  | 5 | 5 | 0  | 2322        | 108             | 2400            | 122              | 39     | 1.0929   |
| 12   | Bankstown           | 15 | 5  | 0  | 5 | 5 | 0  | 2593        | 116             | 2248            | 91               | 37     | 0.9049   |
| 13   | UNSW                | 15 | 5  | 0  | 3 | 6 | 1  | 2688        | 110             | 2732            | 112              | 35     | 1.0018   |
| 14   | Parramatta          | 15 | 3  | 1  | 5 | 6 | 0  | 2652        | 104             | 2234            | 118              | 34     | 1.3469   |
| 15   | Western Suburbs     | 15 | 5  | 0  | 4 | 6 | 0  | 2404        | 130             | 2576            | 92               | 34     | 0.6604   |
| 16   | Sydney University   | 15 | 4  | 0  | 6 | 5 | 0  | 2276        | 96              | 2423            | 108              | 31     | 1.0567   |
| 17   | Eastern Suburbs     | 15 | 3  | 0  | 6 | 4 | 2  | 2514        | 146             | 2447            | 107              | 25     | 0.7529   |
| 18   | Randwick Petersham  | 15 | 3  | 0  | 6 | 6 | 0  | 1888        | 113             | 2420            | 107              | 23.6   | 0.7387   |
| 19   | Blacktown Mounties  | 15 | 3  | 0  | 3 | 9 | 0  | 2438        | 121             | 2874            | 92               | 20     | 0.645    |
| 20   | Campbelltown-Camden | 15 | 1  | 0  | 1 | 9 | 4  | 2485        | 199             | 2640            | 83               | 7      | 0.3926   |





## Metropolitan Cup Report

SEASON 2019/20 PROVED TO BE A
DISAPPOINTING AND FRUSTRATING SEASON
OVERALL WITH A LARGE NUMBER OF OUR MINOR
PREMIERSHIP TEAM FROM THE PREVIOUS YEAR
NOT RETURNING TO THE CLUB. THIS SAW US
FIELD THE YOUNGEST TEAM IN THE HISTORY OF
SUCC METRO WITH A MIX OF ACADEMY (U/14)
AND GREEN SHIELD PLAYERS (U/16) MAKING UP
A MAJORITY OF THE TEAM EACH WEEK.

A horror schedule regarding strength of opponents and a lack of home matches saw the finals out of reach despite our late rally of winning the final two matches against teams above us on the ladder.

Our lack of experience saw us fail to be consistently competitive throughout the season. Our biggest downfall was lack of bowling penetration leading to not taking early top order wickets which cost us dearly in a number of matches. We took around half the total wickets compared to last season for reference.

Catching in the field was also a concern with chances going down at critical times and batsmen going on to make big scores as a result.

Despite the obstacles presented with team cohesion and balance there was a lot of fighting spirit shown at times which was pleasing.

There were a number of team highlights however as well as some standout individual performances that should be credited.

One of the batting highlights of the season came in Round 5 against Warringah.

Coming off an embarrassing outright loss to eventual premiers UNSW the previous round we were set 403 runs for victory with a day and a quarter left to play.

With Uni slumping to 2 for 5 early, the cocky opposition had their tails up and were looking forward to going for the outright in week 2. As a team we were determined not to allow this to happen and our goal was not to give them the satisfaction of even claiming 1st innings points.

Day 2 was a very tough day of cricket with everything being thrown at our young team as our resistance led to growing frustration from the opposition.

Jack Hennessy was the rock and mainstay of the innings batting for 90 overs with a patient and stellar knock of 90. Only exhaustion late on day 2 got the better of him. At wickets 9 down and still 5 overs to play, up stepped 13 year old debutants Malay Doshi and Aryan Rodrigues who batted calmly and cautiously saving the game and showing that they have heart that you cannot teach. Final total Uni 9/248 off 93 overs and a very satisfying draw the result.

The very next round saw our first victory coming in a very solid one day match performance against Randwick-Gold away from home. Chasing 199 for victory the win was achieved 3 down in just 36.2 overs. Azhaar Saeed a powerful and dominant 92 not out, partnered by young Ayran Rodrigues who made the most of a promotion up the order with a season high of 66 not out.

Our second victory came in controversial circumstances against competition leaders Sutherland in a Sunday match before Christmas. Chasing 222 after a batting clinic from stylish left hander Clancy Barrett (77 runs) Sutherland were bowled out pretty much exclusively by 5th grade captain Andrew Wilkinson who was graciously backing up from the day prior. His 7/53 off 23.5 overs was a great example of tight line outswing bowling. Sutherland all out 112 off 47.5 overs.

It was also our best fielding performance of the season with the attitude and energy smothering the runs chase.

Initially post-Christmas saw very little meaningful cricket with matches being affected by weather (rain and heat).

A day 2 washout against Norwest saw an outstanding batting performance in the heat affected day 1 go to waste. The opening stand of 150 between greenie Raphael Giles (81 runs) and Henry Cain (71 not out) was a treat to behold and a measure of what they both can do with the bat once they get set in their innings.

A victory in the final home match of the season came with Blacktown making 148 off 71. Uni batting second 184 off 58.3 in very slow heavy conditions.

It was a much improved bowling effort on day 1 and took the pressure off the batting units.

Our persistence throughout the year in playing 13 year old leg spinner Malay Doshi paid off during this match with him returning lifetime best figures of 5/42. This included a ripping Warne to Gatting like delivery that pitched outside leg and took out the top off off stump bamboozling the confused batsman. Malay has a big future at our club and has all the intangibles that will no doubt see him represent higher grades in the future.

On this day Malay was supported by our quicks Tom Crawford 3–13 off 15 overs, Lachlan Anderson 0–30 off 18 overs and Cullen Hathurusinghe 0–14 off 10 overs who tied up their ends respectively.

The final round of the season saw us travel to Marrickville Oval to play Randwick-Green in what is always a spicy rivalry match.

Winning the toss and sending the opposition in on a good deck we were pretty fired up having our strongest bowling attack of the season and the units terrorised the batsmen with accurate fast bowling and the few that did show resistance did so in vain (ie Wanzare 7 off 86 balls).

The result - Randwick all out 54 off 38.3 overs. Cullen 5–10 off 9.3, Murray Miles 3–16 off 11 and

Ashwin Kirubanandan 2-5 off 5 overs.

With the bat we went into T-20 mode scoring 7/100 (dec) off 20 overs. Murray Miles gave us all some great entertainment blasting a quick fire 32.

Sending Randwick back in late on day 1 saw them 1 wicket down at stumps, notably the vital wicket of their captain.

Week 2 saw us only able to field 8 players on the day due to illness and 2 players moving up to 5's as emergency replacements. A few adjustments in the field required but nothing insurmountable.

Cullen Hathurusinghe was outstanding once again with early outswing and then reverse swing with the older ball and was virtually unplayable. Final figures on the day of 22 overs 6–40.

Figures for the match of 31.3 overs 9 maidens 11 for 50.

Unfortunately with Randwick at 9 for 90 in the 2nd dig and Uni down 2 strike bowlers from the week before we were unable to claim the outright points which would have seen us move up two further places on the ladder. Full credit to their young players Khoo (69 runs) and B.Coombs (21 not out) who though a little unorthodox at times played tough cricket.

With this strong of a performance in the final round it's hard not to wonder what might have been throughout the season if player availabilities had been a little better and we were able to field a balanced team each week.

Special mention must go to our comeback player of the year Cullen Hathurusinghe.

Cullen has been battling a chronic knee injury for the past couple of years that severely limited his appearances for the club. This season he battled through, managing the injury during matches and gave everything the captain asked of him which was sometimes a lot.

Batting no higher than 6th he was our leading run scorer with 230 runs @ 25.6.

He was also our leading wicket taker with 22 wickets @ 18.9.

I was really proud of the way he conducted himself this year, always playing hard in a positive spirit and being a great teammate and example to the younger players.

Putting a team on the field each week is not an easy task at Metro Cup level but it's gratefully not a solitary one so I would like to personally thank the following club men:

Phil Logan (Head Selector) for once again providing encouragement and thoughtful advice and support throughout the season.

Anand Karuppiah (Green Shield Manager) whose help in finding players (often at very late notice) was invaluable and no doubt saved us from having to forfeit matches particularly over the Uni/HSC exam and Christmas period.

Colin Robertson (SUCC General Manager) in his first year in the role had a steep learning curve regarding the inner workings of the Metro Cup and did a fine job.

Samir Doshi (Parent) who provided generous match day support and was always enthusiastic to take as much load off me as possible. Samir is a former player and a great friend to the club.

The players and I would like to thank Director of Cricket Cam Borgas as well as Chairman Adam Theobald and the club board for their stewardship this season in what proved to be a difficult to navigate and sudden end to the season.

Thanks to SUSF as well as The Foundation and our valued club patrons for your continued financial contributions to the cricket program.

Congratulations to our Premiership winning side's led by Henry Clark in 3rd Grade and Ash Cowan in 4's. Very much deserved after such dominant regular season performances!

Finally, as we navigate very uncertain times due to the global health crisis let us look forward to once again gracing the field in the mighty Blue and Gold and appreciating the time we get to spend with our club mate's and friend's on and off the field. I know that is something that keeps me going until we are able to be together once again. Hopefully with renewed vigor we can continue to use cricket as our vehicle towards learning to become better people.

Greg Cade
CAPTAIN

# Metropolitan Cup -2019/20 Ladder



| SPOI | RTSWAVE METROPOLITAN CUP |     |      |     |       |              |             |               |                 |     |          |
|------|--------------------------|-----|------|-----|-------|--------------|-------------|---------------|-----------------|-----|----------|
| RANK | TEAM                     | WON | LOST | TIE | DRAWN | WKTS<br>LOST | RUNS<br>FOR | WKTS<br>TAKEN | RUNS<br>AGAINST | PTS | QUOTIENT |
| 1    | UNSW                     | 7   | 3    | 0   | 2     | 114          | 2963        | 169           | 2187            | 84  | 2.01     |
| 2    | Penrith                  | 10  | 0    | 0   | 4     | 81           | 2425        | 130           | 2008            | 80  | 1.94     |
| 3    | Sutherland               | 9   | 2    | 0   | 3     | 84           | 2659        | 119           | 2026            | 71  | 1.86     |
| 4    | Hawkesbury               | 9   | 2    | 0   | 4     | 105          | 2735        | 127           | 2277            | 64  | 1.45     |
| 5    | Warringah                | 8   | 3    | 0   | 3     | 133          | 2812        | 128           | 2483            | 55  | 1.09     |
| 6    | Mosman                   | 6   | 7    | 0   | 2     | 100          | 1959        | 101           | 2249            | 49  | 0.88     |
| 7    | North West Sydney        | 7   | 5    | 0   | 2     | 108          | 2287        | 112           | 2705            | 48  | 0.88     |
| 8    | Randwick Petersham Green | 5   | 9    | 0   | 1     | 151          | 2179        | 108           | 2705            | 35  | 0.58     |
| 9    | Blacktown Mounties       | 4   | 7    | 0   | 4     | 116          | 2097        | 112           | 2405            | 32  | 0.84     |
| 10   | Sydney University        | 4   | 4    | 1   | 5     | 119          | 2386        | 95            | 2666            | 32  | 0.71     |
| 11   | Georges River            | 2   | 8    | 1   | 3     | 133          | 2512        | 102           | 2621            | 19  | 0.74     |
| 12   | Randwick Petersham Gold  | 3   | 10   | 0   | 1     | 146          | 1989        | 90            | 2277            | 17  | 0.54     |
| 13   | Gordon                   | 4   | 8    | 0   | 3     | 78           | 1644        | 77            | 1512            | 11  | 1.07     |
| 14   | Eastern Suburbs          | 1   | 11   | 0   | 3     | 96           | 1687        | 94            | 2213            | -7  | 0.75     |





## Poidevin-Gray Report

#### IN 2019/20, A COMBINATION OF ONE DAYERS AND TWENTY20 MATCHES. PLAYED AS **CURTAIN RAISERS TO THE FIRST GRADE GAMES. BROUGHT AN ADDED LEVEL OF EXCITEMENT** TO THE POIDEVIN-GRAY COMPETITION.

However, on reflection, this PG's campaign will go down as one in which a slow start saw our side miss an opportunity to play finals cricket or even better. Two losses in the opening two rounds to Blacktown and Hawkesbury respectively, was turned around by three wins on the trot, yet ultimately, a disappointing loss to eventual winners Fairfield Liverpool in the final round of the competition left the side 1 point short of qualifying, knocked out without playing finals for the third

Ultimately, there are a few key moments throughout the season that highlight the side's shortfalls in capitalising on potentially vital situations, largely contributing to the team missing out on the finals series. Firstly, a poor batting performance in round one, after having Blacktown 5/30 before the sixth wicket partnership contributed 109, kick started the season with a disappointing loss. The following round, a productive start saw the students reach 0/94, however a collapse to 8/214 at the close of innings and the departure of two of our eleven fielders for a University scheduled exam with ten overs remaining ensured this slow start continued. Finally, after a strong bowling effort in the final round, a lack-lustre batting performance with a number of starts unable to be converted saw Sydney University bow out to the eventual

Despite this however, there are a number of positives to come out of this PG's season, and consequently, there are a few individuals who had commendable seasons and deserve to be recognised for their efforts. Matt Moran played a consistent role throughout the year with both bat and ball. With the bat, Matt scored 243 runs at an average of 60.75, as well as taking 7 wickets at an average of 17 with the ball. In particular, Matt's three scores of fifty plus throughout the season, including a highest score of 77 against Parramatta showed Matt's confidence in moving the game forward throughout the middle overs, with the ability to score freely for extended periods of time. Charlie Cassel was another dominant player throughout the PG's season, taking 13 wickets with the new ball at a tidy average of just 13.00. Charlie's best figures of 4/17 came against Western Suburbs, and involved him cleaning up four of the top five batters, and included a hat-trick. One

feature of Charlie's bowling which should be recognised is his consistency, with an economy rate of just over 3.5, Charlie was among the lowest in the competition, and certainly made it difficult work for any of the top order batters we came up against this year. Finally, Charlie Dummer played a dynamic role for our team with the bat, scoring 226 runs at an average of 37.67. Charlie's ability to take the game to the opposition and play an aggressive role during the power play was pivotal, and contributed largely to the success we had, given when Charlie fired it often culminated in a win.

A number of other players made important contributions to the team throughout the season, and with a number of players returning next year, improvements across the board can ensure another positive experience in the coming season. Players such as Rex Greaves, Ben Mitchell and Jackson Gwynne all enjoyed their first season at the club, and in turn, in the PG's set-up. Each of which enjoyed considerable success at stages throughout the year and will fair better next season with another years experience in grade cricket under their belts. For some however, they have played their last year of PG's, with Charlie Cassel, Charlie Dummer, William Masojada, Jack Lawson, Lewis Ansell and Oliver Zannino all moving on next year. To these players, I would like to commend them on their attitudes and performances both this season and in previous years within the competition. Moving forward however, the absences left by these ineligible players, will provide an opportunity for some of the clubs new and younger players to step up and get a taste of PG's cricket on a more regular basis. This year, we have already seen a couple of younger players start to be more regular members of the side, with Jazz Rinka and Morris Fredrikkson making appearances at stages throughout the year, and will no doubt be more regular members of the team in the coming years.

Finally, I would like to extend my thanks to a couple of people who allowed for the year to run as smoothly as possible. Firstly, Tim Ley coached the side throughout the season, and in his first year away from playing for the club; Tim provided great insight across the tactical, technical and mental side of the game, highlighting the advantage of having a current player like Tim in a coaching role. Moreover, Cam Borgas in his second year as club coach was again excellent, acting as another hand on deck and helping out wherever possible.

Ryan McElduff **CAPTAIN** 

### Poidevin-Gray Shield -2019/20 Ladder



| THUI | NDER CONFERENCE     |        |     |      |      |             |                |                 |                 |        |                 |
|------|---------------------|--------|-----|------|------|-------------|----------------|-----------------|-----------------|--------|-----------------|
| RANK | ТЕАМ                | PLAYED | WON | DRAW | LOST | RUNS<br>FOR | OVERS<br>FACED | RUNS<br>AGAINST | OVERS<br>BOWLED | POINTS | NET<br>RUN-RATE |
| 1    | Bankstown           | 6      | 5   | 0    | 1    | 1221        | 227.5          | 1030            | 240             | 28     | 1.0675          |
| 2    | Blacktown Mounties  | 6      | 5   | 1    | 0    | 975         | 181.1          | 831             | 190             | 26     | 1.0081          |
| 3    | Fairfield-Liverpool | 6      | 4   | 0    | 2    | 867         | 227.1          | 965             | 240             | 18     | -0.2043         |
| 4    | Penrith             | 6      | 3   | 1    | 2    | 916         | 190            | 832             | 188             | 16     | 0.3955          |
| 5    | Sydney University   | 6      | 3   | 0    | 3    | 1010        | 232.4          | 1042            | 238.5           | 15     | -0.0219         |
| 6    | Parramatta          | 6      | 3   | 0    | 3    | 958         | 240            | 1067            | 240             | 15     | -0.4542         |
| 7    | Campbelltown-Camden | 6      | 2   | 1    | 3    | 821         | 190            | 764             | 185.2           | 13     | 0.1988          |
| 8    | Hawkesbury          | 6      | 1   | 0    | 5    | 1088        | 238.5          | 1253            | 233.2           | 6      | -0.8145         |
| 9    | Northern District   | 6      | 1   | 1    | 4    | 644         | 190            | 659             | 185.2           | 4      | -0.1663         |
| 10   | Western Suburbs     | 6      | 1   | 0    | 5    | 1012        | 240            | 1069            | 216.5           | 3      | -0.7134         |


# A.W. Green Shield - 2019/20 Ladder

| AW C | GREEN SHIELD        |        |     |       |      |                |                |                 |                 |        |                 |
|------|---------------------|--------|-----|-------|------|----------------|----------------|-----------------|-----------------|--------|-----------------|
| RANK | TEAM                | PLAYED | WON | DRAWN | LOST | RUNS<br>SCORED | OVERS<br>FACED | RUNS<br>AGAINST | OVERS<br>BOWLED | POINTS | NET<br>RUN-RATE |
| 1    | Eastern Suburbs     | 7      | 7   | 0     | 0    | 1140           | 257            | 937             | 350             | 46     | 1.7587          |
| 2    | St George           | 7      | 6   | 0     | 1    | 1452           | 328.3          | 956             | 334.5           | 39     | 1.5649          |
| 3    | Northern District   | 7      | 6   | 0     | 1    | 1426           | 286.3          | 1354            | 325.2           | 37     | 0.8154          |
| 4    | Manly-Warringah     | 7      | 6   | 0     | 1    | 1438           | 314.1          | 1321            | 342             | 37     | 0.7146          |
| 5    | Bankstown           | 7      | 6   | 0     | 1    | 1320           | 335.2          | 1297            | 323.2           | 36     | -0.075          |
| 6    | Blacktown Mounties  | 7      | 5   | 0     | 2    | 1265           | 285.1          | 1155            | 312.5           | 31     | 0.7439          |
| 7    | Campbelltown-Camden | 7      | 5   | 0     | 2    | 1297           | 338.4          | 1173            | 350             | 31     | 0.4783          |
| 8    | Parramatta          | 7      | 4   | 0     | 3    | 1242           | 310.4          | 1025            | 311.4           | 26     | 0.7091          |
| 9    | Gordon              | 7      | 4   | 0     | 3    | 1283           | 300.4          | 1166            | 320.2           | 25     | 0.6272          |
| 10   | Randwick Petersham  | 7      | 4   | 0     | 3    | 1215           | 299.5          | 1068            | 302             | 25     | 0.5158          |
| 11   | Penrith             | 7      | 3   | 0     | 4    | 1084           | 326.3          | 1214            | 307             | 18     | -0.6343         |
| 12   | Mosman              | 7      | 2   | 1     | 4    | 1457           | 293.4          | 1437            | 278.3           | 13     | -0.1984         |
| 13   | UNSW                | 7      | 2   | 0     | 5    | 1249           | 324.3          | 1363            | 324.1           | 13     | -0.3556         |
| 14   | Hawkesbury          | 7      | 2   | 0     | 5    | 1121           | 315.1          | 1384            | 321             | 13     | -0.7547         |
| 15   | Sydney              | 7      | 2   | 0     | 5    | 1125           | 346.3          | 1330            | 341.1           | 12     | -0.6516         |
| 16   | Western Suburbs     | 7      | 2   | 0     | 5    | 1011           | 338.5          | 1115            | 298             | 12     | -0.7578         |
| 17   | Fairfield-Liverpool | 7      | 1   | 1     | 5    | 942            | 300            | 1223            | 287.5           | 7      | -1.109          |
| 18   | Sutherland          | 7      | 1   | 0     | 6    | 1161           | 322            | 1245            | 286.2           | 7      | -0.7425         |
| 19   | UTS North Sydney    | 7      | 1   | 0     | 6    | 1322           | 350            | 1366            | 311.3           | 6      | -0.6081         |
| 20   | Sydney University   | 7      | 0   | 0     | 7    | 937            | 332            | 1358            | 277.5           | 0      | -2.0655         |



Magnificent venue-our thanks to The Toxteth Hotel







Great to see our parents involved



Our Club Captain Tom Fullerton announcing the winners



## **Full Club Statistics**

|  |          |         |           | BAT | ΓING |     |     |                |             |         |         | BOW       | LING |   |       |              | FIE | LDII | NG |
|--|----------|---------|-----------|-----|------|-----|-----|----------------|-------------|---------|---------|-----------|------|---|-------|--------------|-----|------|----|
| PLAYER                                   | М        | INN     | AGG       | NO  | 50   | 100 | HS  | AVG            | 0           | W       | М       | R         | 5I   |   | AVG   | ВВ           | С   | RO   | ST |
|  |          |         |           |     |      |     |     |                |             |         |         |           |      |   |       |              |     |      |    |
| Anandarajah, Sanjay                      | 6        | 1       | 89        | 0   | 0    | 0   | 40  | 22.25          | 26<br>6     | 0       | 2       | 93        | 0    | 0 | 23.25 | 2/24         | 1   | 1    | 0  |
| Anandkumar, Karthik<br>Anderson, Lachlan | 7        | 5       | 2 23      | 1   | 0    | 0   | 11  | 5.75           | 67          | 6       | 2 22    | 22<br>164 | 0    | 0 | 27.33 | 0/22<br>3/28 | 0   | 0    | 0  |
| Ansell, Lewis                            | 17       | 13      | 128       | 5   | 0    | 0   | 24  | 16.00          | 80          | 12      | 13      | 224       | 0    | 0 | 18.67 | 3/28         | 8   | 0    | 0  |
| Arnott, Ed                               | 11       | 10      | 72        | 2   | 0    | 0   | 18  | 9.00           | -           | -       | -       | -         |      | - | -     | -            | 26  | 3    | 1  |
| Arvind, Sudarshan                        | 3        | 4       | 27        | 0   | 0    | 0   | 8   | 6.75           | 21          | 3       | 7       | 81        | 0    | 0 | 27.00 | 2/42         | 0   | 1    | 0  |
| Barrett, Clancy                          | 10       | 9       | 225       | 0   | 1    | 0   | 77  | 25.00          | 0.4         | 0       | 0       | 5         | 0    | 0 | -     | 0/5          | 7   | 2    | 0  |
| Blayney, Ryan                            | 9        | 10      | 108       | 0   | 0    | 0   | 38  | 10.80          | 2           | 0       | 0       | 15        | 0    | 0 | -     | 0/15         | 3   | 0    | 0  |
| Boyes, Luke                              | 8        | 8       | 59        | 3   | 0    | 0   | 17  | 11.80          | 42          | 4       | 0       | 236       | 0    | 0 | 59.00 | 2/66         | 2   | 0    | 0  |
| Cade, Greg                               | 14       | 13      | 159       | 4   | 0    | 0   | 28  | 17.67          | -           | -       | -       | -         | _    | - | -     | -            | 12  | 3    | 1  |
| Cain, Henry                              | 11       | 12      | 173       | 3   | 1    | 0   | 71  | 19.22          | 3           | 1       | 0       | 12        | 0    | 0 | 12.00 | 1/11         | 3   | 0    | 0  |
| Canagasingham, Shehan                    | 11       | 4       | 19        | 3   | 0    | 0   | 8   | 19.00          | 113         | 25      | 34      | 292       | 2    | 0 | 11.68 | 6/18         | 1   | 0    | 0  |
| Cassell, Charlie                         | 24       | 17      | 76        | 3   | 0    | 0   | 20  | 5.43           | 209.3       | 40      | 41      | 720       | 0    | 0 | 18.00 | 4/17         | 3   | 3    | 0  |
| Clark, Henry                             | 13       | 9       | 115       | 4   | 0    | 0   | 36  | 23.00          | 117.5       | 27      | 29      | 326       | 2    | 0 | 12.07 | 6/28         | 6   | 0    | 0  |
| Coelho, Liam                             | 15       | 15      | 375       | 1   | 1    | 0   | 94  | 26.79          | -           | -       | -       | -         | -    | - | -     | -            | 6   | 1    | 0  |
| Cowan, Ash                               | 10       | 9       | 162       | 0   | 1    | 0   | 51  | 18.00          | -           | -       | -       | -         | -    | - | -     | -            | 5   | 0    | 0  |
| Cowan, Ed                                | 2        | 2       | 49        | 0   | 0    | 0   | 37  | 24.50          | -           | -       | -       | -         | -    | - | -     | -            | 1   | 1    | 0  |
| Crawford, Thomas                         | 12       | 9       | 57        | 4   | 0    | 0   | 15  | 11.40          | 112         | 9       | 23      | 356       | 0    | 0 | 39.56 | 3/13         | 2   | 1    | 0  |
| Craze, Nicky                             | 13       | 13      | 208       | 1   | 1    | 0   | 76  | 17.33          | -           | -       | -       | -         | -    | - | -     | -            | 6   | 0    | 0  |
| Crowley, James D                         | 5        | 5       | 100       | 2   | 0    | 0   | 45  | 33.33          | -           | -       | -       | -         | -    | - | -     | -            | 8   | 0    | 4  |
| Cruickshank, Kyal                        | 7        | 7       | 137       | 0   | 0    | 0   | 46  | 19.57          | -           | -       | -       | -         | -    | - | -     | -            | 7   | 1    |    |
| Cummins, Tim P                           | 21       | 19      | 550       | 3   | 2    | 1   | 156 | 34.38          | -           | -       | -       | -         | -    | - | -     | -            | 36  | 0    |    |
| Danne, Ryan A                            | 14       | 16      | 500       | 3   | 2    | 1   | 134 | 38.46          | 38.5        | 3       | 7       | 93        | 0    | 0 | 31.00 | 2/30         | 3   | 0    |    |
| Dilley, Brayden                          | 11       | 11      | 234       | 3   | 1    | 0   | 62  | 29.25          | -           | -       | -       | -         | -    | - | -     | -            | 2   | 0    |    |
| Dixit, Ashwin                            | 15       | 16      | 249       | 0   | 1    | 0   | 67  | 16.60          | 61          | 8       | 6       | 309       | 0    | 0 | 38.63 | 3/29         | 1   | 2    |    |
| Doshi, Malay                             | 9        | 6       | 25        | 2   | 0    | 0   | 9   | 6.25           | 57          | 16      | 3       | 311       | 1    | 0 | 19.44 | 5/42         | 1   | 0    |    |
| Doshi,Samir                              | -        | -       | -         | -   | -    | -   | -   | -              | -           | -       | -       | -         | -    | - | -     | -            | -   | -    |    |
| Dummer, Charlie                          | 22       | 24      | 648       | 0   | 3    | 1   | 115 | 27.00          | 1           | 0       | 0       | 8         | 0    | 0 | -     | 0/8          | 7   | 0    |    |
| Farrow, Hugh                             | 6        | 6       | 202       | 0   | 1    | 0   | 85  | 33.67          | -           | -       | -       | -         | -    | - | -     | -            | 1   | 0    |    |
| Fredriksson, Morris                      | 14       | 8       | 114       | 1   | 0    | 0   | 28  | 16.29          | -           | -       | -       | -         | -    | - | -     | -            | 17  | 0    |    |
| Frost, Brodie                            | 15       | 10      | 151       | 4   | 1    | 0   | 50  | 25.17          | 111.3       | 16      | 17      | 383       | 0    | 0 | 23.94 | 4/42         | 8   | 0    |    |
| Fullerton, Tom                           | 12       | 12      | 321       | 1   | 1    | 1   | 124 | 29.18          | -           | -       | -       | -         | -    | - | -     | -            | 4   | 0    |    |
| George, Varun K                          | 13       | 13      | 424       | 0   | 4    | 0   | 86  | 32.62          | -           | -       | -       | -         | -    | - | -     | -            | 3   | 0    |    |
| Ghumman, Muhammad                        | 6        | 6       | 158       | 2   | 0    | 0   | 45  | 39.50          | 19          | 3       | 4       | 87        | 0    | 0 | 29.00 | 2/29         | 1   | 0    |    |
| Giles, Raphael                           | 11       | 11      | 183       | 0   | 1    | 0   | 81  | 16.64          | 12.3        | 0       | 1       | 58        | 0    | 0 | -     | 0/9          | 2   | 0    |    |
| Grant, Alasdair J                        | 12       | 10      | 247       | 1   | 1    | 1   | 107 | 27.44          | 28          | 3       | 4       | 117       | 0    | 0 | 39.00 | 2/44         | 1   | 1    |    |
| Greaves, Rex                             | 21       | 15      | 140       | 6   | 1    | 0   | 57  | 15.56          | 185.3       | 33      | 34      | 588       | 1    | 0 | 17.82 | 6/45         | 3   | 1    |    |
| Gunesekera, Willis                       | 2        | 2       | 11        | 0   | 0    | 0   | 9   | 5.50           | 10          | 1       | 3       | 33        | 0    | 0 | 33.00 | 1/16         | 1   | 0    |    |
| Gwynne, Jackson                          | 10       | 4       | 60        | 1   | 0    | 0   | 32  | 20.00          | 71.4        | 13      | 7       | 292       | 0    | 0 | 22.46 | 3/28         | 2   | 1    |    |
| Hartcliff, Owen                          | 6        | 5       | 38        | 1   | 0    | 0   | 16  | 9.50           | 28          | 5       | 1       | 156       | 0    | 0 | 31.20 | 3/12         | 1   | 1    |    |
| Hathurusinghe, Cullen                    | 12       | 10      | 230       | 1   | 0    | 0   | 44  | 25.56          | 129.3       | 20      | 23      | 381       | 2    | 1 | 19.05 | 6/40         | 2   | 1    |    |
| Hazard, Andrew                           | 14       | 9       | 200       | 1   | 1    | 0   | 70  | 25.00          | 105.3       | 12      | 24      | 288       | 0    | 0 | 24.00 | 3/31         | 4   | 0    |    |
| Hennessy, Jack                           | 9        | 8       | 142       | 1   | 1    | 0   | 90  | 20.29          | 28          | 3       | 4       | 151       | 0    | 0 | 50.33 | 2/53         | 2   | 1    |    |
| Hill, Jack W                             | 14       | 13      | 335       | 1   | 2    | 0   | 96  | 27.92          | 2           | 0       | 1       | 11        | 0    | 0 | -     | 0/0          | 3   | 1    |    |
| Holloway, Dugald                         | 22       | 20      | 256       | 6   | 1    | 0   | 60  | 18.29          | 206.4       | 46      | 30      | 870       | 0    | 0 | 18.91 | 4/19         | 8   | 1    |    |
| Hope, Max                                | 17       | 16      | 390       | 0   | 2    | 0   | 97  | 24.38          | 150         | 16      | 26      | 423       | 1    | 0 | 26.44 | 5/38         | 4   | 0    |    |
| Islam, Zohirul                           | 12       | 11<br>9 | 206       | 1   | 1    | 0   | 64  | 20.60          | 58<br>57    | 7       | 17      | 180       | 0    | 0 | 25.71 | 2/28         | 3   | 0    |    |
| Johns, Luke                              | 13<br>14 | 9       | 68        | 3   | 0    | 0   | 17  | 11.33          |             | 6       | 12      | 232       | 0    | 0 | 38.67 | 1/11         | 1   | 0    |    |
| Johns, Matthew                           | 13       | 11      | 68<br>513 | 1   | 4    | 1   | 16  | 13.60          | 127.3<br>20 | 14<br>5 | 35<br>1 | 337<br>76 | 0    | 0 | 24.07 | 5/28         | 1   | 1    |    |
| Joseph, Joshua H<br>JOSHI, Rohan         | 6        | 6       | 513       | 1   | 0    | 0   | 103 | 51.30<br>11.60 | 20          | 0       | 3       | 76<br>91  | 0    | 0 | 15.20 | 2/22<br>0/11 | 2   | 1    |    |
|  | 18       | 7       | 28        | 5   | 0    | 0   | 13  |                | 141.5       | 27      | 23      | 629       | 0    | 0 | 23.30 |              | 7   | 0    |    |
| Joy, Ben<br>Kalagarau, Zashary           |          |         |           |     |      |     |     | 14.00          |             |         |         |           |      |   |       | 4/40         |     |      |    |
| Kalogerou, Zachary                       | 1        | 1       | 13        | 0   | 0    | 0   | 13  | 13.00          | 6           | 1       | 0       | 23        | 0    | 0 | 23.00 | 1/23         | 0   | 0    |    |
| Karki, Navaraj                           | 3        | 3       | 23        | 0   | 0    | 0   | 17  | 7.67           | -           | -       | -       | -         | -    | - | -     | -            | 1   | 0    |    |
| Karuppiah, Anand                         | 1        | 1       | 0         | 0   | 0    | 0   | 0   | 0.00           | -           | -       | -       | -         | -    | - | -     | -            | 1   | 0    |    |
| Kathriarachchi, Raveen                   | 12       | 11      | 116       | 1   | 0    | 0   | 41  | 11.60          | 3.2         | 0       | 0       | 45        | 0    | 0 | -     | 0/45         | 2   | 0    |    |

|                       |    |     |     | BATT | ING |    |     |       |       |    |          | BOW | LING |    |       |      | FIE | LDII | NG |
|-----------------------|----|-----|-----|------|-----|----|-----|-------|-------|----|----------|-----|------|----|-------|------|-----|------|----|
| PLAYER                | М  | INN | NO  | AGG  | AVE | HS | 50  | 100   | 0     | М  | w        | R   | AVE  | ВВ | 5I    | 10M  | С   | s    | R  |
| Kayani, Brad-(Osman)  | 11 | 11  | 195 | 1    | 2   | 0  | 74  | 19.50 | -     | -  | -        | -   | -    | -  | -     | -    | 11  | 0    |    |
| Kerr, Hayden          | 19 | 18  | 861 | 2    | 6   | 2  | 121 | 53.81 | 143.5 | 20 | 26       | 425 | 0    | 0  | 21.25 | 3/25 | 5   | 0    |    |
| Kershaw, Joe          | 11 | 7   | 109 | 3    | 0   | 0  | 48  | 27.25 | 72    | 12 | 13       | 246 | 0    | 0  | 20.50 | 4/33 | 4   | 1    |    |
| Kirk, Oscar           | 4  | 4   | 60  | 0    | 1   | 0  | 52  | 15.00 | 26.2  | 3  | 5        | 123 | 0    | 0  | 41.00 | 2/37 | 1   | 0    |    |
| Kirubanandan, Ashwin  | 7  | 6   | 103 | 0    | 0   | 0  | 28  | 17.17 | 51.5  | 9  | 7        | 142 | 0    | 0  | 15.78 | 3/27 | 1   | 0    |    |
| Larkin, Nicholas      | 6  | 5   | 136 | 1    | 0   | 0  | 46  | 34.00 | 5     | 0  | 0        | 34  | 0    | 0  | -     | 0/34 | 1   | 0    |    |
| Lath, Avikshit        | 7  | 7   | 94  | 0    | 0   | 0  | 22  | 13.43 | 38    | 7  | 3        | 130 | 0    | 0  | 18.57 | 2/18 | 1   | 0    |    |
| Lawson, Jack          | 19 | 10  | 98  | 2    | 0   | 0  | 35  | 12.25 | 116.5 | 16 | 7        | 495 | 0    | 0  | 30.94 | 4/23 | 6   | 0    |    |
| Litchfield, Charles   | 13 | 12  | 471 | 0    | 1   | 2  | 154 | 39.25 | 1     | 0  | 0        | 6   | 0    | 0  | -     | 0/6  | 5   | 0    |    |
| Mackinnon, Curtis     | 8  | 7   | 47  | 3    | 0   | 0  | 12  | 11.75 | 45.1  | 6  | 4        | 196 | 0    | 0  | 32.67 | 2/29 | 1   | 0    |    |
| Malone, Devlin        | 11 | 5   | 15  | 2    | 0   | 0  | 6   | 5.00  | 127   | 16 | 17       | 432 | 0    | 0  | 27.00 | 4/49 | 2   | 1    |    |
| Mann, Gurkeerat       | 4  | 4   | 32  | 0    | 0   | 0  | 12  | 8.00  | -     | -  | -        | -   | -    | -  | -     | -    | 0   | 0    |    |
| Manners, Darcy        | 11 | 9   | 151 | 0    | 0   | 0  | 43  | 16.78 | 45    | 3  | 3        | 205 | 0    | 0  | 68.33 | 1/10 | 6   | 0    |    |
| Masojada, William     | 27 | 22  | 484 | 7    | 3   | 0  | 81  | 32.27 | 176.4 | 24 | 27       | 721 | 0    | 0  | 30.04 | 3/30 | 6   | 0    |    |
| McElduff, Ryan        | 28 | 29  | 666 | 4    | 3   | 0  | 81  | 26.64 | 81.5  | 11 | 8        | 404 | 0    | 0  | 36.73 | 2/12 | 13  | 0    |    |
| McMahon, Lewis        | 15 | 12  | 44  | 6    | 0   | 0  | 12  | 7.33  | 165.1 | 35 | 36       | 544 | 1    | 0  | 15.54 | 5/21 | 4   | 1    |    |
| Miles, Murray         | 12 | 7   | 92  | 0    | 0   | 0  | 32  | 13.14 | 121   | 13 | 21       | 370 | 0    | 0  | 28.46 | 3/16 | 2   | 0    |    |
| Miles, Russell        | 3  | 2   | 9   | 0    | 0   | 0  | 5   | 4.50  | 10    | 3  | 2        | 50  | 0    | 0  | 16.67 | 2/44 | 1   | 0    |    |
| Miller, David         | 17 | 15  | 460 | 3    | 5   | 0  | 74  | 38.33 | 53.1  | 9  | 6        | 237 | 0    | 0  | 26.33 | 3/19 | 3   | 0    |    |
| Mitchell, Ben         | 16 | 14  | 308 | 1    | 0   | 0  | 47  | 23.69 | 101   | 22 | 14       | 422 | 1    | 0  | 19.18 | 5/19 | 2   | 0    |    |
| Moran, Matthew M      | 20 | 17  | 521 | 4    | 3   | 1  | 142 | 40.08 | 119.4 | 25 | 22       | 524 | 0    | 0  | 20.96 | 4/32 | 5   | 2    |    |
| Mortimer, Damien      | 15 | 16  | 312 | 2    | 1   | 0  | 62  | 22.29 | -     | -  | -        | -   | -    | -  | -     | -    | 7   | 1    |    |
| Nand, Ronak           | 2  | 2   | 8   | 0    | 0   | 0  | 8   | 4.00  | -     | -  | _        | -   | -    | -  | -     | -    | 0   | 0    |    |
| Peek, Aidan M         | 7  | 4   | 15  | 1    | 0   | 0  | 10  | 5.00  | 61.1  | 7  | 12       | 153 | 0    | 0  | 21.86 | 2/9  | 2   | 0    |    |
| Powys, Matthew        | 12 | 10  | 268 | 0    | 1   | 0  | 76  | 26.80 | -     | _  | _        | _   | -    | _  | _     | -    | 6   | 0    |    |
| Reid, Lachlan         | 6  | 6   | 117 | 0    | 1   | 0  | 57  | 19.50 | 43.5  | 6  | 1        | 198 | 0    | 0  | 33.00 | 3/40 | 1   | 2    |    |
| Rinka, Jazz           | 12 | 6   | 19  | 6    | 0   | 0  | 7   | -     | 80.4  | 15 | 14       | 297 | 0    | 0  | 19.80 | 4/24 | 7   | 0    |    |
| Robertson, Liam S     | 22 | 22  | 936 | 2    | 4   | 2  | 133 | 46.80 | 57.3  | 8  | 9        | 248 | 0    | 0  | 31.00 | 2/17 | 12  | 2    |    |
| Robinson, Michael     | 18 | 16  | 299 | 1    | 1   | 0  | 82  | 19.93 | 111.4 | 26 | 20       | 429 | 0    | 0  | 16.50 | 4/37 | 5   | 0    |    |
| Rodrigues, Aryan      | 8  | 9   | 168 | 2    | 1   | 0  | 66  | 24.00 | 18    | 0  | 2        | 51  | 0    | 0  | -     | 0/15 | 0   | 0    |    |
| Ross, Kobe            | 2  | 2   | 14  | 0    | 0   | 0  | 14  | 7.00  | -     | -  | -        | -   | -    | -  | -     | -    | 2   | 1    |    |
| Saeed. Azhar          | 12 | 11  | 343 | 1    | 2   | 1  | 117 | 34.30 | 42    | 4  | 8        | 145 | 0    | 0  | 36.25 | 2/62 | 1   | 0    |    |
| Shanahan, Maxim       | 9  | 8   | 157 | 2    | 1   | 0  | 56  | 26.17 | 71    | 12 | 16       | 224 | 0    | 0  | 18.67 | 3/27 | 2   | 0    |    |
| Sharma, Kartik        | 2  | 2   | 0   | 0    | 0   | 0  | 0   | 0.00  | -     |    |          |     |      |    | -     | -,   | 0   | 0    |    |
| Shaw. Alexander G     | 13 | 13  | 213 | 0    | 1   | 0  | 56  | 16.38 | _     | -  | -        | _   | -    |    |       | -    | 19  | 0    |    |
| Sureshkumar, Eesan    | 2  | 1   | 11  | 1    | 0   | 0  | 11  | -     | 7     | 0  | 0        | 38  | 0    | 0  | -     | 0/9  | 0   | 0    |    |
| Tate, Kieran          | 15 | 15  | 183 | 7    | 0   | 0  | 28  | 22.88 | 179   | 33 | 38       | 595 | 1    | 0  | 18.03 | 5/62 | 0   | 1    |    |
| Thompson, Chris       | 6  | 6   | 42  | 0    | 0   | 0  | 20  | 7.00  | 15    | 0  | 5        | 43  | 0    | 0  | -     | 0/6  | 0   | 0    |    |
| Toyer, Joshua I       | 12 | 6   | 75  | 2    | 0   | 0  | 30  | 18.75 | 121.4 | 21 | 26       | 347 | 2    | 0  | 16.52 | 5/46 | 1   | 0    |    |
| Trevor-Jones, Ben     | 15 | 14  | 204 | 2    | 1   | 0  | 54  | 17.00 | 2     | 1  | 0        | 6   | 0    | 0  | 6.00  | 1/6  | 5   | 0    |    |
| van der Merwe, Daniel | 6  | 4   | 12  | 3    | 0   | 0  | 10  | 12.00 | 61    | 6  | 20       | 184 | 0    | 0  | 30.67 | 2/13 | 0   | 0    |    |
| Veitch, James         | 12 | 11  | 226 | 0    | 1   | 0  | 52  | 20.55 | 28    | 4  | 3        | 114 | 0    | 0  | 28.50 | 2/19 | 1   | 1    |    |
| Walker, Nicholas J    | 19 | 19  | 342 | 0    | 0   | 0  | 47  | 18.00 | -     | -  | -        | -   | -    |    | -     | -    | 7   | 0    |    |
| Walsh, Bennett J      | 13 | 13  | 383 | 4    | 2   | 1  | 125 | 42.56 | -     |    | -        |     |      |    |       | -    | 5   | 0    |    |
| Watson, Willoughby    | 7  | 6   | 41  | 0    | 0   | 0  | 21  | 6.83  | 9     | 1  | 0        | 63  | 0    | 0  | 63.00 | 1/7  | 4   | 0    |    |
|                       | 12 | 4   | 15  | 3    | 0   | 0  | 13  | 15.00 | 94.2  | 18 |          | 288 | 1    | 0  | 16.00 | 6/22 | 2   | 0    |    |
| Watts, Murray J       | 14 | 13  | 212 | 2    |     | 0  | 83  | 19.27 |       | 21 | 21<br>34 |     | 1    | 0  | 19.90 |      | 9   | 1    |    |
| Wilkinson, Andrew M   |    |     |     |      | 1   |    |     |       | 147.2 |    | - 34     | 418 |      |    | 19.90 | 7/53 |     |      |    |
| Wilson, Lucas B       | 11 | 9   | 109 | 1    | 1   | 0  | 67  | 13.63 |       |    |          |     |      |    |       |      | 6   | 0    |    |
| Wood, Sam             | 11 | 6   | 111 | 0    | 1   | 0  | 52  | 18.50 | 133.4 | 25 | 32       | 388 | 0    | 0  | 15.52 | 4/56 | 7   | 0    |    |
| Zannino, Oliver       | 8  | 7   | 209 | 2    | 2   | 0  | 74  | 41.80 | -     | -  | -        | -   | -    | -  | -     | -    | 19  | 0    |    |

### Centurions

|    | PLAYER             | RUNS | GRADE                          | ROUND | OPPOSITION          |
|----|--------------------|------|--------------------------------|-------|---------------------|
| 1  | Tim P Cummins      | 156  | First Grade                    | 8     | Northern District   |
| 2  | Charles Litchfield | 154  | Third Grade                    | 14    | St George           |
| 3  | Matthew M Moran    | 142  | Third Grade                    | 2     | Randwick Petersham  |
| 4  | Ryan A Danne       | 134  | Second Grade                   | 12    | Campbelltown-Camden |
| 5  | Liam S Robertson   | 133  | First Grade                    | 6     | Parramatta          |
| 6  | Liam S Robertson   | 130  | First Grade                    | 8     | Northern District   |
| 7  | Bennett J Walsh    | 125* | Third Grade                    | 1     | Sydney              |
| 8  | Tom Fullerton      | 124* | Third Grade                    | 2     | Randwick Petersham  |
| 9  | Hayden Kerr        | 121* | First Grade                    | 1     | Sydney              |
| 10 | Hayden Kerr        | 121* | Kingsgrove Sports Twenty20 Cup | 5     | Hawkesbury          |
| 11 | Charles Litchfield | 118  | Third Grade                    | 9     | Sutherland          |
| 12 | Azhar Saeed        | 117  | Fifth Grade                    | 8     | Northern District   |
| 13 | Charlie Dummer     | 115  | Second Grade                   | 4     | UTS North Sydney    |
| 14 | Alasdair J Grant   | 107  | Fourth Grade                   | 8     | Northern District   |
| 15 | Joshua H Joseph    | 103  | Fourth Grade                   | 3     | Manly-Warringah     |
|    |                    |      |                                |       |                     |

### **Five Wickets**

|    | PLAYER               | 0    | М | w | R  | GRADE            | ROUND | OPPOSITION               |
|----|----------------------|------|---|---|----|------------------|-------|--------------------------|
| 1  | Wilkinson Andrew     | 23.5 | 7 | 7 | 53 | Metropolitan Cup | 9     | Sutherland               |
| 2  | Canagasingham Shehan | 7    | 2 | 6 | 18 | Fifth Grade      | 11    | Blacktown Mounties       |
| 3  | Watts Murray         | 13   | 2 | 6 | 22 | Third Grade      | 2     | Randwick Petersham       |
| 4  | Clark Henry          | 14   | 6 | 6 | 28 | Third Grade      | 7     | UNSW                     |
| 5  | Hathurusinghe Cullen | 22   | 4 | 6 | 40 | Metropolitan Cup | 15    | Randwick Petersham Green |
| 6  | Greaves Rex          | 17   | 3 | 6 | 45 | Fourth Grade     | 3     | Manly-Warringah          |
| 7  | Hathurusinghe Cullen | 9.3  | 5 | 5 | 10 | Metropolitan Cup | 15    | Randwick Petersham Green |
| 8  | Mitchell Ben         | 6.4  | 0 | 5 | 19 | Third Grade      | 6     | Parramatta               |
| 9  | McMahon Lewis        | 9.1  | 3 | 5 | 21 | Second Grade     | 9     | Sutherland               |
| 10 | Clark Henry          | 6.5  | 1 | 5 | 25 | Third Grade      | 1     | Sydney                   |
| 11 | Johns Mathew         | 12   | 3 | 5 | 28 | Fifth Grade      | 13    | Fairfield-Liverpool      |
| 12 | Норе Мах             | 20   | 6 | 5 | 38 | Second Grade     | 8     | Northern District        |
| 13 | Doshi Malay          | 12   | 0 | 5 | 42 | Metropolitan Cup | 14    | Blacktown Mounties       |
| 14 | Toyer Joshua         | 16.5 | 5 | 5 | 46 | Third Grade      | 14    | St George                |
| 15 | Canagasingham Shehan | 17   | 6 | 5 | 46 | Fifth Grade      | 3     | Manly-Warringah          |
| 16 | Toyer Joshua         | 16   | 1 | 5 | 57 | Third Grade      | 8     | Northern District        |
| 17 | Tate Kieran          | 23   | 6 | 5 | 62 | Second Grade     | 4     | UTS North Sydney         |

### **First Grade Statistics**

|                    |    |     |     | BAT | TING |     |     |       |       |    |    | BOW | LING | i   |       |      | FIE | LDI | NG |
|--------------------|----|-----|-----|-----|------|-----|-----|-------|-------|----|----|-----|------|-----|-------|------|-----|-----|----|
| PLAYER             | М  | INN | AGG | NO  | 50   | 100 | нѕ  | AVG   | 0     | w  | М  | R   | 51   | 10M | AVG   | ВВ   | С   | RO  | ST |
| Cassell, Charlie   | 12 | 8   | 37  | 3   | 0    | 0   | 20  | 7.40  | 122.3 | 17 | 32 | 364 | -    | -   | 21.41 | 3/30 | 2   | 2   | -  |
| Cummins, Tim P     | 13 | 12  | 455 | 2   | 2    | 1   | 156 | 45.50 | -     | -  | -  | -   | -    | -   | -     | -    | 27  | 0   | 2  |
| Dummer, Charlie    | 3  | 3   | 58  | 0   | 0    | 0   | 24  | 19.33 | -     | -  | -  | -   | -    | -   | -     | -    | 1   | 0   | -  |
| George, Varun K    | 6  | 5   | 130 | 0   | 1    | 0   | 60  | 26.00 | -     | -  | -  | -   | -    | -   | -     | -    | 1   | 0   | -  |
| Holloway, Dugald   | 14 | 12  | 185 | 4   | 1    | 0   | 60  | 23.13 | 169.4 | 29 | 29 | 630 | -    | -   | 21.72 | 4/25 | 4   | 1   | -  |
| Joy, Ben           | 9  | 4   | 9   | 3   | 0    | 0   | 6   | 9.00  | 101.5 | 17 | 23 | 368 | -    | -   | 21.65 | 4/40 | 5   | 0   | -  |
| Kerr, Hayden       | 12 | 11  | 430 | 1   | 3    | 1   | 121 | 43.00 | 121.5 | 17 | 24 | 286 | -    | -   | 16.82 | 3/25 | 3   | 0   | -  |
| Kershaw, Joe       | 8  | 5   | 101 | 2   | 0    | 0   | 48  | 33.67 | 64    | 9  | 13 | 189 | -    | -   | 21.00 | 4/33 | 3   | 1   | -  |
| Larkin, Nicholas   | 5  | 5   | 136 | 1   | 0    | 0   | 46  | 34.00 | 5     | 0  | 0  | 34  | -    | -   | -     | 0/34 | 1   | 0   | -  |
| Malone, Devlin     | 8  | 2   | 11  | 1   | 0    | 0   | 6   | 11.00 | 106   | 11 | 14 | 350 | -    | -   | 31.82 | 4/49 | 0   | 1   | -  |
| Masojada, William  | 7  | 7   | 105 | 3   | 0    | 0   | 48  | 26.25 | 76.2  | 9  | 15 | 280 | -    | -   | 31.11 | 3/43 | 2   | 0   | -  |
| McElduff, Ryan     | 14 | 15  | 412 | 3   | 2    | 0   | 81  | 34.33 | 39    | 3  | 7  | 176 | -    | -   | 58.67 | 2/69 | 7   | 0   | -  |
| Miller, David      | 7  | 6   | 137 | 2   | 1    | 0   | 50  | 34.25 | 2     | 0  | 0  | 4   | -    | -   | -     | 0/4  | 1   | 0   | -  |
| Mortimer, Damien   | 11 | 12  | 266 | 2   | 1    | 0   | 62  | 26.60 | -     | -  | -  | -   | -    | -   | -     | -    | 6   | 0   | -  |
| Robertson, Liam S  | 14 | 14  | 639 | 2   | 3    | 2   | 133 | 53.25 | 45.3  | 4  | 9  | 147 | -    | -   | 36.75 | 1/2  | 7   | 1   | -  |
| Tate, Kieran       | 1  | 1   | 5   | 1   | 0    | 0   | 5   | -     | 5     | 0  | 0  | 26  | -    | -   | -     | 0/26 | 0   | 0   | -  |
| Trevor-Jones, Ben  | 7  | 8   | 126 | 0   | 1    | 0   | 54  | 15.75 | -     | -  | -  | -   | -    | -   | -     | -    | 3   | 0   | -  |
| Walker, Nicholas J | 6  | 6   | 93  | 0   | 0    | 0   | 33  | 15.50 | -     | -  | -  | -   | -    | -   | -     | -    | 3   | 0   | 1  |

### **Second Grade Statistics**

|                          |    |     |     | BAT | TING |     |     |      |       |    |    | BOW | LING |     |       |      | FII | ELDI | NG |
|--------------------------|----|-----|-----|-----|------|-----|-----|------|-------|----|----|-----|------|-----|-------|------|-----|------|----|
| PLAYER                   | М  | INN | AGG | NO  | 50   | 100 | HS  | AVG  | 0     | w  | М  | R   | 51   | 10M | AVG   | вв   | С   | RO   | ST |
| Arnott, Ed               | 2  | 2   | 12  | 1   | 0    | 0   | 10  | 12.0 | -     | -  | -  | -   | -    | -   | -     | -    | 4   | 0    | -  |
| Cassell, Charlie         | 1  | 1   | 5   | 0   | 0    | 0   | 5   | 5.0  | 23    | 3  | 5  | 83  | -    | -   | 27.7  | 3/40 | 0   | 0    | -  |
| Clark, Henry             | 2  | 2   | 16  | 0   | 0    | 0   | 8   | 8.0  | 10    | 0  | 2  | 33  | -    | -   | -     | 0/4  | 0   | 0    | -  |
| Craze, Nicky             | 3  | 4   | 15  | 0   | 0    | 0   | 12  | 3.8  | -     | -  | -  | -   | -    | -   | -     | -    | 1   | 0    | -  |
| Danne, Ryan A            | 10 | 12  | 368 | 2   | 1    | 1   | 134 | 36.8 | 21    | 1  | 3  | 55  | -    | -   | 55.0  | 1/13 | 3   | 0    | -  |
| Dummer, Charlie          | 10 | 12  | 346 | 0   | 1    | 1   | 115 | 28.8 | 1     | 0  | 0  | 8   | -    | -   | -     | 0/8  | 6   | 0    | -  |
| Frost, Brodie            | 10 | 8   | 140 | 2   | 1    | 0   | 50  | 23.3 | 59    | 5  | 7  | 190 | -    | -   | 38.0  | 2/29 | 4   | 0    | -  |
| Fullerton, Tom           | 6  | 6   | 127 | 0   | 1    | 0   | 71  | 21.2 | -     | -  | -  | -   | -    | -   | -     | -    | 2   | 0    | -  |
| George, Varun K          | 7  | 8   | 294 | 0   | 3    | 0   | 86  | 36.8 | -     | -  | -  | -   | -    | -   | -     | -    | 2   | 0    | -  |
| Hill, Jack W             | 2  | 2   | 19  | 0   | 0    | 0   | 10  | 9.5  | 1     | 0  | 1  | 0   | -    | -   | -     | 0/0  | 0   | 1    | -  |
| Hope, Max                | 15 | 15  | 389 | 0   | 2    | 0   | 97  | 25.9 | 148   | 16 | 26 | 407 | 1    | -   | 25.4  | 5/38 | 4   | 0    | -  |
| Joseph, Joshua H         | 5  | 5   | 126 | 1   | 1    | 0   | 67  | 31.5 | -     | -  | -  | -   | -    | -   | -     | -    | 1   | 0    | -  |
| Joy, Ben                 | 2  | -   | -   | -   | -    | -   | -   | -    | 13    | 3  | 0  | 51  | -    | -   | 17.0  | 2/20 | 1   | 0    | -  |
| Lawson, Jack             | 1  | 1   | 35  | 0   | 0    | 0   | 35  | 35.0 | 7     | 0  | 0  | 17  | -    | -   | -     | 0/17 | 1   | 0    | -  |
| Litchfield, Charles      | 2  | 2   | 28  | 0   | 0    | 0   | 25  | 14.0 | -     | -  | -  | -   | -    | -   | -     | -    | 2   | 0    | -  |
| Masojada, William        | 8  | 7   | 251 | 1   | 3    | 0   | 81  | 41.8 | 40.2  | 6  | 7  | 150 | -    | -   | 25.0  | 3/53 | 1   | 0    | -  |
| McMahon, Lewis           | 15 | 12  | 44  | 6   | 0    | 0   | 12  | 7.3  | 165.1 | 35 | 36 | 544 | 1    | -   | 15.5  | 5/21 | 4   | 1    | -  |
| Miller, David            | 5  | 6   | 250 | 1   | 3    | 0   | 74  | 50.0 | 42.1  | 5  | 6  | 163 | -    | -   | 32.6  | 2/2  | 2   | 0    | -  |
| Mitchell, Ben            | 2  | 2   | 44  | 0   | 0    | 0   | 43  | 22.0 | 15    | 1  | 6  | 69  | -    | -   | 69.0  | 1/28 | 1   | 0    | -  |
| Moran, Matthew M         | 7  | 6   | 67  | 0   | 0    | 0   | 37  | 11.2 | 55    | 8  | 10 | 302 | -    | -   | 37.8  | 3/25 | 2   | 0    | -  |
| Shaw, Alexander G        | 13 | 13  | 213 | 0   | 1    | 0   | 56  | 16.4 | -     | -  | -  | -   | -    | -   | -     | -    | 19  | 0    | -  |
| Tate, Kieran             | 14 | 14  | 178 | 6   | 0    | 0   | 28  | 22.3 | 174   | 33 | 38 | 569 | 1    | -   | 17.2  | 5/62 | 0   | 1    | -  |
| Toyer, Joshua I          | 3  | 1   | 0   | 0   | 0    | 0   | 0   | 0.0  | 18    | 3  | 6  | 54  | -    | -   | 18.0  | 1/9  | 0   | 0    | -  |
| Trevor-Jones, Ben        | 3  | 3   | 45  | 1   | 0    | 0   | 22  | 22.5 | 2     | 1  | 0  | 6   | -    | -   | 6.0   | 1/6  | 1   | 0    | -  |
| van der Merwe,<br>Daniel | 3  | 2   | 2   | 2   | 0    | 0   | 2   | -    | 26    | 2  | 6  | 94  | -    | -   | 47.0  | 2/46 | 0   | 0    | -  |
| Walker, Nicholas J       | 7  | 7   | 171 | 0   | 0    | 0   | 47  | 24.4 | -     | -  | -  | -   | -    | -   | -     | -    | 3   | 0    | -  |
| Walsh, Bennett J         | 3  | 4   | 18  | 0   | 0    | 0   | 10  | 4.5  | -     | -  | -  | -   | -    | -   | -     | -    | 1   | 0    | -  |
| Watts, Murray J          | 5  | 3   | 2   | 3   | 0    | 0   | 2   | -    | 28    | 1  | 4  | 122 | -    | -   | 122.0 | 1/22 | 1   | 0    | -  |
| Zannino, Oliver          | 1  | 1   | 6   | 0   | 0    | 0   | 6   | 6.0  | -     | -  | -  | -   | -    | -   | -     | -    | 5   | 0    | -  |

### **Third Grade Statistics**

|                     |    |     |     | BAT | ΓING |     |     |       |       |    |    | BOW | LING | i   |       |      | FIE | ELDI | NG |
|---------------------|----|-----|-----|-----|------|-----|-----|-------|-------|----|----|-----|------|-----|-------|------|-----|------|----|
| PLAYER              | М  | INN | AGG | NO  | 50   | 100 | HS  | AVG   | 0     | w  | М  | R   | 51   | 10M | AVG   | ВВ   | С   | RO   | ST |
| Arnott, Ed          | 7  | 5   | 32  | 1   | 0    | 0   | 12  | 8.00  | -     | -  | -  | -   | -    | -   | -     | -    | 17  | 3    | 1  |
| Clark, Henry        | 11 | 7   | 99  | 4   | 0    | 0   | 36  | 33.00 | 107.5 | 27 | 27 | 293 | 2    | -   | 10.85 | 6/28 | 6   | 0    | -  |
| Coelho, Liam        | 2  | 2   | 37  | 0   | 0    | 0   | 21  | 18.50 | -     | -  | -  | -   | -    | -   | -     | -    | 0   | 0    | -  |
| Craze, Nicky        | 8  | 8   | 170 | 1   | 1    | 0   | 76  | 24.29 | -     | -  | -  | -   | -    | -   | -     | -    | 4   | 0    | -  |
| Crowley, James D    | 3  | 3   | 51  | 1   | 0    | 0   | 41  | 25.50 | -     | -  | -  | -   | -    | -   | -     | -    | 6   | 0    | 2  |
| Danne, Ryan A       | 4  | 4   | 132 | 1   | 1    | 0   | 85  | 44.00 | 17.5  | 2  | 4  | 38  | -    | -   | 19.00 | 2/30 | 0   | 0    | -  |
| Dummer, Charlie     | 1  | 1   | 8   | 0   | 0    | 0   | 8   | 8.00  | -     | -  | -  | -   | -    | -   | -     | -    | 0   | 0    | -  |
| Fredriksson, Morris | 1  | -   | -   | -   | -    | -   | -   | -     | -     | -  | -  | -   | -    | -   | -     | -    | 0   | 0    | -  |
| Frost, Brodie       | 3  | 1   | 4   | 1   | 0    | 0   | 4   | -     | 18.3  | 6  | 1  | 89  | -    | -   | 14.83 | 4/42 | 0   | 0    | -  |
| Fullerton, Tom      | 6  | 6   | 194 | 1   | 0    | 1   | 124 | 38.80 | -     | -  | -  | -   | -    | -   | -     | -    | 2   | 0    | -  |
| Grant, Alasdair J   | 3  | 2   | 11  | 0   | 0    | 0   | 11  | 5.50  | 5     | 0  | 1  | 11  | -    | -   | -     | 0/11 | 0   | 0    | -  |
| Gwynne, Jackson     | 1  | -   | -   | -   | -    | -   | -   | -     | 5     | 1  | 0  | 24  | -    | -   | 24.00 | 1/24 | 0   | 0    | -  |
| Hazard, Andrew      | 12 | 8   | 130 | 1   | 0    | 0   | 29  | 18.57 | 86.4  | 8  | 19 | 233 | -    | -   | 29.13 | 2/6  | 2   | 0    | -  |
| Hill, Jack W        | 12 | 11  | 316 | 1   | 2    | 0   | 96  | 31.60 | 1     | 0  | 0  | 11  | -    | -   | -     | 0/11 | 3   | 0    | -  |
| Joseph, Joshua H    | 5  | 3   | 167 | 0   | 2    | 0   | 66  | 55.67 | 5     | 2  | 0  | 26  | -    | -   | 13.00 | 2/22 | 0   | 0    | -  |
| Lawson, Jack        | 11 | 3   | 31  | 1   | 0    | 0   | 27  | 15.50 | 91    | 14 | 7  | 398 | -    | -   | 28.43 | 4/23 | 2   | 0    | -  |
| Litchfield, Charles | 11 | 10  | 443 | 0   | 1    | 2   | 154 | 44.30 | 1     | 0  | 0  | 6   | -    | -   | -     | 0/6  | 3   | 0    | -  |
| Mitchell, Ben       | 8  | 7   | 161 | 1   | 0    | 0   | 47  | 26.83 | 43    | 11 | 5  | 159 | 1    | -   | 14.45 | 5/19 | 1   | 0    | -  |
| Moran, Matthew M    | 7  | 5   | 211 | 2   | 0    | 1   | 142 | 70.33 | 41    | 10 | 12 | 97  | -    | -   | 9.70  | 3/11 | 2   | 0    | -  |
| Powys, Matthew      | 3  | 2   | 55  | 0   | 0    | 0   | 40  | 27.50 | -     | -  | -  | -   | -    | -   | -     | -    | 1   | 0    | -  |
| Robinson, Michael   | 2  | 2   | 24  | 0   | 0    | 0   | 17  | 12.00 | -     | -  | -  | -   | -    | -   | -     | -    | 0   | 0    | -  |
| Toyer, Joshua I     | 8  | 5   | 75  | 2   | 0    | 0   | 30  | 25.00 | 97.4  | 17 | 19 | 281 | 2    | -   | 16.53 | 5/46 | 1   | 0    | -  |
| Walsh, Bennett J    | 10 | 9   | 365 | 4   | 2    | 1   | 125 | 73.00 | -     | -  | -  | -   | -    | -   | -     | -    | 4   | 0    | -  |
| Watts, Murray J     | 7  | 1   | 13  | 0   | 0    | 0   | 13  | 13.00 | 66.2  | 17 | 17 | 166 | 1    | -   | 9.76  | 6/22 | 1   | 0    | -  |
| Wood, Sam           | 7  | 4   | 21  | 0   | 0    | 0   | 17  | 5.25  | 95.4  | 18 | 24 | 264 | -    | -   | 14.67 | 4/56 | 5   | 0    | -  |
| Zannino, Oliver     | 3  | 3   | 106 | 1   | 1    | 0   | 56  | 53.00 | -     | -  | -  | -   | -    | -   | -     | -    | 6   | 0    | -  |

## **Fourth Grade Statistics**

|                          |    |     |     | BAT | ΓING |     |     |       |       |    |    | BOW | LING |     |       |      | FI | ELDI | NG |
|--------------------------|----|-----|-----|-----|------|-----|-----|-------|-------|----|----|-----|------|-----|-------|------|----|------|----|
| PLAYER                   | М  | INN | AGG | NO  | 50   | 100 | HS  | AVG   | 0     | w  | М  | R   | 51   | 10M | AVG   | вв   | С  | RO   | ST |
| Anandarajah, Sanjay      | 2  | 2   | 35  | 0   | 0    | 0   | 32  | 17.50 | 17    | 1  | 2  | 56  | -    | -   | 56.00 | 1/28 | 0  | 0    | -  |
| Ansell, Lewis            | 7  | 6   | 57  | 2   | 0    | 0   | 24  | 14.25 | 24    | 3  | 5  | 48  | -    | -   | 16.00 | 2/15 | 4  | 0    | -  |
| Arnott, Ed               | 2  | 3   | 28  | 0   | 0    | 0   | 18  | 9.33  | -     | -  | -  | -   | -    | -   | -     | -    | 5  | 0    | -  |
| Canagasingham,<br>Shehan | 4  | 1   | 2   | 1   | 0    | 0   | 2   | -     | 29    | 4  | 8  | 65  | -    | -   | 16.25 | 3/7  | 1  | 0    | -  |
| Coelho, Liam             | 13 | 13  | 338 | 1   | 1    | 0   | 94  | 28.17 | -     | -  | -  | -   | -    | -   | -     | -    | 6  | 1    | -  |
| Cowan, Ash               | 10 | 9   | 162 | 0   | 1    | 0   | 51  | 18.00 | -     | -  | -  | -   | -    | -   | -     | -    | 5  | 0    | -  |
| Craze, Nicky             | 2  | 1   | 23  | 0   | 0    | 0   | 23  | 23.00 | -     | -  | -  | -   | -    | -   | -     | -    | 1  | 0    | -  |
| Crowley, James D         | 2  | 2   | 49  | 1   | 0    | 0   | 45  | 49.00 | -     | -  | -  | -   | -    | -   | -     | -    | 2  | 0    | 2  |
| Dilley, Brayden          | 10 | 10  | 228 | 3   | 1    | 0   | 62  | 32.57 | -     | -  | -  | -   | -    | -   | -     | -    | 2  | 0    | -  |
| Dixit, Ashwin            | 1  | 1   | 6   | 0   | 0    | 0   | 6   | 6.00  | -     | -  | -  | -   | -    | -   | -     | -    | 0  | 0    | -  |
| Farrow, Hugh             | 1  | 1   | 14  | 0   | 0    | 0   | 14  | 14.00 | -     | -  | -  | -   | -    | -   | -     | -    | 0  | 0    | -  |
| Frost, Brodie            | 2  | 1   | 7   | 1   | 0    | 0   | 7   | -     | 34    | 5  | 9  | 104 | -    | -   | 20.80 | 3/47 | 4  | 0    | -  |
| Grant, Alasdair J        | 9  | 8   | 236 | 1   | 1    | 1   | 107 | 33.71 | 23    | 3  | 3  | 106 | -    | -   | 35.33 | 2/44 | 1  | 1    | -  |
| Greaves, Rex             | 15 | 11  | 132 | 4   | 1    | 0   | 57  | 18.86 | 157.3 | 30 | 32 | 460 | 1    | -   | 15.33 | 6/45 | 2  | 0    | -  |
| Gwynne, Jackson          | 7  | 3   | 55  | 1   | 0    | 0   | 32  | 27.50 | 56.1  | 8  | 7  | 210 | -    | -   | 26.25 | 3/28 | 1  | 1    | -  |
| Hazard, Andrew           | 2  | 1   | 70  | 0   | 1    | 0   | 70  | 70.00 | 18.5  | 4  | 5  | 55  | -    | -   | 13.75 | 3/31 | 2  | 0    | -  |
| Hennessy, Jack           | 1  | 1   | 1   | 0   | 0    | 0   | 1   | 1.00  | -     | -  | -  | -   | -    | -   | -     | -    | 2  | 1    | -  |
| Islam, Zohirul           | 2  | 1   | 7   | 0   | 0    | 0   | 7   | 7.00  | -     | -  | -  | -   | -    | -   | -     | -    | 0  | 0    | -  |
| Johns, Matthew           | 4  | 3   | 24  | 0   | 0    | 0   | 14  | 8.00  | 26    | 2  | 8  | 52  | -    | -   | 26.00 | 1/19 | 0  | 0    | -  |
| Joseph, Joshua H         | 3  | 3   | 220 | 0   | 1    | 1   | 103 | 73.33 | 15    | 3  | 1  | 50  | -    | -   | 16.67 | 2/35 | 0  | 1    | -  |
| Kayani, Brad-<br>(Osman) | 2  | 2   | 2   | 0   | 0    | 0   | 2   | 1.00  | -     | -  | -  | -   | -    | -   | -     | -    | 1  | 0    | -  |
| Lawson, Jack             | 2  | 1   | 1   | 0   | 0    | 0   | 1   | 1.00  | 3.5   | 2  | 0  | 22  | -    | -   | 11.00 | 2/2  | 0  | 0    | -  |
| Mitchell, Ben            | 1  | 1   | 22  | 0   | 0    | 0   | 22  | 22.00 | 8     | 3  | 1  | 24  | -    | -   | 8.00  | 3/24 | 0  | 0    | -  |
| Peek, Aidan M            | 4  | 2   | 4   | 0   | 0    | 0   | 4   | 2.00  | 33    | 4  | 9  | 75  | -    | -   | 18.75 | 2/9  | 2  | 0    | -  |
| Powys, Matthew           | 9  | 8   | 213 | 0   | 1    | 0   | 76  | 26.63 | -     | -  | -  | -   | -    | -   | -     | -    | 5  | 0    | -  |
| Rinka, Jazz              | 10 | 5   | 18  | 5   | 0    | 0   | 7   | -     | 73.4  | 15 | 14 | 256 | -    | -   | 17.07 | 4/24 | 6  | 0    | -  |
| Robinson, Michael        | 13 | 12  | 262 | 1   | 1    | 0   | 82  | 23.82 | 109.4 | 26 | 20 | 413 | -    | -   | 15.88 | 4/37 | 5  | 0    | -  |
| Saeed, Azhar             | 1  | 1   | 6   | 0   | 0    | 0   | 6   | 6.00  | -     | -  | -  | -   | -    | -   | -     | -    | 0  | 0    | -  |
| Shanahan, Maxim          | 1  | 1   | 17  | 0   | 0    | 0   | 17  | 17.00 | -     | -  | -  | -   | -    | -   | -     | -    | 1  | 0    | -  |
| van der Merwe,<br>Daniel | 3  | 2   | 10  | 1   | 0    | 0   | 10  | 10.00 | 35    | 4  | 14 | 90  | -    | -   | 22.50 | 2/13 | 0  | 0    | -  |
| Veitch, James            | 10 | 11  | 226 | 0   | 1    | 0   | 52  | 20.55 | 25    | 4  | 3  | 85  | -    | -   | 21.25 | 2/19 | 1  | 1    | -  |
| Wilkinson, Andrew M      | 1  | 2   | 5   | 1   | 0    | 0   | 4   | 5.00  | -     | -  | -  | -   | -    | -   | -     | -    | 3  | 0    | _  |
| Wilson, Lucas B          | 5  | 4   | 22  | 0   | 0    | 0   | 17  | 5.50  | -     | -  | -  | -   | -    | -   | -     | -    | 6  | 0    |    |
| Wood, Sam                | 4  | 2   | 90  | 0   | 1    | 0   | 52  | 45.00 | 38    | 7  | 8  | 124 | -    | -   | 17.71 | 3/47 | 2  | 0    |    |
| Zannino, Oliver          | 1  | 1   | 74  | 1   | 1    | 0   | 74  | -     | -     | -  | -  | -   | -    | -   | -     | -    | 3  | 0    | 1  |

### Fifth Grade Statistics

|                          |    |     |     | BAT | TING |     |     |       |       |    |    | BOW | LING |     |       |      | FIE | LDI | NG |
|--------------------------|----|-----|-----|-----|------|-----|-----|-------|-------|----|----|-----|------|-----|-------|------|-----|-----|----|
| PLAYER                   | М  | INN | AGG | NO  | 50   | 100 | HS  | AVG   | 0     | w  | М  | R   | 51   | 10M | AVG   | ВВ   | С   | RO  | ST |
| Anandarajah, Sanjay      | 2  | 2   | 54  | 0   | 0    | 0   | 40  | 27.00 | 9     | 3  | 0  | 37  | -    | -   | 12.33 | 2/24 | 1   | 0   | -  |
| Anderson, Lachlan        | 3  | 2   | 7   | 0   | 0    | 0   | 6   | 3.50  | 29    | 2  | 12 | 54  | -    | -   | 27.00 | 2/31 | 0   | 0   | -  |
| Ansell, Lewis            | 7  | 5   | 46  | 1   | 0    | 0   | 14  | 11.50 | 56    | 9  | 8  | 176 | -    | -   | 19.56 | 3/28 | 4   | 0   | -  |
| Barrett, Clancy          | 5  | 4   | 59  | 0   | 0    | 0   | 26  | 14.75 | -     | -  | -  | -   | -    | -   | -     | -    | 4   | 1   | -  |
| Cade, Greg               | 2  | 3   | 45  | 1   | 0    | 0   | 27  | 22.50 | -     | -  | -  | -   | -    | -   | -     | -    | 1   | 0   | -  |
| Cain, Henry              | 3  | 4   | 30  | 2   | 0    | 0   | 13  | 15.00 | 1     | 0  | 0  | 1   | -    | -   | -     | 0/1  | 0   | 0   | -  |
| Canagasingham,<br>Shehan | 7  | 3   | 17  | 2   | 0    | 0   | 8   | 17.00 | 84    | 21 | 26 | 227 | 2    | -   | 10.81 | 6/18 | 0   | 0   | -  |
| Crawford, Thomas         | 4  | 3   | 19  | 1   | 0    | 0   | 9   | 9.50  | 26    | 0  | 8  | 84  | -    | -   | -     | 0/7  | 0   | 0   | -  |
| Dixit, Ashwin            | 2  | 3   | 67  | 0   | 0    | 0   | 35  | 22.30 | 5     | 0  | 1  | 17  | -    | -   | -     | 0/17 | 0   | 0   | -  |
| Farrow, Hugh             | 5  | 5   | 188 | 0   | 1    | 0   | 85  | 37.60 | -     | -  | -  | -   | -    | -   | -     | -    | 1   | 0   | -  |
| Fredriksson, Morris      | 10 | 6   | 110 | 0   | 0    | 0   | 28  | 18.33 | -     | -  | -  | -   | -    | -   | -     | -    | 13  | 0   | 1  |
| Hennessy, Jack           | 3  | 3   | 30  | 1   | 0    | 0   | 30  | 15.00 | -     | -  | -  | -   | -    | -   | -     | -    | 0   | 0   | -  |
| Islam, Zohirul           | 10 | 10  | 199 | 1   | 1    | 0   | 64  | 22.11 | 58    | 7  | 17 | 180 | -    | -   | 25.71 | 2/28 | 1   | 0   | -  |
| Johns, Matthew           | 10 | 6   | 44  | 4   | 0    | 0   | 16  | 22.00 | 101.3 | 12 | 27 | 285 | 1    | -   | 23.75 | 5/28 | 1   | 0   | -  |
| Joshi, Rohan             | 3  | 3   | 28  | 1   | 0    | 0   | 19  | 14.00 | 2     | 0  | 0  | 11  | -    | -   | -     | 0/11 | 0   | 1   | -  |
| Kayani, Brad-<br>(Osman) | 9  | 9   | 193 | 1   | 2    | 0   | 74  | 24.13 | -     | -  | -  | -   | -    | -   | -     | -    | 10  | 0   | -  |
| Kirk, Oscar              | 1  | 1   | 8   | 0   | 0    | 0   | 8   | 8.00  | -     | -  | -  | -   | -    | -   | -     | -    | 0   | 0   | -  |
| Kirubanandan,<br>Ashwin  | 6  | 5   | 85  | 0   | 0    | 0   | 28  | 17.00 | 46.5  | 7  | 7  | 137 | -    | -   | 19.57 | 3/27 | 1   | 0   | -  |
| Miles, Murray            | 11 | 6   | 60  | 0   | 0    | 0   | 22  | 10.00 | 105   | 10 | 17 | 339 | -    | -   | 33.90 | 2/29 | 2   | 0   | -  |
| Peek, Aidan M            | 3  | 2   | 11  | 1   | 0    | 0   | 10  | 11.00 | 28.1  | 3  | 3  | 78  | -    | -   | 26.00 | 2/38 | 0   | 0   | -  |
| Rodrigues, Aryan         | 2  | 3   | 41  | 0   | 0    | 0   | 19  | 13.66 | 5     | 0  | 0  | 15  | -    | -   | -     | 0/15 | 0   | 0   | -  |
| Saeed, Azhar             | 8  | 7   | 236 | 0   | 1    | 1   | 117 | 33.71 | 2     | 0  | 0  | 8   | -    | -   | -     | 0/8  | 1   | 0   | -  |
| Shanahan, Maxim          | 7  | 5   | 128 | 2   | 1    | 0   | 56  | 42.67 | 61    | 12 | 13 | 195 | -    | -   | 16.25 | 3/27 | 1   | 0   | -  |
| Thompson, Chris          | 4  | 3   | 27  | 0   | 0    | 0   | 20  | 9.00  | 11    | 0  | 5  | 24  | -    | -   | -     | 0/6  | 0   | 0   | -  |
| Wilkinson, Andrew M      | 12 | 10  | 207 | 1   | 1    | 0   | 83  | 23.00 | 118.3 | 14 | 26 | 350 | -    | -   | 25.00 | 2/11 | 6   | 1   | -  |
| Wilson, Lucas B          | 1  | 1   | 67  | 0   | 1    | 0   | 67  | 67.00 | -     | -  | -  | -   | -    | -   | -     | -    | 0   | 0   | -  |

## Metropolitan Cup Statistics

|                           |    |     |     | BAT | ГING |     |    |        |       |    |    | BOW | LING |     |       |      | FIE | LDII | NG |
|---------------------------|----|-----|-----|-----|------|-----|----|--------|-------|----|----|-----|------|-----|-------|------|-----|------|----|
| PLAYER                    | М  | INN | AGG | NO  | 50   | 100 | HS | AVG    | 0     | w  | М  | R   | 51   | 10M | AVG   | вв   | С   | RO   | ST |
| Anandkumar, Karthik       | 1  | 1   | 2   | 1   | 0    | 0   | 2  | -      | 6     | 0  | 2  | 22  | -    | -   | -     | 0/22 | 1   | 1    | -  |
| Anderson, Lachlan         | 4  | 3   | 16  | 1   | 0    | 0   | 11 | 8.00   | 38    | 4  | 10 | 110 | -    | -   | 27.50 | 3/28 | 0   | 0    | -  |
| Arvind, Sudarshan         | 3  | 4   | 27  | 0   | 0    | 0   | 8  | 6.75   | 21    | 3  | 7  | 81  | -    | -   | 27.00 | 2/42 | 0   | 1    | -  |
| Barrett, Clancy           | 5  | 5   | 166 | 0   | 1    | 0   | 77 | 33.20  | 0.4   | 0  | 0  | 5   | -    | -   | -     | 0/5  | 3   | 1    | -  |
| Blayney, Ryan             | 9  | 10  | 108 | 0   | 0    | 0   | 38 | 10.80  | 2     | 0  | 0  | 15  | -    | -   | -     | 0/15 | 3   | 0    | -  |
| Boyes, Luke               | 1  | 1   | 3   | 0   | 0    | 0   | 3  | 3.00   | 6     | 0  | 0  | 13  | -    | -   | -     | 0/13 | 1   | 0    | -  |
| Cade, Greg                | 12 | 10  | 114 | 3   | 0    | 0   | 28 | 16.29  | -     | -  | -  | -   | -    | -   | -     | -    | 11  | 3    | 1  |
| Cain, Henry               | 8  | 8   | 143 | 1   | 1    | 0   | 71 | 20.43  | 2     | 1  | 0  | 11  | -    | -   | 11.00 | 1/11 | 3   | 0    | -  |
| Crawford, Thomas          | 8  | 6   | 38  | 3   | 0    | 0   | 15 | 12.67  | 86    | 9  | 15 | 272 | -    | -   | 30.22 | 3/13 | 2   | 1    | -  |
| Dixit, Ashwin             | 5  | 5   | 129 | 0   | 1    | 0   | 67 | 25.80  | 24    | 0  | 3  | 160 | -    | -   | -     | 0/15 | 0   | 2    | -  |
| Doshi, Malay              | 8  | 6   | 25  | 2   | 0    | 0   | 9  | 6.25   | 51    | 14 | 1  | 286 | 1    | -   | 20.43 | 5/42 | 1   | 0    | _  |
| Doshi, Samir              | 2  | 2   | 23  | 0   | 0    | 0   | 23 | 11.50  | 3     | 0  | 3  | 39  | -    | -   | -     | 0/39 | 1   | 0    | -  |
| Ghumman,<br>Muhammad      | 6  | 6   | 158 | 2   | 0    | 0   | 45 | 39.50  | 19    | 3  | 4  | 87  | -    | -   | 29.00 | 2/29 | 1   | 0    | -  |
| Giles, Raphael            | 5  | 5   | 151 | 0   | 1    | 0   | 81 | 30.20  | 9.3   | 0  | 1  | 46  | -    | -   | -     | 0/9  | 1   | 0    | -  |
| Gunesekera, Willis        | 2  | 2   | 11  | 0   | 0    | 0   | 9  | 5.50   | 10    | 1  | 3  | 33  | -    | -   | 33.00 | 1/16 | 1   | 0    | -  |
| Hathurusinghe,<br>Cullen  | 10 | 10  | 230 | 1   | 0    | 0   | 44 | 25.56  | 125.3 | 20 | 22 | 377 | 2    | 1   | 18.85 | 6/40 | 2   | 0    | -  |
| Hennessy, Jack            | 5  | 4   | 111 | 0   | 1    | 0   | 90 | 27.75  | 28    | 3  | 4  | 151 | -    | -   | 50.33 | 2/53 | 0   | 0    | -  |
| Johns, Luke               | 8  | 7   | 56  | 2   | 0    | 0   | 17 | 11.20  | 44    | 6  | 12 | 153 | -    | -   | 25.50 | 1/11 | 3   | 0    | -  |
| JOSHI, Rohan              | 3  | 3   | 30  | 0   | 0    | 0   | 28 | 10.00  | 18    | 0  | 3  | 80  | -    | -   | -     | 0/15 | 2   | 0    | -  |
| Kalogerou, Zachary        | 1  | 1   | 13  | 0   | 0    | 0   | 13 | 13.00  | 6     | 1  | 0  | 23  | -    | -   | 23.00 | 1/23 | 0   | 0    | -  |
| Karki, Navaraj            | 3  | 3   | 23  | 0   | 0    | 0   | 17 | 7.67   | -     | -  | -  | -   | -    | -   | -     | -    | 1   | 0    |    |
| Karuppiah, Anand          | 1  | 1   | 0   | 0   | 0    | 0   | 0  | 0.00   | -     | -  | -  | -   | -    | -   | -     | -    | 1   | 0    |    |
| Kathriarachchi,<br>Raveen | 12 | 11  | 116 | 1   | 0    | 0   | 41 | 11.60  | 3.2   | 0  | 0  | 45  | -    | -   | -     | 0/45 | 2   | 0    |    |
| Kirk, Oscar               | 3  | 3   | 52  | 0   | 1    | 0   | 52 | 17.33  | 26.2  | 3  | 5  | 123 | -    | -   | 41.00 | 2/37 | 1   | 0    |    |
| Kirubanandan,<br>Ashwin   | 1  | 1   | 18  | 0   | 0    | 0   | 18 | 18.00  | 5     | 2  | 0  | 5   | -    | -   | 2.50  | 2/5  | 0   | 0    |    |
| Mackinnon, Curtis         | 2  | 1   | 5   | 0   | 0    | 0   | 5  | 5.00   | 4.1   | 1  | 1  | 28  | -    | -   | 28.00 | 1/21 | 0   | 0    |    |
| Manners, Darcy            | 3  | 2   | 56  | 0   | 0    | 0   | 43 | 28.00  | 15    | 2  | 0  | 72  | -    | -   | 36.00 | 1/13 | 1   | 0    |    |
| Miles, Murray             | 1  | 1   | 32  | 0   | 0    | 0   | 32 | 32.00  | 16    | 3  | 4  | 31  | -    | -   | 10.33 | 3/16 | 0   | 0    |    |
| Miles, Russell            | 3  | 2   | 9   | 0   | 0    | 0   | 5  | 4.50   | 10    | 3  | 2  | 50  | -    | _   | 16.67 | 2/44 | 1   | 0    |    |
| Nand, Ronak               | 2  | 2   | 8   | 0   | 0    | 0   | 8  | 4.00   | -     | -  | -  | -   | -    | -   | -     | -    | 0   | 0    |    |
| Rodrigues, Aryan          | 3  | 3   | 114 | 2   | 1    | 0   | 66 | 114.00 | 13    | 0  | 2  | 36  | -    | -   | -     | 0/16 | 0   | 0    |    |
| Ross, Kobe                | 2  | 2   | 14  | 0   | 0    | 0   | 14 | 7.00   | -     | -  | -  | -   | -    | -   | -     | -    | 2   | 1    |    |
| Saeed, Azhar              | 3  | 3   | 101 | 1   | 1    | 0   | 92 | 50.50  | 40    | 4  | 8  | 137 | -    | -   | 34.25 | 2/62 | 0   | 0    |    |
| Shanahan, Maxim           | 1  | 2   | 12  | 0   | 0    | 0   | 10 | 6.00   | 10    | 0  | 3  | 29  | -    | -   | -     | 0/29 | 0   | 0    |    |
| Thompson, Chris           | 1  | 2   | 14  | 0   | 0    | 0   | 7  | 7.00   | 4     | 0  | 0  | 19  | -    | _   | -     | 0/19 | 0   | 0    |    |
| Wilkinson, Andrew M       | 1  | 1   | 0   | 0   | 0    | 0   | 0  | 0.00   | 28.5  | 7  | 8  | 68  | 1    | -   | 9.71  | 7/53 | 0   | 0    |    |
| Wilson, Lucas B           | 1  | 1   | 12  | 0   | 0    | 0   | 12 | 12.00  | -     | -  | -  | -   | -    | -   | -     | -    | 0   | 0    |    |

### Poidevin-Gray Shield Statistics

|                     |   |     |     | BAT | ΓING |     |    |       |      |    |   | BOW | LING | i   |       |      | FIE | ELDII | NG |
|---------------------|---|-----|-----|-----|------|-----|----|-------|------|----|---|-----|------|-----|-------|------|-----|-------|----|
| PLAYER              | М | INN | AGG | NO  | 50   | 100 | HS | AVG   | 0    | w  | М | R   | 51   | 10M | AVG   | вв   | С   | RO    | ST |
| Ansell, Lewis       | 3 | 2   | 25  | 2   | 0    | 0   | 20 | -     | -    | -  | - | -   | -    | -   | -     | -    | 0   | 0     | -  |
| Cassell, Charlie    | 6 | 5   | 31  | 0   | 0    | 0   | 12 | 6.20  | 46   | 13 | 4 | 169 | -    | -   | 13.00 | 4/17 | 1   | 0     | -  |
| Dilley, Brayden     | 1 | 1   | 6   | 0   | 0    | 0   | 6  | 6.00  | -    | -  | - | -   | -    | -   | -     | -    | 0   | 0     | -  |
| Dummer, Charlie     | 6 | 6   | 226 | 0   | 2    | 0   | 77 | 37.67 | -    | -  | - | -   | -    | -   | -     | -    | 0   | 0     | -  |
| Fredriksson, Morris | 2 | 2   | 4   | 1   | 0    | 0   | 3  | 4.00  | -    | -  | - | -   | -    | -   | -     | -    | 1   | 0     | 1  |
| Greaves, Rex        | 6 | 4   | 8   | 2   | 0    | 0   | 7  | 4.00  | 28   | 3  | 2 | 128 | -    | -   | 42.67 | 2/24 | 1   | 1     | -  |
| Gwynne, Jackson     | 2 | 1   | 5   | 0   | 0    | 0   | 5  | 5.00  | 10.3 | 4  | 0 | 58  | -    | -   | 14.50 | 3/42 | 1   | 0     | -  |
| Lawson, Jack        | 5 | 5   | 31  | 1   | 0    | 0   | 13 | 7.75  | 15   | 0  | 0 | 58  | -    | -   | -     | 0/10 | 2   | 0     | -  |
| Masojada, William   | 6 | 5   | 84  | 1   | 0    | 0   | 33 | 21.00 | 31   | 7  | 4 | 133 | -    | -   | 19.00 | 3/30 | 1   | 0     | -  |
| McElduff, Ryan      | 6 | 6   | 151 | 0   | 0    | 0   | 46 | 25.17 | 29   | 5  | 1 | 124 | -    | -   | 24.80 | 2/23 | 3   | 0     | -  |
| Mitchell, Ben       | 5 | 4   | 81  | 0   | 0    | 0   | 31 | 20.25 | 35   | 7  | 2 | 170 | -    | -   | 24.29 | 3/53 | 0   | 0     | -  |
| Moran, Matthew M    | 6 | 6   | 243 | 2   | 3    | 0   | 77 | 60.75 | 23.4 | 7  | 0 | 125 | -    | -   | 17.86 | 4/32 | 1   | 2     | -  |
| Rinka, Jazz         | 2 | 1   | 1   | 1   | 0    | 0   | 1  | -     | 7    | 0  | 0 | 41  | -    | -   | -     | 0/41 | 1   | 0     | -  |
| Robinson, Michael   | 3 | 2   | 13  | 0   | 0    | 0   | 10 | 6.50  | 2    | 0  | 0 | 16  | -    | -   | -     | 0/16 | 0   | 0     | -  |
| Thompson, Chris     | 1 | 1   | 1   | 0   | 0    | 0   | 1  | 1.00  | -    | -  | - | -   | -    | -   | -     | -    | 0   | 0     | -  |
| Wilson, Lucas B     | 4 | 3   | 8   | 1   | 0    | 0   | 5  | 4.00  | -    | -  | - | -   | -    | -   | -     | -    | 0   | 0     | -  |
| Zannino, Oliver     | 3 | 2   | 23  | 0   | 0    | 0   | 18 | 11.50 | -    | -  | - | -   | -    | -   | -     | -    | 5   | 0     | -  |

### A.W. Green Shield Statistics

|                    |   |     |     | BAT | ΓING |     |    |       |      |   |   | BOW | LING | i   |        |      | FII | ELDII | NG |
|--------------------|---|-----|-----|-----|------|-----|----|-------|------|---|---|-----|------|-----|--------|------|-----|-------|----|
| PLAYER             | М | INN | AGG | NO  | 50   | 100 | HS | AVG   | 0    | w | М | R   | 51   | 10M | AVG    | вв   | С   | RO    | ST |
| Boyes, Luke        | 7 | 7   | 137 | 0   | 0    | 0   | 46 | 19.57 | -    | - | - | -   | -    | -   | -      | -    | 7   | 1     | 2  |
| Cruickshank, Kyal  | 6 | 5   | 38  | 1   | 0    | 0   | 16 | 9.50  | 28   | 5 | 1 | 156 | -    | -   | 31.20  | 3/12 | 1   | 1     | -  |
| Dixit, Ashwin      | 2 | 2   | 0   | 0   | 0    | 0   | 0  | 0.00  | -    | - | - | -   | -    | -   | -      | -    | 0   | 0     | -  |
| Giles, Raphael     | 5 | 2   | 12  | 1   | 0    | 0   | 11 | 12.00 | 13   | 0 | 0 | 79  | -    | -   | -      | 0/14 | 0   | 0     | -  |
| Hartcliff, Owen    | 6 | 6   | 32  | 0   | 0    | 0   | 12 | 5.33  | 3    | 0 | 0 | 12  | -    | -   | -      | 0/12 | 1   | 0     | -  |
| Johns, Luke        | 7 | 6   | 41  | 0   | 0    | 0   | 21 | 6.83  | 9    | 1 | 0 | 63  | -    | -   | 63.00  | 1/7  | 4   | 0     | -  |
| Lath, Avikshit     | 6 | 6   | 117 | 0   | 1    | 0   | 57 | 19.50 | 43.5 | 6 | 1 | 198 | -    | -   | 33.00  | 3/40 | 1   | 2     | -  |
| Mackinnon, Curtis  | 7 | 7   | 47  | 0   | 0    | 0   | 24 | 6.71  | 32   | 8 | 2 | 132 | -    | -   | 16.50  | 3/29 | 1   | 0     | -  |
| Mann, Gurkeerat    | 4 | 4   | 32  | 0   | 0    | 0   | 12 | 8.00  | -    | - | - | -   | -    | -   | -      | -    | 0   | 0     | -  |
| Manners, Darcy     | 7 | 7   | 56  | 3   | 0    | 0   | 17 | 14.00 | 36   | 4 | 0 | 223 | -    | -   | 55.75  | 2/66 | 1   | 0     | -  |
| Reid, Lachlan      | 7 | 7   | 95  | 0   | 0    | 0   | 28 | 13.57 | 26   | 1 | 2 | 115 | -    | -   | 115.00 | 1/10 | 4   | 0     | -  |
| Rodrigues, Aryan   | 2 | 1   | 11  | 1   | 0    | 0   | 11 | -     | 7    | 0 | 0 | 38  | -    | -   | -      | 0/9  | 0   | 0     | -  |
| Sharma, Kartik     | 6 | 6   | 42  | 3   | 0    | 0   | 12 | 14.00 | 41   | 5 | 3 | 168 | -    | -   | 33.60  | 2/29 | 1   | 0     | -  |
| Sureshkumar, Eesan | 3 | 3   | 13  | 0   | 0    | 0   | 13 | 4.33  | -    | - | - | -   | -    | -   | -      | -    | 0   | 0     | -  |
| Watson, Willoughby | 7 | 7   | 94  | 0   | 0    | 0   | 22 | 13.43 | 38   | 7 | 3 | 130 | -    | -   | 18.57  | 2/18 | 1   | 0     | -  |

## Awards and Trophies 2019–2020 Season

#### J. M. Taylor Award

**Batting Average** 

**HAYDEN KERR - 53.81 (861 RUNS)** 

#### H. O. Rock Award

**Batting Aggregate** 

LIAM ROBERTSON - 936 Runs

#### **James Rodgers Award**

**Bowling Average** 

SHEHAN CANAGASINGHAM 11.31 (22 wickets)

#### Michael O'Sullivan Award

**Bowling Aggregate** 

**DUGALD HOLLOWAY - 46 Wickets** 

#### **Eric McElhone Award**

1st Grade Fielding

TIM CUMMINS (36 catches & 4 stumping's)

#### **Daniel Ward Award**

Lower Grades Fielding

JAMES VEITCH

#### **Ray Eastcott Award**

Best All-rounder

**HAYDEN KERR** 

#### **Dr Jim L'Estrange Award**

Undergraduate MVP

**DUGALD HOLLAWAY** 

#### Sydney Uni Sport & Fitness

**Scholarship Award** 

RYAN MCELDUFF

#### **Alan Crompton Award**

Green Shield MVP

**LACHLAN REID** 

#### **Brian Hickey Award**

Poidevin-Gray Shield MVP

**CHARLIE CASSELL** 

#### **FDC Construction & Fitout Award**

Twenty20 MVP

**HAYDEN KERR** 

#### I. E. Fisher Award

First Grade MVP

**HAYDEN KERR** 

#### **Tom Garrett Award**

Club Best and Fairest

**HAYDEN KERR** 

#### **John Lamble Award**

**Outstanding Captaincy** 

LIAM ROBERTSON / HENRY CLARK

#### **Captain John Morris Award**

Most Valuable Club person

TOM FULLERTON

#### **Thomas Kierath Award**

The Ideal Teammate

**JOSH TOYER** 

# Representative Players and Scholarship Holders 2019/20

#### **Representative Players**

- NCR Larkin NSW, Melbourne Stars
- **D Malone** NSW Metropolitan
- J Kershaw
  ACT/NSW Country
- H Kerr
   NSW, Sydney Sixers, ACT/NSW Country
- B Mitchell
   ACT/NSW Country
- **J Gwynne** NSW Country U19's

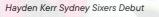


| ELITE ATHLETE PROGRAM - 1 July 2019 to 30 June 2020 |
|---|
| SCHOLARSHIP   |
| N. Craze  |
| C. Cassell  |
| C. Dummer   |
| V. George   |
| A. Hazard   |
| D. Holloway   |
| H. Kerr   |
| C. Litchfield                                       |
| D. Malone   |
| W. Masojada   |
| R. McElduff   |
| M. Moran  |



Hayden Kerr receives his Sixers Cap







Nick Larkin dominant for the NSW Blues



Nick Larkin congratulated by Glen Maxwel on reaching 50



## Lions Report

## FOR THE LIONS, THIS WAS A SEASON THAT NEVER QUITE GOT GOING, AND ENDED UP FIZZLING OUT BADLY.

20 fixtures were set at the start of the season. By Xmas we had played 8, for 4 wins and 4 losses, with 2 games lost to washout/ forfeit. After New Year, we had a big win in early January, and then saw every other fixture washed out or otherwise lost for reasons that included smoke and extreme heat, and finally the Covid–19 pandemic.

So, in summary, 5 wins, 4 losses, and 11 games not played.

For those who do not know, the Lions play in the City & Suburban (or C&S) competition, which has been played since 1903, with Sydney Uni one of the foundation clubs. All games are 35 overs per side, played on turf over one afternoon. In recent years the Lions have had a mix of SUCC stalwarts bringing the experience, current students bringing some youth and energy, guys from the SUCC 5ths and 6ths, and various friends who love their cricket.

The season started promisingly, with the side keen to get going after not losing a game after New Year the previous season. Our first game saw an exciting win against Cranbrook Old Boys. Lions batted first and recovered from 3–13 to get to 8–157 on the back of 76 from Lewis Smith. A strong bowling and fielding display saw us dismiss the opposition for 152 in their last over, with Tom Aitken taking 5–37, well supported by new player Rob Nettle (1–21) and Mo Ghumman (2–12). Next game was another win against private school old boys, this time at Barker College, featuring high scoring. We batted second and chased down 225 with an over to spare, with excellent contributions from Lewis Beard (38), Mo Ghumman (44), Will Sammuri (79\*) and Al Yap (27\*).

But then the Lions crashed back to earth, towelled up by Beavers at Goddard Oval, with Beavers passing our score of 140 with only 1 wicket down and plenty of overs to spare. That was followed by a disappointing loss to Rangers, all out for 125 chasing a modest 136, with new boy Anthony Carroll (43) top scoring against his former club.

Lions returned to winning ways against St George Vets at Goddard Park. St George Vets posted a competitive 176 from their 35 overs. Then we saw SUCC stalwart Phil Logan opening the batting and wind back the clock with 56 at better than a run a ball, including a decent partnership with Ronak Nand, a young man at the other end of his SUCC journey. Phil's half century meant Lions were well placed to chase down the St George total,

which we did with late innings contributions from Carroll (37\*) and Rohit Chintala (26, after earlier taking 4 wickets late in the St George innings).

After a forfeit which meant we missed a week, Lions then faced Nondescripts in a game in which a win would see us through to the Jack Pace shield knockout stage (this is the competitive part of the C&S season, with the top 8 teams determined by results in certain games before Xmas, and those 8 sides then playing QF, SF and potentially a final after New Year). Playing on a dry and crumbly wicket at Reg Bartley Oval, and up against a decent attack, Lions could only manage 9-131, with Lewis Beard (27), Anthony Carroll (19) and Arsalan Anees (20) contributing before a last wicket unbeaten partnership of about 25 between Rob Turnbull and Brad Koch got us some respectability. After Nondescripts cruised to 0-50, Captain Croft swapped his mediums for off spin on the crumbly wicket, and took 2 wickets in two balls. Then Paul Moorhouse took 2 wickets with off spin, then another wicket and 'Nondos' were suddenly 5-67 and it was game on. Al 'Smokey' Yap was freed from his wicketkeeping duties so that he could provide some more off spin, and also took 2 wickets. Nondescripts were now 8-103, needing 29 runs from 8 overs on the difficult wicket. What came next is hard to describe, and was also frustrating. The two batsmen were the Nondescripts guick bowlers, Khan and Bakti, and both were young and fit. Both looked like they could bat a bit, but their running was something else, attempting singles with almost every ball, one or the other of them often running half-way and turning back, and all the while shouting at each other in Urdu. Plus lots of mid-pitch conversations between balls. Those boys were excited as only Pakistani cricketers in a tight situation can be! We should have run them out at least twice, but didn't. By the start of the 34th over they had brought the scores level. Opening bowler Rob 'Big turns' Turnbull came on for an over of left arm finger spin, and got the breakthrough (and a maiden to boot). So the last over started with Khan on strike needing one run to win, and with Lions needing a wicket to tie. Unfortunately, after a few dots balls and pressure building, it wasn't to be. That was one game that got away.

That was followed by a good win against Hunters Hill, where Lions held HH to 8–148, with spin twins Al Hunter and Paul Moorhouse each taking 3 wickets and Rob Turnbull the incredible figures of 5 overs, O–1. Lions chased those runs down comfortably, with openers Mo Ghumman (90) and John Wright (38\*) putting on 137.

We had one more chance to make the knockout stage of the Jack Pace shield, our game v Cricketers Club at Camperdown. However, we failed to keep a strong CC batting side to a reasonable score, and they posted 6/225 from their 35 overs on a good batting strip. In reply Mo Ghumman (56) got us going while wickets fell at the other end, and then Tim Croft (40) and Anthony Carroll (26) gave the Lions some hope with a 65 run partnership in quick time. But both of them were run out in consecutive overs and notwithstanding a few late sixes hit by Tom Aitken (26), the total was just too big to chase. Lions all out for 203 in the final over. Our JPS ship had sailed for the season.

In early January Lions took on Paddington, bolstered by a few members of the Riverview School first XI (thanks James Rodgers). It turned out to be our biggest win of the season. Lions batted first on a really hot day (40c +), with one of the Riverview boys, Zac Kalogerou, being simply too good for the Paddo attack and carrying his bat for 128\*. Zac was well supported by Mo Ghumman (36), and one of his Riverview mates Harri-Lee Young (36). Lions finished with 4/255; not much fun for the Paddo boys on such a hot day. Paddington were dismissed for 97, with another Riverview player, Tom Easy, starring with 3–8.

And that turned out to be our final game for the season, as Sydney's smoke and then bad weather, and finally Covid-19, combined to dud us of game after game through February and March.

So, a frustrating season, but there were a some good wins and close games, some strong team performances, and a few standout individual performances. As usual, the Lions enjoyed their cricket in the competitive yet social competition that is C & S cricket.

Thanks to everyone who turned out for the Lions this season gone, and to Tim Croft and Al Yap for sharing captaincy and organising duties at various times during the season. Also thanks to Greg Cade, who helped with players from the SUCC ranks. Many thanks also to SUCC and Colin Robertson, for arranging kit for us and allowing us to use the Uni nets on Thursday evenings. Here's to more games in 2020/21! And anyone who thinks they might like a game with the Lions in the coming season is very welcome to call me on 0425 266 133, or Tim Croft on 0414 520 842.

#### **Paul Moorhouse**

## UWCC President Report

NO CLUB CAN HAVE SUCCESS WITHOUT THE SUPPORT AND COMMITMENT OF A STRONG COMMITTEE. I WOULD LIKE TO THANK ALL THIS SEASONS COMMITTEE MEMBERS. A LOT OF THE HOURS AND WORK THAT IS PUT IN BY EACH AND EVERY MEMBER OF THE UWCC COMMITTEE GOES UNNOTICED. DURING THE SEASON THE DEMANDS PLACED ON THE COMMITTEE IS HIGH BUT NOT ONCE DID ANYONE STEP DOWN OR SHIRK FROM THEIR RESPONSIBILITY.

- Secretary Nikki Pitkethley Communications and Social Media Subcommittee.
- Treasurer Peter Robinson Grant and Funding Applications, Trophy Subcommittees.
- Vice President Georgia Lomis Futeran Communications and Social Media Subcommittee and University of Sydney Student Representative.
- Vice President Taylor Ling Uniforms and Equipment, Sponsorship Subcommittee.
- Erica James Statistics, mycricket support and meet and greet new members Subcommittee. Ed Muston
   – Grounds and Nets Subcommittee.
- John Sheppard Sponsorship Subcommittee.
- Amber Blanchard Photography Subcommittee and UNSW Student Representative Bernice Harpley – Social Subcommittee.

The 2019/20 season was probably the hardest season Womens Premier Cricket has faced in a long time with Bush fires meaning many games had to be cancelled in January and February then COVID 19 in March April meant more cancelled games – including finals series.

In 2019/2020 UWCC fielded teams in all grades including the continued new team to the competition U15's. We had returning players and a fair few new faces joining the Club, which is always lovely to see. Including 2 British players Bess Heath and Sophie Munro, who were tremendous additions to First Grade (especially when representative duties meant a lot of our First Graders were unable to play Club games). As UWCC now has a MOU for overseas players which asks these players to commit to assisting with training and developing our junior players – both

Bess and Sophie did this with great success. UWCC First Grade won the T20 competition well done girls, and made it to the Limited overs Finals – which unfortunately was not played due to COVID 19. Third Grade also made it to the T20 semi-final, but were beaten on the day.

We saw some changes to the coaching staff this season.

Darren Smith had provided an amazing injection into the Club for the last 3 seasons and put us in a new space in terms of leadership and coaching, for which we are forever grateful. It was decided at the Executive level that a new direction for coaching was needed in 2019/20 going forward. The position of Director of Cricket was advertised and after interviews took place Tim Carter was awarded the position. The new role meant that not only was Tim in charge of Coaching but also his role included actively directing the Club. Tim has done an outstanding job in this newly created position. As always with change there is some hurdles to over come with players and parents used to the old way of doing things. Whilst Tim had a few issues with which to deal he, with Nikki's support as Secretary really managed some challenging situations. I am incredibly grateful for the professionalism this change has been managed especially by Tim and Nikki.

Tim, being a CNSW Academy Coach is very useful to have on the Club as he understands the operational issues at CNSW and has contacts to deal with issues as needed. He also has an insight into the demands of the Elite Pathway players, which is very useful.

Tim recruited Mitch Caldwell (a CNSW Regional Coach and player batter/keeper) and Mitch has been a wonderful addition to the coaching staff.

Jarrod continued to coach the Brewer Shield Team, which was fabulous.

It is always an issue being able to find (and pay) coaches. Tim wanted to avoid parents as coaches where possible (Jarrod has been a coach with UWCC for 3 years and doing a great job, so exception made here), and also wanted to ensure the standard of coaching was of a quality to coach Premier cricket teams.

Tim, with Alex and my assistance has worked with CNSW staff (Sean Mantle and Ben Levitt) and Girls Development Manager /Sixers Samad Shaik to try and establish a pathway for Junior Girls who want to play in Women's Grade Competition. We hope to continue this work in the coming season.

Our successes on and off the field kept us balanced and our community feel continued to grow and an additional emphasis on asking players to take a more committed approach to cricket. Tim's mantra has been "I want to help you be the best cricketer you want to be ". We had a number of players representing at higher levels throughout the season at underage championships, National League, Big Bash and Australian levels. We also had a number of players involved in Cricket NSW Academy squads. Congratulations to those players on their successes. It is always a highlight for us all when you are able to get back to the club and play or coach.

### **UWCC Representative Players 2019/20 Season**

UWCC has a lot of players playing cricket at representative levels.

- Alex Blackwell WBBL Sydney Thunder Squad.
- Carly Leeson WBBL Melbourne Renegades, ACT Meteors WNCL Squad.
- Stella Campbell WBBL Sydney Sixers Squad, NSW
  Breakers WNCL Squad, NSW Metro Team U18s National
  Championships, Sydney North Team (CHS Carnival) NSW
  All Schools Carnival and names in All Schools Merit team.
- Maddy Darke WBBL Sydney Sixers Squad, NSW Breakers WNCL Squad, Australia A Women's Squad (Ashes Tour UK).
- Olivia Porter NSW Metro Team U18s National Championships, , CCC (NSW All Schools Carnival), CNSW Transition Squad.
- Rachel Trenaman WBBL Sydney Thunder Squad, NSW Breakers WNCL Squad, Australia A Womens Squad (Ashes Tour UK).
- Jade Allen NSW/ACT Country U18 squad, NSW All Schools Carnival (CHS 1 team).
- Lara Graham NSW/ACT Country U18 squad, NSW All Schools Carnival (CHS 1 team).
- Sarah Brine -Sydney East team (CHS Carnival).
- Frankie Nicklin CA U18 Championships, NSW Metro U15 Team National Championships, U15 CNSW Academy Squad, CIS (NSW All Schools Carnival).
- Aarya Shipurkar U17 CNSW Academy Squad.
- Bianca Lozell U14 CNSW Academy Squad.
- Charlotte Moss (U14 CNSW Academy Squad).

I'd like to acknowledge the support of Sydney University Sport and Fitness and UNSW sport who have provided us with facilities and guidance throughout the season. We are continuing to work with both Universities to ensure that we are all on the same page with our common goal of making UWCC strong and sustainable. I would like to thank FDC Construction for their support for Women's (and Men's) cricket at Sydney Uni.

We had several successful events throughout the season including; Season launch and Christmas Party Unfortunately the Bush Fires of January and February drastically impacted Women's Grade Cricket – both being able to play and able to run Pink Stumps Days this season

Thank you to all team managers and team captains for your ongoing support throughout this season. Without your efforts on and off the field week in and week out it would have made the running of the club a lot more difficult. Thank you to all the players. Despite their being times throughout the season where it was difficult to fill teams, it was great to see that family spirit come through with many players putting their hands up to help.

On closing I would like to give a special thank you to Peter Robinson as he steps down from UWCC committee in 2020/21 after 5 very solid seasons of contribution. Peter has been a tremendous sounding board for me over the last 4 seasons and I have always valued his professional advice and input. On the committee he has been responsible for applying and receiving many grants each year from CNSW and CA. The money we have received from these grants has definitely contributed to keeping UWCC viable and able to afford paying coaches, balls and subsidizing social events. Pete has also been trouble-shooter for mycricket issues faced by managers and captains, and also organized trophies to be collected and engraved ready for Presentation Nights. In addition to this Pete has scored every game he has attended (and even gone to some 3rd grade games to help them out scoring) and managed for at least 3 years.

Peter's contributions on the committee will definitely be missed next season we hope he continues to manage/score on games days next season.

Lisa Darke
UWCC PRESIDENT





# Would you be happy with 99 not out? Neither would we.

At FDC we are about quality, teamwork and getting the job done right. We are experts in construction, fitout, refurbishment and building services, with national strength and a local focus.

FDC is the principal partner and proud supporter of the Sydney University Cricket Club.

fdcbuilding.com.au

We are always looking for talented people to join our team. From graduates to experienced leaders we would love to hear from you.



careers@fdcbuilding.com.au

### **Obituaries**

#### **John Solomon**

15TH October 1937 - 16th March 2020

1st Grade Cap # 382

John Solomon, one of Sydney University's finest all-round sportsmen of the post-war period, died at the age of 90 on 16 March 2020.

Mr Solomon, who was born on 15 October 1929, entered Sydney University after attending Scots College, where he had made a reputation as an outstanding Rugby Union player and an excellent cricketer. He enjoyed three seasons in the Scots 1st XI, becoming its captain, a very consistent and aggressive middle-order batsman, and a nimble wicketkeeper. He played in the GPS 1st XI for two seasons (alongside the future Test batsman Jim Burke).

After Solomon entered Sydney University in 1948, his Rugby developed rapidly. He made his first Rugby appearances for New South Wales and Australia before his twentieth birthday. He won his first cap against New Zealand Maori in Sydney in June 1949. Despite the demands of his medical studies, Mr Solomon was awarded Blues for Rugby in four successive years - 1948 to 1951 - and went on to represent Australia in 14 Rugby Union Tests between 1949 and 1953.

Solomon was fast and versatile: in his first three Tests, he played in three different positions (wing, fly half and centre). In his second Test, against the All Blacks in Auckland in September 1949, he scored a try in Australia's 16-9 victory. His team-mates on that occasion included Rex Mossop (a double international who later became better known as a commentator): Nick Shehadie (later Lord Mayor of Sydney); and Dave Brockhoff (his old Scots team-mate, and a future Wallaby coach who also played cricket for Sydney University). He was still an undergraduate when he was named captain of the Australian team that played Fiji in 1952, and he led the side on eight occasions. Towards the end of his international career, he was Australia's captain when the Wallabies earned a rare 18-14 victory over South Africa in Cape Town in 1953 - South Africa's first home defeat in 15 years. Solomon's impact on that game was so significant that the South African forwards chaired him from the field at full time. He made 19 appearances for New South Wales before his representative career was ended by a shoulder injury. In 2016, he was inducted into the Australian Rugby Hall of Fame.

Solomon's cricket took third place to his studies and Rugby, but he was a gifted player who - when available - illuminated University's teams in the early 1950s. After first appearing for the club in 1948, he made his First Grade' debut in December 1951, becoming First Grade cap 382. He was an aggressive batsman, and exceptional fieldsman - usually at slip, although he sometimes filled in as wicketkeeper. Between 1951 and 1955, he scored 537 runs at 22.37, at a time when pitches were uncovered, Test bowlers played Grade cricket regularly, and average scores were much lower than they are today. His highest First Grade score was 53 against Gordon in 1952–53, made in only 48 minutes with seven 4s (he was caught

from the bowling of left-arm spinner Ken Eastwood, who was to play his only Test 18 years later). One of his team-mates in University's First Grade side was Saxon White, who also became a doctor and an Australian Rugby representative. Solomon scored over 1000 runs in all grades and his highest score for the club was 96 against Paddington in Second Grade in 1948–49. His teammates remember him as a gifted cricketer and outstanding team man.

John Solomon enjoyed a lengthy career as an obstetrician and gynaecologist, during which he estimated that he delivered more than 7000 babies.

The club honours a remarkable life and extends its condolences to Mr Solomon's family, especially his son Michael and daughters Caroline, Virginia and Georgina.





## Obituaries recorded in previous Annual Reports (from 1969)

- Harry Carson Abbott 2008–09
- Victor Ainsworth 2006–07
- Col Alderdice 2002–03
- Richard Allen 1998–99
- Dr Bernie Amos 2004-05
- Dr John Anderson 1977–78
- Judge Kenneth Asprey 1993–94
- William Astridge 2002–03
- Ken Bangs 2002-2003
- Judge Dick Barbour 2005-06
- 'Mick' Bardsley 1983–84
- Peter Barnes 2004-05
- Peter Beale 2018-19
- Richard Beard 2009–2010
- Dr. Helen Beh 2011–12
- Rev. Peter Bennie 2002-03
- Sir Hermann Black 1989–90
- Emer Prof Ralph Blackett AO 2008-09
- Doug Blazey 2015–16
- Phil Blazey 2017–18
- Sir Nigel Bowen 1994-95
- Prof. Gavin Brown AO 2010–11
- Dr. Mark Burgess 2012-13
- Bruce Burraston 1998-99
- Dr Walter Calov 1989-90
- Miss Jessie Campling 2001-02
- Dr Don Carney 1985–86
- Austin Chapman 2011–12
- John Chapman AM 2010–11
- David Clarke AO 2010–11
- Dr John Clouston 2006–07
- Dr Tom Clouston 1961–62
- Emer. Prof. David Cockayne 2010–11
- Bill Cole 1996–97
- George Cole 2010–11
- John Cope 2018–19

- Prof. John Coppleson 2016–17
- Norman Corkhill 1998–99
- Rav Coxhead 1982–83
- Bob Cristofani 2002-03
- Colin Crichton-Smith 1984–85
- Mrs Leila Crompton 1999–2000
- Alan Ritchie Cumming-Thom 2006-07
- Dr Alistair Cumming-Thom 2003-04
- Athol Davis 1994–95
- David de Carvalho 1994-95
- Sonny de Carvalho 2010–11
- John Dettmann 1997–98
- Camille Dezarnaulds Snr 1999–2000
- William Allan Dick AO 2003-04
- David Dickins 2002-03
- Ronald Arthur Dubedat 2008–09
- Joseph Duggan 2005-06
- Dr Roger Dunlop 2012–13
- Prof. A.J. Dunstan 1999-2000
- Dr Brian Dwyer 2005-06
- Ray Eastcott 1991–92
- Anthony Edgar 2017–18
- , , ,
- Dr Helen Emery 1991–92
- Neville Emery 1991–92
- John Emmett 1994-95
- Norman Falk 1996–97
- Frank Farrar jnr 1985-86
- Fr. Wally Fingleton 2011–12
- Dr Peter Finley 1993–94
- John Foord 2007–08
- Dr David Fox 2013–14
- Peter Gannon 2010–11
- Dr Alban Gee 1985-86
- Hugh Giblin 1996–97
- Prof. William Gissane 1980–81
- Gerry Gleeson 2017–18

- Peter Glenday 1988–89
- Judge David Godfrey-Smith 2001-02
- Rea Gostellow 1984-85
- Joe Goncalves 1982–83
- Brig. Phillip Greville 2010-11
- Ronald Grimble 2018–19
- Peter Hall 1994–95
- Sir George Halliday 1987–88
- Mrs Gladys Hamblin 1996-97
- Dr. Brian Hanley 2012–13
- David Hanlin 2001–02
- Greg Hammer 2001-02
- Frank Hampshire 1989–90
- W.E.P. Harris 1996-97
- Dr Brian Hartnett 2006-07
- Francis Hayes 1999-2000
- Justice Michael Helsham 2002-03
- Bill Hickey 1989–90
- Dr Jim Hogg 1976–77
- Dr David Howell 2017–18
- John Richard Hunt 2006-07
- Sir Lincoln Hynes 1977–78
- Dr. Peter Lyall Jeffrey 2009-10
- Brett Jobson 2014-15
- Dr Alex Johnson 1988–89
- Rev. Bernard Judd 1998–99
- Christopher Kelly 2012-13
- Ross Kelly 1969–70
- Bert Kennings 1987-88
- Denis Kevans 2005-06
- Charles King 1997–98
- Peter Joseph Kinsella 2006-07
- Norman Lamport 1999–2000
- Richard Laurie 2011–12
- Harry Francis Lenertz 2014–15
- Dr Jim L'Estrange 1990-91

- Sid Logan 1994-95
- Dr Tony Low 2001-02
- Mrs Dixie Lovell 1998-99
- Dr Kevin Lynch 1999-2000
- Dr Jim Mackie 2018-19
- Mrs Catherine Maddocks 1998-99
- Dr Alec Mayes 1999-2000
- Bruce Mayes 1996-97
- Sir Eric McClintock 2017-18
- McCristal 2005-06
- Sir Charles McDonald 1969-70
- Eric McElhone 1981-82
- Dr Alan McJannett 1997-98
- Paul John McKeown, AM 2009-10
- Dr Peter McLaughlin 2001-02
- Tony McMahon 2006-07
- Thomas (Bill) Magney 2012-13
- David Meagher 2001-02
- Dr Dennis Meintjes 2003-04
- John Meredith-Jones 2018-19
- Richard Curtis Mesley 2013-14
- Peter Molloy 2001-02
- Jeremy Morgan 1987-88
- Capt. John Morris 1975-76
- Jack Mould 1983-84
- Prof. Bede Nairn 2005-076
- Judge Denys Needham 1998-99
- Dr Thomas Nevell 2003-04
- WP (Pat) Nicholas 2004-05
- Rodney Noble 1994-95
- Dr Robert Norton 1994-95
- Elizabeth O'Sullivan 2018-19
- Michael William O'Sullivan 2013-14
- Russell Oldham 2005-06
- Trevor Pearson 2008-09
- Prof. John Peden 1985-86
- Mrs Margaret Peden 1980-81
- Chris Pelly 2012-13
- Colonel Phil Pike 2001-02
- Dr William Pitty 2018-19
- John Hereford Portus 2006-07
- Robert (Bob) Radford, A.M. 2003-04
- Eric Ridley 1984-85

- Roxburgh Robson 2005-06
- Dr H.O. Rock 1977-78
- Mrs Mary Rodgers 1998-99
- Dr Cecil Rogers 1976-77

Dr Alec Ross 1996-97

- Dick Rogers 1994-95
- Andrew Rowe 2011-12
- Garry Saint 2013-14
- Ben Salmon 1979-80
- Prof Alan Sargeson FAA FRS 2013-14
- John Shattock 2011-12
- Keith Sheffield 2017-18
- David Simpson 2015-16
- Dr. Stewart Smith 2002-03
- Clive Smoker 2011-12
- John Solomon 1937-2020
- Walter South QC 2002-03
- Sir George Stening 1996-97
- 'Ossie' Stenmark 1971–72
- Tony Stenmark 2001-2002
- Dr Tom Street 1978-79
- Jim Sullivan 1992-93
- Jim Sullivan Jnr 1985-86
- Johnny Taylor 1970-71

Rob Theobald 2004-05

- Dr Ian Thew 1977-78
- Andrew Towzell 2016-17
- B.H. Travers 1998-99
- Len Tully 2009-10
- Mrs Gladys Turner 1990-91
- Roy Turner 1994-95
- Greg Urwin 2008-09
- George Vorlicek 1998-99
- Leslie Walford 2011-12
- David Bruce Walker 2013-14
- Judge William (Des) Ward 2012-13
- Dr. John Brock Westphalen AM 2008-09
- Prof. Sir Bruce Williams KBE 2010-11
- Mark Wilson 2007-08
- lan Wolfe 2011-12
- Dick Woodfield 2015-16
- Peter Graham Young OAM 2008-09
- Peter van Zuylen 2003-04

## Remembering the Fallen

### MEMBERS OF THE SYDNEY UNIVERSITY CC. KILLED IN SERVICE OF AUSTRALIA

### **WORLD WAR I**

### MAJOR JOHN NICHOLAS FRASER ARMSTRONG (SUCC 1902-04)

Died 5 July 1916, France, aged 38

### **CAPTAIN WILLIAM ROBERT ASPINALL MC (SUCC 1912-14)**

Killed 20 July 1917 in France, aged 24

#### **LIEUTENANT ROBERT ANTHONY BARTON (SUCC 1914-15)**

Died 9 June 1917, Messines, France, aged 22

### LIEUTENANT ALAN RUSSELL BLACKET (SUCC 1913-15)

Died 16 August 1916, France, aged 22

### **CAPTAIN NORMAN WALFORD BROUGHTON DSO** (SUCC 1908-15)

Died 10 September 1917, The Somme, France, aged 28

### MAJOR GOTHER ROBERT CARLISLE CLARKE (SUCC 1894-97)

Died 12 October 1917, at Zonnebeke, Belgium, aged 42

### **SERGEANT WILLIAM HILDER GREGSON (SUCC 1895-1901)**

Died 14 November 1916, Guedecourt, France, aged 39

### **CORPORAL CLIFFORD DAWSON HOLLIDAY (SUCC 1914-16)**

Died 20 July 1916, Fromelles, France, aged 21

#### **CAPTAIN ROGER FORREST HUGHES (SUCC 1908-13)**

Died 11 December 1916, Flers, France, aged 26

### **GUNNER ERIC NEAL CLAMP LEGGO (SUCC 1916-17)**

Died 20 October 1918, France, aged 25

### LIEUTENANT COLONEL HENRY NORMAND MACLAURIN (SUCC 1896-99)

Died 27 April 1915, Gallipoli, aged 36

### **PRIVATE ALAN DAVID MITCHELL (SUCC 1911-12)**

Died 5 May 1915, Cairo, Egypt, aged 23

### LIEUTENANT ALEXANDER ROXBURGH MUIR MC (SUCC 1914-15)

Died 13 October 1917, Ypres, Belgium, aged 22

### LANCE CORPORAL CLARENCE GARFIELD PAGE.MM (SUCC 1911-13)

Died 22 July 1916, Pozieres, France, age 27.

### **LIEUTENANT ELLIOT D'ARCY SLADE (SUCC 1911-12)**

Died 30 March 1918, Villers Bretonneaux, France, aged 23

#### **CAPTAIN ARTHUR (JOHNNIE) VERGE (SUCC 1899-1904)**

Died 8 September 1915, at Alexandria, Egypt, aged 35

### CAPTAIN JOHN STUART DIGHT WALKER, MC. (SUCC 1904-07)

Died 21 July 1918, at Merris Nord, France, aged 32

### **WORLD WAR 2**

### **CAPTAIN STEPHEN DENIS FOLEY (SUCC 1934-37)**

Died 14 May 1943, at sea off the Qld coast, aged 27

### LANCE SERGEANT JACK THOMAS GARVIN (SUCC 1922-24)

Died 4 June 1945, Labuan, Borneo, aged 43

#### MAJOR LLONDHA HOLLAND (SUCC 1920-21)

Died 14 May 1943, at sea off the Qld coast, aged 41

### Died 21 September 1943, Steeple, UK, aged 21

**BRIGADIER GEOFFREY AUSTIN STREET (SUCC 1913-14)** 

Died 13 August 1940, Canberra, aged 46

### **CAPTAIN LAURENCE EDWARD TANSEY (SUCC 1936-37)**

FLYING OFFICER JACK LEDGERWOOD (SUCC 1939-41)

Died 17 August 1943, at sea near Bowen, Qld, aged 24

### PILOT OFFICER JOHN ALAN TRAILL (SUCC 1941-42)

Died 18 June 1944, at Gannes, France, aged 21 **MAJOR IAN FIRTH VICKERY (SUCC 1931-39)** 

Died 27 November 1942, Soputa, New Guinea, aged 28

## **Club Administration Records**

| OFFICE BEARERS                   |           |
|----------------------------------|-----------|
| Patron (1868-1887 and            | then      |
| reinstituted in 1939)            | 1010 1000 |
| Hon E Deas Thomson               | 1868-1880 |
| Sir William Manning<br>(KCMG,QC) | 1880-1887 |
| A B S White                      | 1939-1944 |
| R J A Massie                     | 1944-1946 |
| Dr T Clouston                    | 1946-1962 |
| Capt J C Morris                  | 1962-1975 |
| Sir Hermann Black KBE            | 1975-1990 |
| Dr W J Mackie                    | 1990-2003 |
| A B Crompton OAM                 | 2003-     |
| President                        |           |
| Prof M B Pell                    | 1864-1879 |
| H Kennedy                        | 1879-1881 |
| Sir George Allen                 | 1881-1882 |
| Prof A Liversidge                | 1882-1891 |
| H M Faithfull                    | 1891-1909 |
| Dr F D Kent                      | 1909-1920 |
| Dr N M Gregg                     | 1920-1921 |
| J B Lane                         | 1921-1926 |
| Dr A I Blue                      | 1926-1927 |
| A B S White                      | 1927-1928 |
| R J A Massie                     | 1928-1929 |
| S G Webb QC OBE                  | 1929-1944 |
| J O Stenmark                     | 1944-1956 |
| Capt J C Morris                  | 1956-1962 |
| F F Munro                        | 1962-1965 |
| Dr W J Mackie                    | 1965-1973 |
| G J Scahill                      | 1973-1976 |
| W A South QC                     | 1976-1978 |
| A B Crompton OAM                 | 1978-2000 |
| Hon Justice R Gyles QC           | 2000-2003 |
| I E Fisher                       | 2003-2004 |
| B W Collins QC                   | 2004-     |
| Chairman (instituted in          | 1997)     |
| J F Rodgers                      | 1997-1998 |
| I W Foulsham                     | 1998-2005 |
| MW O'Sullivan                    | 2005-2013 |
| J F Rodgers                      | 2013-2015 |
| Adj Prof M T B Bonnell           | 2015-2018 |
| AF Theobald                      | 2018-     |

| Life Members (institut          | ed in 1970) |
|---------------------------------|-------------|
| S G Webb QC OBE                 | 1971        |
| (dec'd 1976)                    |             |
| Dr W J Mackie                   | 1971        |
| Capt J C Morris (dec'd<br>1976) | 1974        |
| G J Scahill                     | 1977        |
| F E McElhone (dec'd<br>1981)    | 1978        |
| A B Crompton OAM                | 1983        |
| E B Le Couteur                  | 1996        |
| M W O'Sullivan (dec'd<br>2013)  | 1996        |
| Prof D D Ridley                 | 1996        |
| J F Rodgers                     | 1996        |
| I E Fisher                      | 1999        |
| B W Collins QC                  | 2003        |
| I E Foulsham                    | 2005        |
| M Farrow                        | 2005        |
| P W Logan                       | 2007        |
| D Quoyle                        | 2007        |
| G Harris                        | 2008        |
| D A Butchart                    | 2010        |
| L J Carrington                  | 2014        |
| G H Pike                        | 2014        |
| A F Theobald                    | 2014        |
| G J Mail                        | 2017        |
| M W B Faraday                   | 2017        |
| Honorary Secretaries (          | Since 1868) |
| R C Teece                       | 1868-72     |
| J M Purves                      | 1868-69     |
| R M Sly                         | 1869-71     |
| D Fisher                        | 1871-72     |
| E Barton                        | 1872-75     |
| G E R Jones                     | 1872-74     |
| F Bundock                       | 1874-75     |
| G E R Jones                     | 1875-77     |
| W C Wilkinson                   | 1875-77     |
| J H Carruthers                  | 1877-78     |
| H Feez                          | 1877-78     |
| R M Sly                         | 1878-80     |
| T W Garrett                     | 1880-85     |
| T Powell                        | 1885-86     |
| A Eden                          | 1887-88     |

| R C Allen      | 1888-90   |
|----------------|-----------|
| A H Garnsey    | 1891-92   |
| H H Terrey     | 1892-94   |
| J P Strickland | 1894-96   |
| W D Cargill    | 1896-98   |
| W H Gregson    | 1898-99   |
| W B Dight      | 1899-1900 |
| J W Woodburn   | 1900-02   |
| E F Waddy      | 1902-03   |
| F C Rogers     | 1903-04   |
| J S Harris     | 1904-05   |
| W F Matthews   | 1905-07   |
| G D MacIntosh  | 1907-09   |
| O B Williams   | 1909-10   |
| L C Terrey     | 1910-11   |
| C J Tozer      | 1911-14   |
| C G Prescott   | 1914-15   |
| H V Evatt      | 1915-16   |
| R Bardsley     | 1916-17   |
| L C Donovan    | 1917-18   |
| J Bogle        | 1918-19   |
| J Clemenger    | 1919-20   |
| H M deBurgh    | 1920-21   |
| C H Lawes      | 1921-22   |
| J H Mould      | 1922-23   |
| A D Mayes      | 1923-25   |
| W G Wilson     | 1925-26   |
| H V Single     | 1926-27   |
| C Cay          | 1927-28   |
| J E P Hogg     | 1928-29   |
| G C Hogg       | 1929-30   |
| A L Cohen      | 1930-31   |
| J Hellmrich    | 1931-32   |
| R A C Rogers   | 1932-33   |
| N Falk         | 1933-34   |
| I B Fleming    | 1934-35   |
| T Glasheen     | 1935-36   |
| J A Meillon    | 1936-37   |
| H J Delohery   | 1937-38   |
| J F Connelly   | 1938-40   |
| L Seward       | 1940-41   |
| H B Todhunter  | 1940-42   |
| E J Halliday   | 1941-42   |
| G S Smith      | 1942-44   |

| K Dan  | 1944-45  |
|--|--|
| D Howell   | 1945-46  |
| J M Coppleson  | 1945-46  |
| A R Cumming Thom   | 1945-46  |
| B R Handley  | 1946-48  |
| D Dickins  | 1948-50  |
| D A deCarvalho   | 1950-51  |
| D R Cristofani   | 1951-52  |
| D A deCarvalho   | 1952-53  |
| P B Hall   | 1953-55  |
| C Pearson  | 1955-56  |
| P Whiteley   | 1956-57  |
| J W Peden  | 1957-59  |
| J A L Blazey   | 1959-60  |
| C Roberts  | 1959-60  |
| P L Jeffrey  | 1960-61  |
| E B LeCouteur  | 1961-63  |
| P Cross  | 1963-65  |
| P H Scanlan  | 1965-66  |
| R E Alexander  | 1966-68  |
| R C Mesley   | 1968-69  |
| I W Foulsham   | 1969-70  |
| D Armati   | 1969-70  |
| A B Crompton   | 1970-73  |
| A J Falk   | 1973-74  |
| D D Ridley   | 1974-77  |
| M F Sewell   | 1977-80  |
| J F Rodgers  | 1980-84  |
| S Quartermain  | 1984-85  |
| P Glenday  | 1985-88  |
| M T B Bonnell  | 1988-89  |
| P J Rodgers  | 1989-91  |
| M T B Bonnell  | 1991-92  |
| M Evans  | 1992-94  |
| D C Cheever  | 1994-97  |
| A Pearson  | 1997-98  |
| K Parker   |  |
|  | 1998-99  |
| Executive Officers   | 1998-99  |
| Executive Officers W Turnbull                                  | 1998-99<br>1998-99   |
|  |  |
| W Turnbull   | 1998-99  |
| W Turnbull<br>P Clarke   | 1998-99<br>1999-2002   |
| W Turnbull P Clarke D Quoyle                                   | 1998-99<br>1999-2002<br>2002-06<br>2006-07<br>2007-13            |
| W Turnbull P Clarke D Quoyle B Burgess                         | 1998-99<br>1999-2002<br>2002-06<br>2006-07                       |
| W Turnbull P Clarke D Quoyle B Burgess G de Mesquita           | 1998-99<br>1999-2002<br>2002-06<br>2006-07<br>2007-13            |
| W Turnbull P Clarke D Quoyle B Burgess G de Mesquita R Barrett | 1998-99<br>1999-2002<br>2002-06<br>2006-07<br>2007-13<br>2013-14 |

| SUCC FOUNDATION (CF Chairman           |                  |
|--|------------------|
| E B Le Couteur                         | 1989-2004        |
| J F Rodgers                            | 2004-07:         |
| o i Rougeis                            | 07-08            |
| M E Wilson                             | 2007             |
| P W Logan                              | 2008-2020        |
| D Miller                               | 2020-            |
| Secretary                              |                  |
| J A Grimble                            | 1989-2004        |
| E B Le Couteur                         | 2004-06          |
| M E Wilson                             | 2006-07          |
| G de Mesquita                          | 2007-13          |
| D Bryant                               | 2014-19          |
| Treasurer                              |                  |
| N Raffan                               | 2004-08          |
| L J Carrington                         | 2008-            |
| ACB, NSWCA & SCA                       |                  |
| REPRESENTATION & HC                    | NOURS            |
| Life Members NSWCA                     | 1007             |
| Sir Joseph Carruthers                  | 1927             |
| (President NSWCA<br>Sir Colin Sinclair | 1908–14)<br>1927 |
| R C Teece                              |                  |
| T W Garrett                            | 1927             |
| R B Minnett                            | 1936             |
| T R McKibbin                           | 1936             |
| J M Taylor                             | 1936             |
| R C M Boyce                            | 1943             |
| S G Webb QC OBE                        | 1944             |
| R J A Massie                           | 1944             |
| Dr H V Evatt KC                        | 1951             |
| J O Stenmark                           | 1956             |
| A B Crompton OAM                       | 1983             |
| (Chairman NSW Cricket                  | 1988-97)         |
| Board                                  | 1700 777         |
| Vice-Presidents NSWC                   | A                |
| E Barton (later Sir<br>Edmund)         | 1882-1885        |
| J Coates                               | 1890-1893        |
| H M Faithfull                          | 1890-1895        |
|  | 1897-1898        |
| R C Teece                              | 1077 1070        |
| R C Teece<br>Sir Joseph Carruthers     | 1895-1907        |
|  |                  |
| Sir Joseph Carruthers                  | 1895-1907        |

| Hon Treasurers NSWCA   |   |
|--|---|
| R C Teece  | 1882  |
| H M Stephen  | 1904-1907   |
| Australian Cricket Boar  | rd Delegates  |
| G P Barbour  | 1909  |
| Sir Colin Sinclair   | 1909-1912   |
| (ACB Hon Sec & Hon   | 1909-11)  |
| Treas  |   |
| S G Webb QC OBE  | 1955-1972   |
| A B Crompton OAM   | 1980-1997   |
| (Chairman  | 1992-95)  |
| B W Collins QC   | 2004-05   |
| Country Committee NS   |   |
| R C M Boyce  | 1921-1922   |
| Grade Committee NSW  |   |
| J B Lane   | 1913-1914   |
| A B Crompton OAM   | 1973-1979   |
| M F Sewell   | 1979-1982   |
| SCA Committee of Mar   | 1985-1993   |
| J F Rodgers  |   |
| (Deputy Chairman SCA  B W Collins QC   | 2001–2009   |
| (Chairman SCA)   | 2001 2007   |
|  |   |
| G J Mail   | 2015-2016   |
| G J Mail  NSW selectors  | 2015-2016   |
|  | 2015-2016<br>1882-1902  |
| NSW selectors  |   |
| NSW selectors T W Garrett  | 1882-1902   |
| NSW selectors T W Garrett L O S Poidevin   | 1882-1902<br>1923-24  |
| NSW selectors T W Garrett L O S Poidevin E P Barbour   | 1882-1902<br>1923-24<br>1931-33   |
| NSW selectors  T W Garrett  L O S Poidevin  E P Barbour  I E Fisher  | 1882–1902<br>1923–24<br>1931–33<br>1979–84  |
| NSW selectors  T W Garrett  L O S Poidevin  E P Barbour  I E Fisher  G J Mail  | 1882–1902<br>1923–24<br>1931–33<br>1979–84  |
| NSW selectors  T W Garrett  L O S Poidevin  E P Barbour  I E Fisher  G J Mail  Life Members of SCA   | 1882–1902<br>1923–24<br>1931–33<br>1979–84<br>2013–16   |
| NSW selectors  T W Garrett  L O S Poidevin  E P Barbour  I E Fisher  G J Mail  Life Members of SCA  M W O'Sullivan   | 1882–1902<br>1923–24<br>1931–33<br>1979–84<br>2013–16   |
| NSW selectors  T W Garrett  L O S Poidevin  E P Barbour  I E Fisher  G J Mail  Life Members of SCA  M W O'Sullivan  J F Rodgers  | 1882-1902<br>1923-24<br>1931-33<br>1979-84<br>2013-16<br>2002<br>2004   |
| NSW selectors T W Garrett L O S Poidevin E P Barbour I E Fisher G J Mail Life Members of SCA M W O'Sullivan J F Rodgers M T B Bonnell G J Mail I A Moran   | 1882–1902<br>1923–24<br>1931–33<br>1979–84<br>2013–16<br>2002<br>2004<br>2016<br>2017<br>2019   |
| NSW selectors T W Garrett L O S Poidevin E P Barbour I E Fisher G J Mail Life Members of SCA M W O'Sullivan J F Rodgers M T B Bonnell G J Mail I A Moran O'Reilly Medal Winners  | 1882-1902<br>1923-24<br>1931-33<br>1979-84<br>2013-16<br>2002<br>2004<br>2016<br>2017<br>2019   |
| NSW selectors  T W Garrett  L O S Poidevin  E P Barbour  I E Fisher  G J Mail  Life Members of SCA  M W O'Sullivan  J F Rodgers  M T B Bonnell  G J Mail  I A Moran  O'Reilly Medal Winners  J A Grimble   | 1882–1902<br>1923–24<br>1931–33<br>1979–84<br>2013–16<br>2002<br>2004<br>2016<br>2017<br>2019   |
| NSW selectors  T W Garrett  L O S Poidevin  E P Barbour  I E Fisher  G J Mail  Life Members of SCA  M W O'Sullivan  J F Rodgers  M T B Bonnell  G J Mail  I A Moran  O'Reilly Medal Winners  J A Grimble  J M Saint  | 1882-1902<br>1923-24<br>1931-33<br>1979-84<br>2013-16<br>2002<br>2004<br>2016<br>2017<br>2019   |
| NSW selectors  T W Garrett  L O S Poidevin  E P Barbour  I E Fisher  G J Mail  Life Members of SCA  M W O'Sullivan  J F Rodgers  M T B Bonnell  G J Mail  I A Moran  O'Reilly Medal Winners  J A Grimble  J M Saint  I A Moran   | 1882–1902<br>1923–24<br>1931–33<br>1979–84<br>2013–16<br>2002<br>2004<br>2016<br>2017<br>2019<br>1986–87<br>1991–92<br>2005–06                                  |
| NSW selectors  T W Garrett  L O S Poidevin  E P Barbour  I E Fisher  G J Mail  Life Members of SCA  M W O'Sullivan  J F Rodgers  M T B Bonnell  G J Mail  I A Moran  O'Reilly Medal Winners  J A Grimble  J M Saint  I A Moran  G J Mail   | 1882-1902<br>1923-24<br>1931-33<br>1979-84<br>2013-16<br>2002<br>2004<br>2016<br>2017<br>2019<br>1986-87<br>1991-92<br>2005-06<br>2009-10                       |
| NSW selectors  T W Garrett  L O S Poidevin  E P Barbour  I E Fisher  G J Mail  Life Members of SCA  M W O'Sullivan  J F Rodgers  M T B Bonnell  G J Mail  I A Moran  O'Reilly Medal Winners  J A Grimble  J M Saint  I A Moran  G J Mail  G J Mail                                     | 1882-1902<br>1923-24<br>1931-33<br>1979-84<br>2013-16<br>2002<br>2004<br>2016<br>2017<br>2019<br>1986-87<br>1991-92<br>2005-06<br>2009-10<br>2011-12            |
| NSW selectors  T W Garrett  L O S Poidevin  E P Barbour  I E Fisher  G J Mail  Life Members of SCA  M W O'Sullivan  J F Rodgers  M T B Bonnell  G J Mail  I A Moran  O'Reilly Medal Winners  J A Grimble  J M Saint  I A Moran  G J Mail  G J Mail  H Kerr (Joint Winner)              | 1882-1902<br>1923-24<br>1931-33<br>1979-84<br>2013-16<br>2002<br>2004<br>2016<br>2017<br>2019<br>1986-87<br>1991-92<br>2005-06<br>2009-10<br>2011-12<br>2019-20 |
| NSW selectors  T W Garrett  L O S Poidevin  E P Barbour  I E Fisher  G J Mail  Life Members of SCA  M W O'Sullivan  J F Rodgers  M T B Bonnell  G J Mail  I A Moran  O'Reilly Medal Winners  J A Grimble  J M Saint  I A Moran  G J Mail  H Kerr (Joint Winner)  Michael Bevan Medal V | 1882–1902 1923–24 1931–33 1979–84 2013–16  2002 2004 2016 2017 2019  1986–87 1991–92 2005–06 2009–10 2011–12 2019–20 Vinners                                    |
| NSW selectors  T W Garrett  L O S Poidevin  E P Barbour  I E Fisher  G J Mail  Life Members of SCA  M W O'Sullivan  J F Rodgers  M T B Bonnell  G J Mail  I A Moran  O'Reilly Medal Winners  J A Grimble  J M Saint  I A Moran  G J Mail  G J Mail  H Kerr (Joint Winner)              | 1882-1902<br>1923-24<br>1931-33<br>1979-84<br>2013-16<br>2002<br>2004<br>2016<br>2017<br>2019<br>1986-87<br>1991-92<br>2005-06<br>2009-10<br>2011-12<br>2019-20 |

## Sydney Uni Sport & Fitness Blues and Golds for Cricket

### THE SYDNEY UNIVERSITY SPORTS UNION WAS ESTABLISHED IN 1890 AND BEGAN TO AWARD **BLUES FOR CRICKET IN 1894.**

Blues have been awarded to enrolled students who have played at leas satisfied the Blues Committee that they have performed to a sufficient

Golds have been typically awarded to long-serving volunteers who have

| Blu  | es                         |
|------|----------------------------|
|      | old Abbott (1947)          |
| Albe | ert Alderson (1951)        |
| Huç  | gh Allen (1908)            |
| Ber  | nie Amos (1954)            |
| Tan  | cred Armstrong (1895)      |
| Will | iam Armstrong (1960)       |
| Ken  | Asprey (1926)              |
| Joh  | n Baird (1976)             |
| Gor  | don T Balcombe (1904)      |
| Eric | Barbour (1911)             |
| Geo  | orge Barbour (1895)        |
| Ray  | mond (Mick) Bardsley (1915 |
| Bru  | ce Barrack (1915)          |
| Phil | ip Beale (1979)            |
| Rich | nard Beard (1949)          |
| Les  | lie Best (1915)            |
| Ken  | dal Binns (1942)           |
| Ralp | oh Blacket (1940)          |
| Max  | Blackler (1982)            |
| Mar  | cus Blaxland (1905)        |
| Joh  | n Blazey (1959)            |
| Arc  | hie Blue (1899)            |
| Ted  | Body (1902)                |
| Jam  | nes Bogle (1917)           |
| Ray  | mond Boyce (1920)          |
| Rov  | van Brewster (2000)        |
| Fran | nk Broughton (1904)        |
| Nor  | man Broughton (1912)       |
| Dav  | id Buckingham (1952)       |
|      |                            |

Mark Burgess (1978)

Hugh Busby (1940)

| Geoff Butler (1947)            | James Der      |
|--------------------------------|----------------|
| Mark Cameron (2007)            | John Dettr     |
| Campbell (Roy) Campling (1913) | David Dick     |
| Robert Candlish (1907)         | Frank Digh     |
| John Cargill                   | Charles Dig    |
| William Cargill (1899)         | Wilfred Dig    |
| Alan Cash (1959)               | Jack Dillon    |
| Roy Cawsey (1948)              | Ernest Doo     |
| Mac Chambers (1959)            | Tom Dodd       |
| Stuart Clark (2009)            | Leslie Don     |
| Gother Clarke (1894)           | Norman Du      |
| Robert Clarke (1941)           | Roger Dun      |
| Doug Close (1904)              | Brian Dwy      |
| Aubrey Cohen (1930)            | Adam Elbo      |
| Ben Colreavy (1895)            | Doug Eme       |
| Tom Cooney (1913)              | Neville Em     |
| Bryce Cooper (1926)            | Jon Erby (1    |
| Malcolm Coppleson (1947)       | John Evere     |
| Ed Cowan (2002)                | Norman Fa      |
| Nigel Cowell (2011)            | Frank Farra    |
| Leslie Cowlishaw (1900)        | Frank Farra    |
| Walter Crawford (1913)         | James Fari     |
| Colin Crichton-Smith (1928)    | Peter Finle    |
| Bob Cristofani (1948)          | Arthur Fish    |
| Alan Crompton (1967)           | Eric Fisher    |
| Rodney Davison (1997)          | Tom Flatte     |
| Graham Dawson (1964)           | David Fox      |
| Hugo de Burgh (1914)           | Jim Garner     |
| David de Carvalho (1954)       | Arthur Gar     |
| Alan Delarue (1945)            | Tom Garre      |
| Ernest Delohery (1899)         | Alban Gee      |
|                                | W:II O = II (0 |

Henry Delohery (1894)

| ve contributed significantly | to the fabric of the Club.  |
|------------------------------|-----------------------------|
|                              |                             |
| nmes Denniston (1933)        | Hugh Giblin (1939)          |
| ohn Dettman (1939)           | Terry Glasheen (1936)       |
| avid Dickins (1939)          | Reg Gostelow (1919)         |
| ank Dight (1894)             | Damien Grattan-Smith (1981) |
| harles Dight (1901)          | Simon Gray (1992)           |
| ilfred Dight (1899)          | Roy Gray (1945)             |
| nck Dillon (1941)            | Norman Gregg (1911)         |
| nest Docker (1906)           | Edward Gregson (1901)       |
| om Dodd (1962)               | William Gregson (1896)      |
| eslie Donovan (1917)         | Philip Greville (1949)      |
| orman Ducker (1906)          | Charles Griffin (1927)      |
| oger Dunlop (1940)           | Peter Hall (1954)           |
| ian Dwyer (1943)             | George Halliday (1923)      |
| dam Elbourne (1996)          | Brian Hanley (1948)         |
| oug Emery (1949)             | David Hanlin (1947)         |
| eville Emery (1947)          | Scott Harbison (1961)       |
| on Erby (1959)               | Ronald Harris (1926)        |
| ohn Everett (1958)           | Samuel Harris (1904)        |
| orman Falk (1933)            | Will Hay (2009)             |
| ank Farrar (1912)            | Ernest Heden (1901)         |
| ank Farrar (junior) (1942)   | John Hellmrich (1931)       |
| mes Farrar (1914)            | Max Hesslein (1923)         |
| eter Finley (1940)           | Brendan Hill (1996)         |
| thur Fisher (1902)           | Bruce Hilliar (1942)        |
| ic Fisher (1909)             | Geoffrey Hogg (1927)        |
| om Flattery (1922)           | Jim Hogg (1925)             |
| avid Fox (1960)              | David Howell (1944)         |
| m Garner (1924)              | Douglas Hughes (1939)       |
| thur Garnsey (1894)          | Harold Hughes (1942)        |
| om Garrett (1894)            | James Hughes (1907)         |
| ban Gee (1931)               | Malcolm Ives (1960)         |
| ill Gell (2003)              | Malcolm Jagelman (1926)     |

| Edward James (1913       | Dic  |
|--------------------------|------|
| John James (1908)        | Roy  |
| Peter James (1969)       | Pet  |
| Frederick Jarrett (1925) | Jan  |
| Jack Jeffrey (1939)      | lan  |
| Tom Jenkins (1976)       | Jac  |
| CS Jones (1928)          | Fer  |
| Albert Kendall (1919)    | GG   |
| Hayden Kerr (2018)       | Joh  |
| Charles King (1933)      | Roc  |
| Alec Kirkpatrick (1928)  | Ott  |
| Jim L'Estrange (1977)    | Pau  |
| John Lamrock (1911)      | Mic  |
| JB (Paddy) Lane (1911)   | Tre  |
| Charles Lawes (1919)     | Fra  |
| Herbert Lee (1892)       | Ste  |
| Richard Lee (1968)       | Bru  |
| Frank Leventhal (1941)   | Ton  |
| Harry Lenertz (1947)     | Ale  |
| Mervyn Lloyd (1945)      | Mai  |
| Geoff Lovell (1988)      | Mik  |
| Tony Low (1960)          | Per  |
| George MacIntosh (1910)  | Mat  |
| Jim Mackie (1954)        | Geo  |
| John Madgwick (1963)     | Les  |
| Greg Mail (2007)         | Syd  |
| William Makin (1908)     | Cla  |
| Devlin Malone (2017)     | Dar  |
| Henry Manning (1898)     | Gra  |
| Hugh Massie (1908)       | And  |
| Jack Massie (1911)       | Ber  |
| Walter Matthews (1906)   | Free |
| Alex Mayes (1923)        | Ersl |
| Ernest McCaffrey (1915)  | НО   |
| C McCarthy (1938)        | Edg  |
| Eric McElhone (1907)     | Ced  |
| Alan McMillan (1933)     | Dic  |
| lan McShane (1933)       | Ale  |
| EA McTaggart (1894)      | Gre  |
| Peter Meares (1967)      | Gra  |
| John Meillon (1938)      | Ber  |
| Hugh Merewether (1894)   | Pet  |
| S Merrick (1895)         | Bas  |
|                          |      |
|                          |      |

| Dick Mesley (1969)                        | Da  |
|---|-----|
| Roy Minnett (1908)                        | Ph  |
| Peter Molloy (1945)                       | Aa  |
| James Monckton (1893)                     | Do  |
| lan Moran (2002)                          | Bi  |
| Jack Mould (1923)                         | W   |
| Fergus Munro (1961)                       | Ro  |
| GG Nathan (1905)                          | Ar  |
| John Newman (1946)                        | Ar  |
| Rodney Noble (1943)                       | Ke  |
| Otto Nothling (1923)                      | W   |
| Paul O'Halloran (2006)                    | CI  |
| Mick O'Sullivan (1974)                    | Не  |
| Trevor Osborne (1967)                     | Ac  |
| Francis Owen (1937)                       | Be  |
| Stephen Pardy (2001)                      | FL  |
| Bruce Parkhill (1934)                     | St  |
| Tom Parsonage (1931)                      | Jo  |
| Alec Parton (1932)                        | W   |
| Martin Paskal (2009)                      | W   |
| Mike Pawley (1962)                        | Ro  |
| Percy Penman (1905)                       | Sh  |
| Matthew Phelps (2005)                     | Fr  |
| Geoff Pike (1972)                         | Jir |
| Leslie Poidevin (1901)                    | No  |
| Sydney Powell (1903)                      | На  |
| Clarence Prescott (1914)                  | Ro  |
| Darby Quoyle (1984)                       | То  |
| Graham Reed (1954)                        | То  |
| Andrew Ridley (1992)                      | Re  |
| Bernard Riley (1915)                      | Jir |
| Frederick Ring (1942)                     | Fr  |
| Erskine (Hugh) Robison (1894)             | Jo  |
| HO Rock (1924)                            | Lis |
| Edgar Rofe (1924)                         | He  |
| Cecil Rogers (1905)                       | Er  |
| Dick Rogers (1934)                        | laı |
| Alec Ross (1925)                          | Cr  |
|   | Di  |
| Greg Russell (1965)  Graham Rutter (1894) | Jo  |
| Ben Salmon (1926)                         | CI  |
| Peter Sanders (2003)                      | Bh  |
| Basil Sawver (1900)                       | Te  |
| DUSTI JUN VEL LITUUI                      | 10  |

| Mesley (1969)             | David Scanlan (1965)     |
|---------------------------|--------------------------|
| Minnett (1908)            | Philip Scanlan (1968)    |
| er Molloy (1945)          | Aaron Scott (2002)       |
| es Monckton (1893)        | Don Scott-Orr (1953)     |
| Moran (2002)              | Bill Seale (1933)        |
| Mould (1923)              | Warren Searles (1982)    |
| us Munro (1961)           | Ron Shand (1966)         |
| Nathan (1905)             | Angus Sharp (1996)       |
| n Newman (1946)           | Andrew Shaw (1982)       |
| ney Noble (1943)          | Keith Sheffield (1950)   |
| Nothling (1923)           | William Shortland (1895) |
| O'Halloran (2006)         | Clive Single (1910)      |
| O'Sullivan (1974)         | Herbert Single (1927)    |
| or Osborne (1967)         | Adam Smith (1991)        |
| cis Owen (1937)           | Bede Smith (1930)        |
| hen Pardy (2001)          | FL Smith (1938)          |
| ce Parkhill (1934)        | Stewart Smith (1942)     |
| Parsonage (1931)          | John Solomon (1948)      |
| Parton (1932)             | Walter South (1938)      |
| tin Paskal (2009)         | Walter Stack (1906)      |
| Pawley (1962)             | Ronald Stanley (1922)    |
| y Penman (1905)           | Shane Stanton (2001)     |
| thew Phelps (2005)        | Frank Stening (1958)     |
| ff Pike (1972)            | Jim Stenmark (1943)      |
| e Poidevin (1901)         | Norman Stephen (1896)    |
| ney Powell (1903)         | Harry Stephen (1899)     |
| ence Prescott (1914)      | Rob Storey (1969)        |
| by Quoyle (1984)          | Tom Street (1923)        |
| nam Reed (1954)           | Tom Strickland (1894)    |
| rew Ridley (1992)         | Rex Sturt (1916)         |
| nard Riley (1915)         | Jim Sullivan (1920)      |
| erick Ring (1942)         | Frank Tange (1900)       |
| ine (Hugh) Robison (1894) | Johnny Taylor (1922)     |
| Rock (1924)               | Lisle Terrey (1910)      |
| ar Rofe (1924)            | Hedley Terry (1894)      |
| il Rogers (1905)          | Eric Thew (1947)         |
| Rogers (1934)             | lan Thew (1951)          |
| Ross (1925)               | Craig Tomko (1982)       |
| g Russell (1965)          | Dick Townsend (1962)     |
| nam Rutter (1894)         | Josh Toyer (2011)        |
| Salmon (1926)             | Claude Tozer (1911)      |
| er Sanders (2003)         | BH (Jika) Travers (1938) |
| l Sawyer (1900)           | Ted Trennery (1920)      |

|   | Roy Turner (1937)  |
|---|--|
|   | Arthur Vallack (1894)  |
| _                                       | Peter van Zuylen (1949)  |
| _                                       | Jack Verge (1902)  |
| _                                       | lan Vickery (1933)   |
| _                                       | Edgar Waddy (1903)   |
| _                                       | David Walker (1954)  |
| _                                       | John Walker (1905)   |
| _                                       | Trevor Walker (1936)   |
| _                                       | WL Walker (1894)   |
| _                                       | JB Wall (1894)   |
| _                                       | Syd Webb (1922)  |
| _                                       | Leslie Westaway (1944)   |
|   | John Westphalen (1944)   |
| _                                       | Alfred White (1893)  |
|   | Norman White (1894)  |
|   | Saxon White (1954)   |
|   | Richard Wiles (1993)   |
|   | George Willcocks (1909)  |
|   | Ken Williams (1930)  |
|   | Owen Williams (1908)   |
|   | Wally Wilson (1931)  |
| _                                       | Joe Woodburn (1899)  |
|   | Dick Woodfield (1957)  |
|   | · , ,  |
|   | Arthur Yates (1916)  |
|   |  |
|   | Arthur Yates (1916)  |
| - · · · · · · · · · · · · · · · · · · · | Arthur Yates (1916) Fergus Yeates (1936)   |
| — · ·                                   | Arthur Yates (1916) Fergus Yeates (1936) Golds   |
|   | Arthur Yates (1916) Fergus Yeates (1936) Golds Max Bonnell (2017)  |
|   | Arthur Yates (1916) Fergus Yeates (1936)  Golds  Max Bonnell (2017) Les Carrington (2015)  |
|   | Arthur Yates (1916) Fergus Yeates (1936) Golds Max Bonnell (2017) Les Carrington (2015) Bruce Collins (2002)   |
|   | Arthur Yates (1916) Fergus Yeates (1936) Golds Max Bonnell (2017) Les Carrington (2015) Bruce Collins (2002) Alan Crompton (1999)  |
|   | Arthur Yates (1916) Fergus Yeates (1936) Golds Max Bonnell (2017) Les Carrington (2015) Bruce Collins (2002) Alan Crompton (1999) Ian Fisher (2000)  |
|   | Arthur Yates (1916) Fergus Yeates (1936)  Golds  Max Bonnell (2017) Les Carrington (2015) Bruce Collins (2002) Alan Crompton (1999) Ian Fisher (2000) Ian Foulsham (2008)  |
|   | Arthur Yates (1916) Fergus Yeates (1936)  Golds Max Bonnell (2017) Les Carrington (2015) Bruce Collins (2002) Alan Crompton (1999) Ian Fisher (2000) Ian Foulsham (2008) John Kilford (2016)                       |
|   | Arthur Yates (1916) Fergus Yeates (1936)  Golds  Max Bonnell (2017) Les Carrington (2015) Bruce Collins (2002) Alan Crompton (1999) lan Fisher (2000) lan Foulsham (2008) John Kilford (2016) Ted LeCouteur (2001) |

Damon Ridley (1980) James Rodgers (1980) Mark Sewell (1980)

John Spence (1980)

ANNUAL REPORT 2019-20 // Sydney University Cricket Club Sydney University Cricket Club // ANNUAL REPORT 2019-20

## University Players in Test Cricket

(Figures correct to June 2020)

|                  |                    | М             | Runs | Avg      | W   | Avg   |
|------------------|--------------------|---------------|------|----------|-----|-------|
| R C Allen        | 1886-87            | 1             | 44   | 22.00    | -   | -     |
| B Casson         | 2008               | 1             | 10   | 10.00    | 3   | 43.00 |
| S R Clark        | 2005-09            | 24            | 248  | 13.05    | 94  | 23.86 |
| E J M Cowan      | 2011-13            | 18            | 1001 | 31.28    |     |       |
| J Dyson          | 1977-85            | 30            | 1359 | 26.64    | -   | -     |
| T W Garrett      | 1877-88            | 19            | 339  | 12.55    | 36  | 26.94 |
| D W Gregory      | 1877-79            | 3             | 60   | 20.00    | 0   | -     |
| S P Jones        | 1881–88            | 12            | 428  | 21.40    | 6   | 18.66 |
| Imran Khan       | (Pakistan 1971-92) | 88            | 3807 | 37.69    | 362 | 22.81 |
| G R J Matthews   | 1983-91            | 33            | 1849 | 41.08    | 61  | 48.22 |
| SCG MacGill      | 1998-2008          | 44            | 349  | 9.69     | 208 | 29.02 |
| T R McKibbin     | 1894-97            | 5             | 88   | 14.66    | 17  | 29.17 |
| R B Minnett      | 1911-12            | 9             | 391  | 26.06    | 11  | 26.36 |
| H Moses          | 1886-92            | 6             | 198  | 19.80    | -   | -     |
| O E Nothling     | 1928-29            | 1             | 52   | 26.00    | 0   | -     |
| K J O'Keeffe     | 1970-77            | 24            | 644  | 25.76    | 53  | 38.07 |
| J Ormond         | (England 2001)     | 2             | 38   | 12.66    | 2   | 92.50 |
| K P Pietersen    | (England 2005-14)  | 104           | 8181 | 47.28    | 10  | 88.60 |
| R J Pope         | 1884-85            | 1             | 3    | 1.50     | -   | -     |
| D M Smith        | (England 1986)     | 2             | 80   | 20.00    | -   | -     |
| W E R Somerville | (New Zealand 2018) | 4             | 72   | 18.00    | 15  | 32.46 |
| A J Strauss      | (England 2004-13)  | 100           | 7037 | 40.91    | -   | -     |
| J M Taylor       | 1921–26            | 20            | 997  | 35.60    | 1   | 45.00 |
| L O S Poidevin   | 1901-02            | 12th man only |      | 1st Test |     |       |
| E F Waddy        | 1907-08            | 12th man only |      | 5th Test |     |       |





## University Players in First Class Cricket

Players who have appeared in First Class Cricket in Australia (figures correct to June 2020)

| Player                              | Career                 | M             | Runs        | Ave            | Wkts         | Ave            |
|-------------------------------------|------------------------|---------------|-------------|----------------|--------------|----------------|
| Abbott, SA                          | 2011-2020              | 54            | 1283        | 18.07          | 143          | 34.16          |
| Allen, RC                           | 1878-1888              | 17            | 382         | 12.32          | 2            | 58.50          |
| Barbour, EP                         | 1908-1925              | 23            | 1577        | 46.38          | 10           | 47.50          |
| Bardsley, R                         | 1920-1926              | 11            | 410         | 31.53          | -            | -              |
| Best L                              | 1914-1915              | 1             | 31          | 31.00          | 1            | 14.00          |
| Blaxland, MH                        | 1903-1924              | 11            | 495         | 30.93          | 4            | 22.75          |
| Bogle, J                            | 1918-1921              | 15            | 911         | 45.55          | 3            | 10.66          |
| Boyce, RCM                          | 1921-1922              | 2             | 126         | 31.50          | -            | -              |
| Boyd, T                             | 1966-1970              | 4             | 107         | 15.28          | -            | -              |
| Cameron, MA                         | 2002-2011              | 16            | 83          | 7.54           | 68           | 24.63          |
| Campling, CR                        | 1922-1923              | 3             | 49          | 9.80           | 1            | 146.00         |
| Carters, RGL (Vic, NSW)             | 2010-2017              | 43            | 2515        | 35.92          | (66ct, 1stp) |                |
| Casson, B (WA, NSW)                 | 2002-2012              | 53            | 1500        | 23.31          | 123          | 43.04          |
| Clark, SR                           | 1997-2011              | 113           | 1434        | 14.05          | 393          | 27.52          |
| Clarke, GRC                         | 1899-1902              | 7             | 140         | 12.72          | 28           | 31.21          |
| Coates, J                           | 1867-1880              | 15            | 158         | 7.90           | 76           | 11.67          |
| Colreavy, BX                        | 1899-1900              | 11            | 0           | 0.00           | 4            | 31.25          |
| Cooper, BA                          | 1928-1930              | 2             | 35          | 17.50          | 2            | 44.00          |
| Cope, J                             | 1958-1959              | 12th man only | 10007       | 41.00          |              |                |
| Cowan, EJM (NSW, Tas, Aust A, Aust) | 2003-2018              | 143           | 10097       | 41.89          | 0            | -              |
| Cristofani, DR                      | 1941-1947              | 18            | 749         | 26.75          | 48           | 32.93          |
| Davison, RJ                         | 1993-2000              | 39            | 2300        | 35.38          | 6            | 32.00          |
| Dick, WA (Vic)                      | 1946-1957<br>1863      | 18            | 485         | 19.40          | 36<br>0      | 26.88          |
| Docker, ENB senior                  | 1975-1989              | 1<br>156      | 9935        | 40.22          |              | 22.00          |
| Dyson, J<br>Faithfull, HM           | 1870-1875              | 2             | 24          | 8.00           | 2<br>4       | 33.00<br>15.50 |
| Farrar, FM                          | 1914–1915              | 2             | 62          | 20.66          | 2            | 19.50          |
| Fisher, ADW                         | 1903-1908              | 3             | 94          | 18.80          | 6            | 39.33          |
| Garnsey, GL                         | 1904-1907              | 18            | 319         | 14.50          | 80           | 22.27          |
| Garrett, TW                         | 1876-1898              | 160           | 3673        | 16.18          | 446          | 18.72          |
| Gordon ES                           | 1978-1984              | 20            | 255         | 19.61          | 77           | 19.02          |
| Gordon, GH                          | 1866-1968              | 2             | 51          | 17.00          | -            | -              |
| Gostelow, RE                        | 1920-1925              | 3             | 49          | 9.80           | (6ct, 1stp)  |                |
| Gregg, NM                           | 1912-1915              | 3             | 116         | 29.00          | 0            | _              |
| Gregory, DW                         | 1866-1883              | 41            | 889         | 14.57          | 29           | 19.24          |
| Hanlin, DW                          | 1948-1950              | 3             | 46          | 11.50          | 8            | 23.75          |
| Henry, SO                           | 2011-2016              | 36            | 1705        | 28.41          | 0            | -              |
| Hogg, GC                            | 1928-1929              | 1             | 26          | 26.00          | -            | _              |
| Hogg, JEP (NSW, Qld)                | 1926-1932              | 9             | 427         | 28.46          | 0            | -              |
| Hynes, LC                           | 1935-1939              | 17            | 436         | 17.44          | 48           | 28.31          |
| Iceton, TH                          | 1877-1878              | 1             | 1           | 1.00           | 0            |                |
| Imran Khan                          | 1969-1992              | 382           | 17771       | 36.79          | 1287         | 22.32          |
| Jones, SP (NSW, Qld)                | 1880-1909              | 151           | 5189        | 21.09          | 55           | 33.52          |
| Kinloch J                           | 1858-1862              | 3             | 5           | 1.25           | 12           | 11.16          |
| Lane, JB                            | 1907-1913              | 3             | 51          | 10.20          | -            |                |
| Larkin, NCR                         | 2014-2020              | 36            | 1773        | 29.06          | -            |                |
| Lawes, CHW                          | 1924-1925              | <u> </u>      | 11          | 0.50           | 2            | 64.50          |
| McElhone, FE                        | 1910-1912              | 7             | 385         | 38.50          | -            | -              |
| MacGill, SCG (WA, NSW)              | 1993-2008              | 184           | 1536        | 9.90           | 774          | 30.48          |
| McKibbin, TR                        | 1894-1899              | 57            | 682         | 10.02          | 320          | 19.67          |
| Mail GJ                             | 1999-2010              | 72            | 4085        | 32.16          | 14           | 40.28          |
| Massie, RJA                         | 1910-1914              | 16            | 199         | 10.47          | 99           | 18.42          |
| Matthews, GRJ                       | 1982-1998<br>1924-1928 | 190<br>10     | 8872        | 38.91<br>19.80 | 516          | 31.80<br>44.42 |
| Mayes, AD (NSW,QId) Minnett, RB     | 1924-1928              | 54            | 297<br>2142 | 28.94          | 21<br>86     | 25.02          |
| Moses, H                            | 1881–1895              | 48            | 2898        | 35.77          | 1            | 52.00          |
| Nikitaras, S (WA)                   | 1996-2001              | 40            | 24          | 6.00           | 7            | 49.71          |
| Nothling, OE (NSW, Qld)             | 1922-1930              | 21            | 882         | 24.50          | 36           | 41.05          |
| O'Keeffe, KJ                        | 1968-1980              | 169           | 4169        | 26.05          | 476          | 28.11          |
| Parsonage, TG                       | 1932-1933              | 1             | 9           | 4.50           | 0            | 20.11          |
| Pawley, MB                          | 1969-1974              | <u></u>       | 153         | 11.76          | 20           | 37.40          |
| Penman, AP                          | 1904-1906              | 5             | 45          | 15.00          | 18           | 21.94          |
| ı Gillian, AF                       | 1704-1700              | IJ            | 40          | 13.00          | 10           | ∠1.74          |

| Phelps, MJ                   | 1998-2006 | 38  | 2380 | 37.77 | -  | -     |
|------------------------------|-----------|-----|------|-------|----|-------|
| Poidevin, LOS                | 1895-1908 | 149 | 7022 | 32.96 | 46 | 41.89 |
| Pope, RJ                     | 1884-1902 | 20  | 318  | 12.23 | 0  | -     |
| Powell, T                    | 1872-1885 | 15  | 335  | 15.22 | 1  | 40.00 |
| Rock, HO                     | 1924-1926 | 6   | 758  | 94.75 | -  | =     |
| Rogers, TS (Tas)             | 2017-2019 | 19  | 362  | 19.05 | 46 | 21.30 |
| Saint, JM (Tas)              | 1995-1997 | 4   | 35   | 5.83  | 12 | 36.91 |
| Salmon, BM                   | 1924-1932 | 5   | 323  | 35.88 | 1  | 10.00 |
| Savigny, WH (Tas)            | 1888-1896 | 4   | 98   | 14.00 | 3  | 15.66 |
| Single, CV                   | 1912-1913 | 2   | 138  | 34.50 | 0  | -     |
| Somerville, WER (Otago, NSW) | 2009-2020 | 24  | 368  | 14.15 | 87 | 25.90 |
| Stack, WJ                    | 1909-1913 | 7   | 142  | 12.90 | 24 | 31.08 |
| Staunton, AM (SA)            | 2003-2004 | 1   | 4    | -     | 1  | 92.00 |
| Stewart, J (NSW, WA)         | 1992-2001 | 20  | 237  | 10.30 | 36 | 53.25 |
| Stuart, A                    | 1994-1999 | 26  | 204  | 8.50  | 70 | 30.82 |
| Taylor, JM                   | 1913-1927 | 135 | 6274 | 33.37 | 1  | 53.00 |
| Teece, RC                    | 1872-1873 | 1   | 0    | 0.00  | -  | =     |
| Thompson, KW                 | 1977-1978 | 4   | 78   | 9.75  | -  | =     |
| Tozer, CJ                    | 1910-1921 | 7   | 514  | 46.72 | -  | =     |
| Trennery, E                  | 1919-1921 | 5   | 37   | 7.40  | 18 | 25.05 |
| Waddy, EF                    | 1902-1922 | 55  | 2326 | 28.36 | 0  | =     |
| White, ABS                   | 1905-1908 | 4   | 291  | 48.50 | -  | -     |
| Wood, JR                     | 1884-1888 | 2   | 87   | 29.00 | 4  | 37.50 |
| Yeates, SFM (Qld)            | 1933-1934 | 3   | 46   | 11.50 | 6  | 60.16 |
|                              |           |     |      |       |    |       |

| Other Players wh | o have appea | red in First Class Cricket on | ly outside Au | ustralia (figure | s correct to J | lune 2020) |        |
|------------------|--------------|-------------------------------|---------------|------------------|----------------|------------|--------|
| Player           | Career       | Teams                         | М             | Runs             | Ave            | Wkts       | Ave    |
| Bedford, L       | 2019         | Durham University             | 2             | 2                | 0.66           | -          | -      |
| Berrington, RD   | 2007-18      | Scotland                      | 20            | 844              | 29.10          | 25         | 25.96  |
| Brown, KR        | 1984-98      | Middlesex                     | 247           | 10487            | 35.19          | 6          | 46.00  |
| Buckingham, AD   | 1955-60      | Cambridge University          | 10            | 349              | 18.36          | 0          | -      |
| Carr, JD         | 1983-96      | Middlesex, OU                 | 212           | 10895            | 38.91          | 68         | 43.22  |
| Carroll, PR      | 1969-71      | Oxford University             | 14            | 403              | 16.12          | 0          | -      |
| Crawford, WF     | 1919         | Oxford University             | 3             | 23               | 4.60           | 3          | 45.33  |
| Desai, KD        | 1999-2001    | Gujarat                       | 3             | 78               | 26.00          | 3          | 80.66  |
| Ducker, NG       | 1912         | Australian XI                 | 1             | 15               | 7.50           | -          | -      |
| Durack, JP       | 1980         | Oxford University             | 7             | 136              | 10.46          | 0          | -      |
| Emery, KStJ      | 1982-83      | Hampshire                     | 30            | 45               | 3.75           | 88         | 25.35  |
| Hawkins, CT      | 2018-19      | Otago                         | 6             | 377              | 34.27          | -          | -      |
| Hughes, SP       | 1986-93      | Middlesex, Durham             | 205           | 1775             | 11.37          | 466        | 32.48  |
| Hunt, TA         | 2002-04      | Middlesex                     | 4             | 4                | 4.00           | 9          | 45.44  |
| Jones CR         | 2010-15      | Somerset, Durham U            | 37            | 1285             | 22.75          | 1          | 17.00  |
| Jones, RO        | 1996-97      | Cambridge University          | 16            | 530              | 25.23          | 18         | 68.88  |
| Knappett, JPT    | 2004-09      | Oxford, Worcestershire        | 13            | 523              | 30.76          | 26 ct      | 3 stp  |
| Koenig, SG WP,   | 1998-2004    | EP, G'tng, Md, WP             | 135           | 8820             | 39.90          | 2          | 51.00  |
| Lee, RJ          | 1972-74      | Oxford University             | 24            | 951              | 21.61          | 29         | 37.27  |
| Lester, TA       | 1990         | Minor Counties                | 1             | 4                | 4.00           | -          | -      |
| L'Estrange, MG   | 1977-79      | Oxford University             | 23            | 521              | 15.32          | -          | -      |
| Lovell, GBT      | 1991-93      | Oxford University             | 26            | 1061             | 32.15          | 1          | 141.00 |
| McMahon, PJ      | 2002-08      | Oxford, Notts                 | 21            | 371              | 18.55          | 52         | 37.46  |
| Mason, TJ        | 1994-2001    | Leicestershire, Essex         | 20            | 311              | 15.55          | 30         | 41.73  |
| Montgomerie, RR  | 1991-2007    | OU, Nhants, Sussex            | 234           | 13208            | 35.50          | 2          | 73.50  |
| Ormond, J        | 1995-2009    | Eng, Leics, Surrey            | 137           | 1911             | 15.16          | 448        | 30.08  |
| Pietersen, KP    | 1997-2016    | Eng,Nat, Nt,Ham               | 217           | 16522            | 49.76          | 73         | 51.50  |
| Richards, J      | 2012         | Northerns (South Africa)      | 5             | 111              | 11.10          | 15 ct      | 1 stp  |
| Ridley, AC       | 1994-98      | Oxford University             | 20            | 857              | 31.74          | 1          | 58.00  |
| Roebuck, PGP     | 1983-88      | CU, Gloucestershire           | 22            | 771              | 25.70          | 6          | 44.83  |
| Smith, DM        | 1978-94      | Eng, Sy, Sx, Worcs            | 319           | 15265            | 36.17          | 30         | 52.46  |
| Shreck, CE       | 2003-2017    | Notts, Wellington, Kent       | 175           | 801              | 7.85           | 577        | 31.80  |
| Strauss, AJ      | 1998-2013    | England, Middlesex            | 241           | 17046            | 42.72          | 3          | 47.33  |
| Toogood, GJ      | 1982-83      | Oxford University             | 34            | 1403             | 27.50          | 26         | 45.46  |
| Travers, BH      | 1996-98      | Oxford University             | 24            | 718              | 25.64          | 48         | 30.20  |
| Whiteman S J     | 2003-04      | Auckland                      | 2             | 23               | 7.66           | 1          | 20.00  |
| Wilkinson, WC    | 1881-99      | Middlesex, Aust XI            | 8             | 189              | 15.75          | 8          | 19.50  |
| Wood, BS         | 1991-92      | Oxford University             | 13            | 37               | 4.62           | 16         | 63.56  |

ANNUAL REPORT 2019-20 // Sydney University Cricket Club // ANNUAL REPORT 2019-20

## **Club Trophy Winners**

|           | hn Morris Memorial<br>st Valuable Clubman) |
|-----------|--|
| 1975-76   | D D Ridley                                 |
| 1976-77   | J Baird                                    |
| 1977-78   | M F Sewell                                 |
| 1977 78   | J F Rodgers                                |
| 1979-80   | P Gannon                                   |
| 1980-81   | J F Rodgers                                |
| 1981-82   | M J Counsel                                |
| 1982-83   | J F Rodgers                                |
| 1983-84   | M W O'Sullivan                             |
| 1984-85   | S W Quartermain                            |
| 1985-86   | K W Pitty                                  |
| 1986-87   | P J Rodgers                                |
| 1987-88   | P J Rodgers                                |
| 1988-89   | J W Banks                                  |
| 1989-90   | E B LeCouteur                              |
| 1990-91   | J F Rodgers                                |
| 1991-92   | T Murphy                                   |
| 1992-93   | A C Ridley                                 |
| 1993-94   | M T B Bonnell, M E Wilson                  |
| 1994-95   | J Dunlop                                   |
| 1995-96   | D C Cheever                                |
| 1996-97   | J A Grimble                                |
| 1997-98   | I E Fisher                                 |
| 1998-99   | D Dawson                                   |
| 1999-2000 | D Quoyle                                   |
| 2000-01   | The Club's players                         |
| 2001-02   | P B Murray                                 |
| 2002-03   | Н МсКау                                    |
| 2003-04   | J Cawte                                    |
| 2004-05   | J Reynolds, M Cann                         |
| 2005-06   | G de Mesquita, M Amy,<br>J Kilford         |
| 2006-07   | P W Logan                                  |
| 2007-08   | D A Butchart                               |
| 2008-09   | M J Phelps                                 |
| 2009-10   | L J Carrington                             |
| 2010-11   | D S Miller                                 |
| 2011-12   | S McLean                                   |
| 2012-13   | A F Theobald                               |
| 2013-14   | A F Theobald                               |
| 2014-15   | T W R Kierath                              |
| 2015-16   | M W B Faraday                              |

| 2016-17        | B Joy, H N Clark            |
|----------------|-----------------------------|
| 2017-18        | E Arnott, L McMahon         |
| 2018-19        | A Cowan, J Kilford          |
| 2019-20        | Tom Fullerton               |
| Scholarship    | Award                       |
| 1989-90        | S J Gray                    |
| 1990-91        | D McCredie                  |
| 1991-92        | A C Ridley                  |
| 1992-93        | G Everest                   |
| 1993-94        | R E Wiles                   |
| 1994-95        | J Dunlop, A Wiles           |
| 1995-96        | A Sharp                     |
| 1996-97        | W J P Knight                |
| 1997-98        | B I Hill                    |
| 1998-99        | S D Pardy                   |
| 1999-2000      | J Anderson                  |
| 2000-01        | P B Murray                  |
| 2001-02        | T Quilter                   |
| 2002-03        | P Sanders                   |
| (re-instituted | d as UG Scholarship Holder) |
| 2009-10        | A J Grant                   |
| 2010-11        | J D Crowley                 |
| 2011-12        | D Miller                    |
| 2012-13        | H N Clark                   |
| 2013-14        | A S J Logan                 |
| 2014-15        | B Trevor-Jones              |
| 2015-16        | H Kerr                      |
| 2016-17        | J Craig-Dobson              |
| 2017-18        | J Craig-Dobson              |
| 2018-19        | C Cassell                   |
| 2019-20        | R McElduff                  |
| I E Fisher To  | rophy<br>able First Grader) |
| 1979-80        | M W O'Sullivan              |
| 1980-81        | D Grattan-Smith             |
| 1981-82        | D D Ridley                  |
| 1982-83        | W Searles                   |
| 1983-84        | J A Grimble                 |
| 1984-85        | M Perry                     |
| 1985-86        | D Quoyle                    |
| 1986-87        | D Grattan-Smith             |
| 1987-88        | J A Grimble                 |
| 1988-89        | J A Grimble                 |
| 1989-90        | J A Grimble                 |
| .,,,,,         | 5.1 Gillion                 |

| 1990-91  | J A Grimble                                       |
|--|---|
| 1991-92  | A C Ridley  |
| 1992-93  | J A Grimble                                       |
| 1993-94  | J M Saint   |
| 1994-95  | J M Saint   |
| 1995-96  | T C Watkins                                       |
| 1996-97  | P J Stanbridge                                    |
| 1997-98  | P J Stanbridge                                    |
| 1998-99  | D J Waugh   |
| 1999-2000  | J M Stewart                                       |
| 2000-01  | J M Stewart                                       |
| 2001-02  | A Staunton  |
| 2002-03  | A Staunton/S D Stanton                            |
| 2003-04  | I A Moran   |
| 2004-05  | S D Stanton                                       |
| 2005-06  | I A Moran   |
| 2006-07  | G J Mail  |
| 2007-08  | G J Mail  |
| 2008-09  | W R Hay   |
| 2009-10  | G J Mail  |
| 2010-11  | S O Henry / G J Mail                              |
| 2011-12  | G J Mail  |
| 2012-13  | M W B Faraday                                     |
| 2013-14  | TJDLey  |
| 2014-15  | T J D Ley   |
| 2015-16  | N J Cowell  |
| 2016-17  | N C R Larkin                                      |
| 2017-18  | H Kerr  |
| 2018-19  | D Malone  |
| 2019-20  | H Kerr  |
| Eric McElho  | one Fielding Trophy                               |
| (First Grade   | e only since 1973-74)                             |
| 1955-56  | E Stockdale                                       |
| 1956-57  | S W White   |
| 10E7 F0  | O W White   |
| 1957-58  | K Williamson                                      |
| 1957-58  |   |
|  | K Williamson                                      |
| 1958-59  | K Williamson<br>A Low                             |
| 1958-59<br>1959-60   | K Williamson A Low A Low                          |
| 1958-59<br>1959-60<br>1960-61                                  | K Williamson A Low A Low A Low                    |
| 1958-59<br>1959-60<br>1960-61<br>1961-62                       | K Williamson A Low A Low A Low A Low              |
| 1958-59<br>1959-60<br>1960-61<br>1961-62<br>1962-63            | K Williamson A Low A Low A Low A Low D Fox        |
| 1958-59<br>1959-60<br>1960-61<br>1961-62<br>1962-63<br>1963-64 | K Williamson A Low A Low A Low A Low D Fox G Cole |

| 1967-68 | R C Mesley     | 2014-15            | L S Robertson         |
|---------|----------------|--------------------|-----------------------|
| 1968-69 | C McLeod       | 2015-16            | W R Hay               |
| 1969-70 | R C Mesley     | 2016-17            | T J D Ley             |
| 1970-71 | P V James      | 2017-18            | T Cummins             |
| 1971-72 | P V James      | 2018-19            | T Cummins             |
| 1972-73 | P Mackay       | 2019-20            | T Cummins             |
| 1973-74 | A B Crompton   | Tom Garret         |                       |
| 1974-75 | A Manzie       | (Best and F        | •                     |
| 1975-76 | G Harper       | 1974-75            | I E Wolfe             |
| 1976-77 | M Thompson     | 1975-76            | J Goncalves           |
| 1977-78 | J L'Estrange   | 1976-77            | B W Collins           |
| 1978-79 | B Wilcock      | 1977-78            | R Wilkinson           |
| 1979-80 | M LeLievre     | 1978-79            | S W Quartermain       |
| 1980-81 | l Wilson       | 1979-80            | P Dillon              |
| 1981-82 | C J Tomko      | 1980-81            | D J Simpson           |
| 1982-83 | A D Shaw       | 1981-82            | T Murphy              |
| 1983-84 | C J Tomko      | 1982-83            | A W Little, J Hay     |
| 1984-85 | D Quoyle       | 1983-84            | J A Grimble           |
| 1985-86 | D Quoyle       | 1984-85            | J May                 |
| 1986-87 | C J Tomko      | 1985-86            | D Quoyle              |
| 1987-88 | E Atkins       | 1986-87            | M Charrett            |
| 1988-89 | G B T Lovell   | 1987-88            | G Cooper              |
| 1989-90 | G J Lennon     | 1988-89            | M C Farrow            |
| 1990-91 | A C Ridley     | 1989-90            | J Ellis               |
| 1991-92 | A D Shaw       | 1990-91<br>1991-92 | G J Lennon            |
| 1992-93 | R Bennison     | 1991-92            | D Baffsky<br>M Bland  |
| 1993-94 | R E Wiles      | 1992-93            | J M Saint             |
| 1994-95 | C J Tomko      | 1994-95            | J M Saint             |
| 1995-96 | T C Watkins    | 1995-96            | B Wood                |
| 1996-97 | R Bennison     | 1996-97            | M E Wilson, R E Wiles |
| 1997-98 | A Elbourne     | 1997-98            | B Wood                |
| 1998-99 | D J Waugh      | 1998-99            | l Gray                |
| 1999-00 | D Quoyle       | 1999-2000          | T W R Kierath         |
| 2000-01 | P J Stanbridge | 2000-01            | P Keene               |
| 2001-02 | S D Stanton    | 2001-02            | K Wicks               |
| 2002-03 | S D Stanton    | 2002-03            | A Staunton            |
| 2003-04 | S D Stanton    | 2003-04            | I A Moran             |
| 2004-05 | S D Stanton    | 2004-05            | I A Moran             |
| 2005-06 | G J Mail       | 2005-06            | I A Moran             |
| 2006-07 | Н МсКау        | 2006-07            | G J Mail              |
| 2007-08 | I A Moran      | 2007-08            | G J Mail              |
| 2008-09 | M Morgan       | 2008-09            | M Culkoff             |
| 2009-10 | T W R Kierath  | 2009-10            | G J Mail              |
| 2010-11 | S O Henry      | 2010-11            | I A Moran             |
| 2011-12 | N C R Larkin   | 2011-12            | G J Mail              |
| 2012-13 | T J D Ley      | 2012-13            | B Joy                 |
| 2013-14 | J R Pattison   | 2013-14            | B Joy                 |
|         |                |                    | •                     |

| 2014-15            | L S Robertson         | 2014-15    | B Joy                   |
|--------------------|-----------------------|------------|-------------------------|
| 2015-16            | W R Hay               | 2015-16    | J Gibson                |
| 2016-17            | T J D Ley             | 2016-17    | N C R Larkin            |
| 2017-18            | T Cummins             | 2017-18    | A J Grant               |
| 2018-19            | T Cummins             | 2018-19    | B Frost                 |
| 2019-20            | T Cummins             | 2019-20    | H Kerr                  |
| Tom Garret         |                       | Ray Eastco | tt Memorial Trophy      |
| (Best and F        | airest)               | (Leading A | ll-rounder)             |
| 1974-75            | I E Wolfe             | 1991–92    | T Murphy                |
| 1975-76            | J Goncalves           | 1992-93    | J M Saint               |
| 1976-77            | B W Collins           | 1993-94    | J M Saint               |
| 1977-78            | R Wilkinson           | 1994-95    | J W Banks               |
| 1978-79            | S W Quartermain       | 1995–96    | B Wood                  |
| 1979-80            | P Dillon              | 1996-97    | P J Stanbridge          |
| 1980-81            | D J Simpson           | 1997-98    | T Mornane               |
| 1981-82            | T Murphy              | 1998-99    | M E Wilson              |
| 1982-83            | A W Little, J Hay     | 1999-00    | P J Stanbridge          |
| 1983-84            | J A Grimble           | 2000-01    | P J Stanbridge          |
| 1984-85            | J May                 | 2001-02    | B Gay                   |
| 1985-86            | D Quoyle              | 2002-03    | T Croft                 |
| 1986-87            | M Charrett            | 2003-04    | I A Moran               |
| 1987-88            | G Cooper              | 2004-05    | I A Moran               |
| 1988-89            | M C Farrow            | 2005-06    | I A Moran               |
| 1989-90            | J Ellis               | 2006-07    | D A Butchart            |
| 1990-91            | G J Lennon            | 2007-08    | I A Moran               |
| 1991-92            | D Baffsky             | 2008-09    | I A Moran               |
| 1992-93            | M Bland               | 2009-10    | I A Moran               |
| 1993-94            | J M Saint             | 2010-11    | G J Mail                |
| 1994-95            | J M Saint             | 2011-12    | G J Mail                |
| 1995-96            | B Wood                | 2012-13    | L S Robertson           |
| 1996-97            | M E Wilson, R E Wiles | 2013-14    | T J D Ley               |
| 1997-98            | B Wood                | 2014-15    | J Ryan                  |
| 1998-99            | l Gray                | 2015-16    | J Craig-Dobson          |
| 1999-2000          | T W R Kierath         | 2016-17    | T W R Kierath           |
| 2000-01            | P Keene               | 2017-18    | H Kerr                  |
| 2001-02            | K Wicks               | 2018-19    | D Holloway              |
| 2002-03            | A Staunton            | 2019-20    | H Kerr                  |
| 2003-04            | I A Moran             |            | range Trophy            |
| 2004-05            | I A Moran             |            | ble Undergraduate Playe |
| 2005-06            | I A Moran             | 1978-79    | S Quartermain           |
| 2006-07            | G J Mail              | 1979-80    | A D Shaw                |
| 2007-08            | G J Mail              | 1980-81    | S Dight                 |
| 2008-09            | M Culkoff             | 1981-82    | P Healey                |
| 2009-10            | G J Mail              | 1982-83    | P Somerville            |
| 2010-11            | I A Moran             | 1983-84    | R J C Newton            |
| 2011-12            | G J Mail              | 1984-85    | I Smith                 |
| 2012-13<br>2013-14 | B Joy                 | 1985-86    | T Howard                |
|                    | B Joy                 | 1986-87    | M Charrett              |

| 1987-88  | M Smith   | 1996-97  | A Pearson   |
|--|---|--|---|
| 1988-89  | R Lange   | 1997-98  | A Elbourne  |
| 1989-90  | T Clarsen   | 1998-99  | C Graham  |
| 1990-91  | M Bland   | 1999-00  | R J Brewster, S P   |
| 1991-92  | M Evans   | 2000-01  | S D Stanton, K W  |
| 1992-93  | A Rowe  | 2001-02  | M Dreise  |
| 1993-94  | J Dunlop  | 2002-03  | W Gell  |
| 1994-95  | C Williams, W Knight,   | 2003-04  | K Lahey   |
|  | N T Ridley  | 2004-05  | K Lahey   |
| 1995-96  | N T Ridley  | 2005-06  | T J D Ley   |
| 1996-97  | A Pearson   | 2006-07  | W R Hay   |
| 1997-98  | S D Pardy   | 2007-08  | B Larkin  |
| 1998-99  | L Forde   | 2008-09  | T J D Ley   |
| 1999-2000  | T W R Kierath   | 2009-10  | B Larkin  |
| 2001-02  | J Cawte   | 2010-11  | N C R Larkin  |
| 2002-03  | T Szatow  | 2011-12  | L S Robertson   |
| 2003-04  | L Reynolds  | 2012-13  | B Pryke   |
| 2004-05  | M Paskal  | 2013-14  | М Норе  |
| 2005-06  | A Cowan   | 2014-15  | J Craig-Dobson  |
| 2006-07  | N Dunford   | 2015-16  | J Holloway  |
| 2007-08  | J I Toyer   | 2016-17  | H Kerr  |
| 2008-09  | B Larkin  | 2017-18  | N Craze   |
| 2009-10  | J I Toyer   | 2018-19  | R McElduff  |
| 2010-11  | N C R Larkin  |  |   |
| 2010-11  | N C R Laikiii   | 2019-20  | C Cassell   |
| 2010-11  | C Cull  | 2019-20<br>John Lambi  |   |
|  |   |  | e Award   |
| 2011-12  | C Cull  | John Lambi   | e Award   |
| 2011–12<br>2012–13   | C Cull<br>A S Logan   | John Lambi<br>(Outstandir  | e Award<br>ng Captain)  |
| 2011–12<br>2012–13<br>2013–14  | C Cull A S Logan L McMahon  | John Lambi<br>(Outstandin<br>1999–2000   | e Award<br>ng Captain)<br>J Drayton (6th)   |
| 2011-12<br>2012-13<br>2013-14<br>2014-15   | C Cull A S Logan L McMahon J Craig-Dobson   | John Lambi<br>(Outstandin<br>1999–2000<br>2000–01  | e Award<br>ng Captain)<br>J Drayton (6th)<br>A C Ridley (Club   |
| 2011-12<br>2012-13<br>2013-14<br>2014-15<br>2015-16  | C Cull A S Logan L McMahon J Craig-Dobson K Tate  | John Lambi<br>(Outstandin<br>1999–2000<br>2000–01<br>2001–02   | e Award ng Captain)  J Drayton (6th)  A C Ridley (Club  J F Rodgers (5th  |
| 2011-12<br>2012-13<br>2013-14<br>2014-15<br>2015-16<br>2016-17   | C Cull A S Logan L McMahon J Craig-Dobson K Tate H Kerr   | John Lamb<br>(Outstandin<br>1999-2000<br>2000-01<br>2001-02<br>2002-03   | e Award ng Captain)  J Drayton (6th)  A C Ridley (Club J F Rodgers (5th   |
| 2011-12<br>2012-13<br>2013-14<br>2014-15<br>2015-16<br>2016-17<br>2017-18  | C Cull A S Logan L McMahon J Craig-Dobson K Tate H Kerr   | John Lambi<br>(Outstandin<br>1999–2000<br>2000–01<br>2001–02<br>2002–03<br>2003–04   | e Award ng Captain)  J Drayton (6th)  A C Ridley (Club  J F Rodgers (5th  J F Rodgers (5th  B Carey (AWG)   |
| 2011-12<br>2012-13<br>2013-14<br>2014-15<br>2015-16<br>2016-17<br>2017-18<br>2018-19<br>2019-20<br>Brian Hickey  | C Cull A S Logan L McMahon J Craig-Dobson K Tate H Kerr H Kerr R McElduff Dugald Holloway   | John Lamb<br>(Outstandin<br>1999-2000<br>2000-01<br>2001-02<br>2002-03<br>2003-04<br>2004-05   | e Award ng Captain)  J Drayton (6th)  A C Ridley (Club J F Rodgers (5th J F Rodgers (5th B Carey (AWG)  D Ward (2nd)  |
| 2011-12<br>2012-13<br>2013-14<br>2014-15<br>2015-16<br>2016-17<br>2017-18<br>2018-19<br>2019-20<br>Brian Hickey<br>(Poidevin-G   | C Cull A S Logan L McMahon J Craig-Dobson K Tate H Kerr H Kerr R McElduff Dugald Holloway y Award Gray Player of the Season)  | John Lambi<br>(Outstandin<br>1999–2000<br>2000–01<br>2001–02<br>2002–03<br>2003–04<br>2004–05<br>2005–06   | e Award ng Captain)  J Drayton (6th)  A C Ridley (Club J F Rodgers (5th J F Rodgers (5th B Carey (AWG) D Ward (2nd) J Wright (6th)  |
| 2011-12<br>2012-13<br>2013-14<br>2014-15<br>2015-16<br>2016-17<br>2017-18<br>2018-19<br>2019-20<br>Brian Hicker<br>(Poidevin-G   | C Cull A S Logan L McMahon J Craig-Dobson K Tate H Kerr H Kerr R McElduff Dugald Holloway y Award Gray Player of the Season) S Frawley  | John Lamb<br>(Outstandin<br>1999-2000<br>2000-01<br>2001-02<br>2002-03<br>2003-04<br>2004-05<br>2005-06<br>2006-07   | e Award ng Captain)  J Drayton (6th)  A C Ridley (Club J F Rodgers (5th J F Rodgers (5th B Carey (AWG) D Ward (2nd) J Wright (6th) D A Butchart (2nd)   |
| 2011-12<br>2012-13<br>2013-14<br>2014-15<br>2015-16<br>2016-17<br>2017-18<br>2018-19<br><b>2019-20</b><br><b>Brian Hicke</b><br>( <b>Poidevin-G</b><br>1983-84<br>1984-85  | C Cull A S Logan L McMahon J Craig-Dobson K Tate H Kerr H Kerr R McElduff Dugald Holloway y Award Gray Player of the Season) S Frawley S Frawley  | John Lambi<br>(Outstandin<br>1999-2000<br>2000-01<br>2001-02<br>2002-03<br>2003-04<br>2004-05<br>2005-06<br>2006-07<br>2007-08   | e Award ng Captain)  J Drayton (6th)  A C Ridley (Club J F Rodgers (5th B Carey (AWG) D Ward (2nd) J Wright (6th) D A Butchart (2nd)  |
| 2011-12<br>2012-13<br>2013-14<br>2014-15<br>2015-16<br>2016-17<br>2017-18<br>2018-19<br>2019-20<br>Brian Hicker<br>(Poidevin-G<br>1983-84<br>1984-85<br>1985-86  | C Cull A S Logan L McMahon J Craig-Dobson K Tate H Kerr H Kerr R McElduff Dugald Holloway y Award Gray Player of the Season) S Frawley S Frawley S Frawley  | John Lambi<br>(Outstandin<br>1999-2000<br>2000-01<br>2001-02<br>2002-03<br>2003-04<br>2004-05<br>2005-06<br>2006-07<br>2007-08<br>2008-09  | e Award ng Captain)  J Drayton (6th)  A C Ridley (Club J F Rodgers (5th J F Rodgers (5th B Carey (AWG) D Ward (2nd) J Wright (6th) D A Butchart (2n D A Jessep (3rd)  |
| 2011-12<br>2012-13<br>2013-14<br>2014-15<br>2015-16<br>2016-17<br>2017-18<br>2018-19<br><b>2019-20</b><br><b>Brian Hicke</b><br>( <b>Poidevin-G</b><br>1983-84<br>1984-85<br>1985-86<br>1986-87                                      | C Cull A S Logan L McMahon J Craig-Dobson K Tate H Kerr H Kerr R McElduff Dugald Holloway y Award Gray Player of the Season) S Frawley S Frawley  | John Lambi<br>(Outstandin<br>1999-2000<br>2000-01<br>2001-02<br>2002-03<br>2003-04<br>2004-05<br>2005-06<br>2006-07<br>2007-08<br>2008-09<br>2009-10   | e Award ng Captain)  J Drayton (6th)  A C Ridley (Club J F Rodgers (5th B Carey (AWG) D Ward (2nd) J Wright (6th) D A Butchart (2nd) D A Jessep (3rd) A F Theobald (2rd)  |
| 2011-12<br>2012-13<br>2013-14<br>2014-15<br>2015-16<br>2016-17<br>2017-18<br>2018-19<br>2019-20<br>Brian Hicker<br>(Poidevin-G<br>1983-84<br>1984-85<br>1985-86  | C Cull A S Logan L McMahon J Craig-Dobson K Tate H Kerr H Kerr R McElduff Dugald Holloway y Award iray Player of the Season) S Frawley S Frawley S Frawley R M Oldham J Hennessy  | John Lambi<br>(Outstandin<br>1999-2000<br>2000-01<br>2001-02<br>2002-03<br>2003-04<br>2004-05<br>2005-06<br>2006-07<br>2007-08<br>2008-09<br>2009-10<br>2010-11  | e Award ng Captain)  J Drayton (6th)  A C Ridley (Club J F Rodgers (5th B Carey (AWG) D Ward (2nd) J Wright (6th) D A Butchart (2n D A Jessep (3rd) A F Theobald (2rd) W R Hay (1st)  |
| 2011-12<br>2012-13<br>2013-14<br>2014-15<br>2015-16<br>2016-17<br>2017-18<br>2018-19<br><b>2019-20</b><br><b>Brian Hicke</b><br>( <b>Poidevin-G</b><br>1983-84<br>1984-85<br>1985-86<br>1986-87<br>1987-88<br>1988-89                | C Cull A S Logan L McMahon J Craig-Dobson K Tate H Kerr H Kerr R McElduff Dugald Holloway y Award Gray Player of the Season) S Frawley S Frawley S Frawley R M Oldham J Hennessy S J Gray   | John Lambi<br>(Outstandin<br>1999-2000<br>2000-01<br>2001-02<br>2002-03<br>2003-04<br>2004-05<br>2005-06<br>2006-07<br>2007-08<br>2008-09<br>2009-10<br>2010-11<br>2011-12   | e Award ng Captain)  J Drayton (6th)  A C Ridley (Club J F Rodgers (5th B Carey (AWG) D Ward (2nd) J Wright (6th) D A Butchart (2n D A Jessep (3rd) A F Theobald (2r W R Hay (1st) T W R Kierath (2n  |
| 2011-12<br>2012-13<br>2013-14<br>2014-15<br>2015-16<br>2016-17<br>2017-18<br>2018-19<br>2019-20<br>Brian Hicker<br>(Poidevin-G<br>1983-84<br>1984-85<br>1985-86<br>1986-87<br>1987-88  | C Cull A S Logan L McMahon J Craig-Dobson K Tate H Kerr H Kerr R McElduff Dugald Holloway y Award iray Player of the Season) S Frawley S Frawley S Frawley R M Oldham J Hennessy  | John Lambi<br>(Outstandin<br>1999-2000<br>2000-01<br>2001-02<br>2002-03<br>2003-04<br>2004-05<br>2005-06<br>2006-07<br>2007-08<br>2008-09<br>2009-10<br>2010-11<br>2011-12<br>2012-13                                  | e Award ng Captain)  J Drayton (6th)  A C Ridley (Club J F Rodgers (5th B Carey (AWG) D Ward (2nd) J Wright (6th) D A Butchart (2n D A Butchart (2n A F Theobald (2r W R Hay (1st) T W R Kierath (2r) P B Murray (3rd)  |
| 2011-12<br>2012-13<br>2013-14<br>2014-15<br>2015-16<br>2016-17<br>2017-18<br>2018-19<br><b>2019-20</b><br><b>Brian Hicket</b><br>(Poidevin-G<br>1983-84<br>1984-85<br>1985-86<br>1986-87<br>1987-88<br>1988-89<br>1989-90<br>1990-91 | C Cull A S Logan L McMahon J Craig-Dobson K Tate H Kerr H Kerr R McElduff Dugald Holloway y Award Gray Player of the Season) S Frawley S Frawley R M Oldham J Hennessy S J Gray A D Smith S J Gray, M Bland   | John Lambi<br>(Outstandin<br>1999-2000<br>2000-01<br>2001-02<br>2002-03<br>2003-04<br>2004-05<br>2005-06<br>2006-07<br>2007-08<br>2008-09<br>2009-10<br>2010-11<br>2011-12<br>2012-13<br>2013-14                       | e Award ng Captain)  J Drayton (6th)  A C Ridley (Club J F Rodgers (5th B Carey (AWG) D Ward (2nd) J Wright (6th) D A Butchart (2n D A Butchart (2n D A Jessep (3rd) A F Theobald (2r W R Hay (1st) T W R Kierath (2r P B Murray (3rd) A Cowan (3rd) T W R Kierath (2r A Cowan (3rd), A   |
| 2011-12 2012-13 2013-14 2014-15 2015-16 2016-17 2017-18 2018-19 2019-20 Brian Hicket (Poidevin-Grian Hicket) 1983-84 1984-85 1985-86 1986-87 1987-88 1988-89 1989-90 1990-91 1991-92   | C Cull A S Logan L McMahon J Craig-Dobson K Tate H Kerr H Kerr R McElduff Dugald Holloway y Award iray Player of the Season) S Frawley S Frawley S Frawley R M Oldham J Hennessy S J Gray A D Smith S J Gray, M Bland A D Smith                                 | John Lambi<br>(Outstandin<br>1999-2000<br>2000-01<br>2001-02<br>2002-03<br>2003-04<br>2004-05<br>2005-06<br>2006-07<br>2007-08<br>2008-09<br>2009-10<br>2010-11<br>2011-12<br>2012-13<br>2013-14<br>2014-15<br>2015-16 | e Award ng Captain)  J Drayton (6th)  A C Ridley (Club J F Rodgers (5th B Carey (AWG) D Ward (2nd) J Wright (6th) D A Butchart (2nd D A Jessep (3rd) A F Theobald (2nd) W R Hay (1st) T W R Kierath (2nd) A Cowan (3rd) T W R Kierath (2nd) A Cowan (3rd) A Cowan (3rd) A Cowan (3rd) A Cowan (3rd)   |
| 2011-12 2012-13 2013-14 2014-15 2015-16 2016-17 2017-18 2018-19 2019-20 Brian Hicker (Poidevin-Grian Hicker) 1983-84 1984-85 1985-86 1986-87 1987-88 1988-89 1989-90 1990-91 1991-92 1992-93   | C Cull A S Logan L McMahon J Craig-Dobson K Tate H Kerr H Kerr R McElduff Dugald Holloway y Award Gray Player of the Season) S Frawley S Frawley R M Oldham J Hennessy S J Gray A D Smith S J Gray, M Bland A D Smith D Macintosh                               | John Lambi<br>(Outstandin<br>1999-2000<br>2000-01<br>2001-02<br>2002-03<br>2003-04<br>2004-05<br>2005-06<br>2006-07<br>2007-08<br>2008-09<br>2009-10<br>2010-11<br>2011-12<br>2012-13<br>2013-14<br>2014-15<br>2015-16 | e Award ng Captain)  J Drayton (6th)  A C Ridley (Club J F Rodgers (5th B Carey (AWG) D Ward (2nd) J Wright (6th) D A Butchart (2n D A Butchart (2n D A Jessep (3rd) A F Theobald (2r W R Hay (1st) T W R Kierath (2r P B Murray (3rd) A Cowan (3rd) T W R Kierath (2r A Cowan (3rd), A (4th) N C R Larkin (1st)  |
| 2011-12 2012-13 2013-14 2014-15 2015-16 2015-16 2016-17 2017-18 2018-19 2019-20 Brian Hicke (Poidevin-G 1983-84 1984-85 1985-86 1986-87 1987-88 1988-89 1989-90 1990-91 1991-92 1992-93 1993-94                                      | C Cull A S Logan L McMahon J Craig-Dobson K Tate H Kerr H Kerr R McElduff Dugald Holloway y Award iray Player of the Season) S Frawley S Frawley S Frawley R M Oldham J Hennessy S J Gray A D Smith S J Gray, M Bland A D Smith D Macintosh B I Hill            | John Lambi<br>(Outstandin<br>1999-2000<br>2000-01<br>2001-02<br>2002-03<br>2003-04<br>2004-05<br>2005-06<br>2006-07<br>2007-08<br>2008-09<br>2009-10<br>2010-11<br>2011-12<br>2012-13<br>2013-14<br>2014-15<br>2015-16 | e Award ng Captain)  J Drayton (6th)  A C Ridley (Club J F Rodgers (5th B Carey (AWG) D Ward (2nd) J Wright (6th) D A Butchart (2nd D A Butchart (2nd) A F Theobald (2nd) A F Theobald (2nd) T W R Kierath (2nd) A Cowan (3rd) T W R Kierath (2nd) A Cowan (3rd)      |
| 2011-12 2012-13 2013-14 2014-15 2015-16 2016-17 2017-18 2018-19 2019-20 Brian Hicket (Poidevin-G) 1983-84 1984-85 1985-86 1986-87 1987-88 1988-89 1989-90 1990-91 1991-92 1992-93 1993-94 1994-95                                    | C Cull A S Logan L McMahon J Craig-Dobson K Tate H Kerr H Kerr R McElduff Dugald Holloway y Award Gray Player of the Season) S Frawley S Frawley S Frawley R M Oldham J Hennessy S J Gray A D Smith S J Gray, M Bland A D Smith D Macintosh B I Hill R Rajendra | John Lambi<br>(Outstandin<br>1999-2000<br>2000-01<br>2001-02<br>2002-03<br>2003-04<br>2004-05<br>2005-06<br>2006-07<br>2007-08<br>2008-09<br>2009-10<br>2010-11<br>2011-12<br>2012-13<br>2013-14<br>2014-15<br>2015-16 | e Award ng Captain)  J Drayton (6th)  A C Ridley (Club J F Rodgers (5th B Carey (AWG) D Ward (2nd) J Wright (6th) D A Butchart (2n D A Butchart (2n D A Jessep (3rd) A F Theobald (2r W R Hay (1st) T W R Kierath (2r P B Murray (3rd) A Cowan (3rd) T W R Kierath (2r A Cowan (3rd) A Cowan (3rd) N C R Larkin (1st) A Cowan (3rd) J Larkin (2nd)                      |
| 2011-12 2012-13 2013-14 2014-15 2015-16 2015-16 2016-17 2017-18 2018-19 2019-20 Brian Hicke (Poidevin-G 1983-84 1984-85 1985-86 1986-87 1987-88 1988-89 1989-90 1990-91 1991-92 1992-93 1993-94                                      | C Cull A S Logan L McMahon J Craig-Dobson K Tate H Kerr H Kerr R McElduff Dugald Holloway y Award iray Player of the Season) S Frawley S Frawley S Frawley R M Oldham J Hennessy S J Gray A D Smith S J Gray, M Bland A D Smith D Macintosh B I Hill            | John Lambi<br>(Outstandin<br>1999-2000<br>2000-01<br>2001-02<br>2002-03<br>2003-04<br>2004-05<br>2005-06<br>2006-07<br>2007-08<br>2008-09<br>2009-10<br>2010-11<br>2011-12<br>2012-13<br>2013-14<br>2014-15<br>2015-16 | e Award ng Captain)  J Drayton (6th)  A C Ridley (Club J F Rodgers (5th B Carey (AWG) D Ward (2nd) J Wright (6th) D A Butchart (2nd D A Butchart (2nd) A F Theobald (2nd) A F Theobald (2nd) T W R Kierath (2nd) A Cowan (3rd) T W R Kierath (2nd) A Cowan (3rd) C R Larkin (1st) A Cowan (3rd) C R Larkin (1st) C C R Larkin (1st) C C R Cowan (3rd) C C R Cowan (3rd) |

> A C Ridley (Club Capt) J F Rodgers (5th) J F Rodgers (5th) B Carey (AWG) D Ward (2nd) J Wright (6th) D A Butchart (2nd) D A Butchart (2nd) D A Jessep (3rd) A F Theobald (2nd) W R Hay (1st) TWR Kierath (2nd) P B Murray (3rd) A Cowan (3rd) TWR Kierath (2nd) A Cowan (3rd), A J Grant

L Robertson, H Clark

R J Brewster, S P Jensen S D Stanton, K Whatham

| (AW Green   | pton Award<br>Shield Player of the Ye                       |
|---|---|
| 1997-98   | N French  |
| 1998-99   | D Welsh   |
| 1999-00   | L Reynolds, N Castelin                                      |
| 2000-01   | S Hinton, T Harrington                                      |
| 2001-02   | G Elliott   |
| 2002-03   | P Pathirana   |
| 2003-04   | P Pathirana   |
| 2004-05   | H Balasuriya  |
| 2005-06   | D Norris  |
| 2006-07   | A Tracey, C Aldersley                                       |
| 2007-08   | L Truashiem   |
| 2008-09   | M Ruhnau  |
| 2009-10   | A Liggins   |
| 2010-11   | J Moffat  |
| 2011-12   | K Tate  |
| 2012-13   | J Pattison  |
| 2013-14   | H Fullerton   |
| 2014-15   | N Arnold  |
| 2015-16   | M Glassock  |
| 2016-17   | M J Phoebus   |
| 2017-18   | J Rinka   |
| 2018-19   | E Fitzpatrick   |
| 2019-20   | L Reid  |
| Danny Wa  |   |
|   | ades Fielding)  |
| 2007-08   | D Ward  |
| 2008-09   | J D Crowley   |
| 2009-10   | H Balasuriya  |
| 2010-11   | A F Theobald  |
| 2011-12   | T W R Kierath   |
| 2012-13   | D Visser  |
| 2013-14   | E Arnott  |
| 2014-15   | J Maddocks  |
| 2015-16   | J D Crowley   |
| 2016-17   | E Arnott  |
| 2017-18   | T Galvin  |
| 2018-19   | T Kierath   |
| 2019-20   | J Veitch  |
|   | able T20 Player Award                                       |
|   |   |
| 2015-16   | LS Robertson  |
| 2015-16<br>2016-17  | D Mortimer  |
| 2015-16<br>2016-17<br>2017-18   |   |
| 2015-16<br>2016-17  | D Mortimer  |
| 2015–16<br>2016–17<br>2017–18<br>2018–19<br><b>2019–20</b>                                    | D Mortimer D Mortimer H Kerr                                |
| 2015–16<br>2016–17<br>2017–18<br>2018–19<br><b>2019–20</b><br><b>Tom Kierat</b>               | D Mortimer  D Mortimer  H Kerr  H Kerr                      |
| 2015–16<br>2016–17<br>2017–18<br>2018–19<br><b>2019–20</b><br><b>Tom Kierat</b><br>(The Ideal | D Mortimer  D Mortimer  H Kerr  H Kerr  th Award  Teammate) |
| 2015-16<br>2016-17<br>2017-18<br>2018-19<br><b>2019-20</b><br>Tom Kierat                      | D Mortimer  D Mortimer  H Kerr  H Kerr                      |

## Club Records: All Grades, 1864-2020

### Club Championship

Winners 2000-01, 2004-05, 2013-14; 2018-19

Runners-up 1962-63, 1963-64, 1997-98, 2002-03, 2006-07, 2008-09, 2011-12, 2014-15, 2016-17

| Club Partne | ership Records | s (Grade Cricket)       |                                |         |
|-------------|----------------|-------------------------|--------------------------------|---------|
| 1st wkt     | 337            | N C R Larkin & GJ Mail  | 1st Grade v Manly              | 2016-17 |
| 2nd wkt     | 390*           | MJ Phelps & GJ Mail     | 1st Grade v Mosman             | 2005-06 |
| 3rd wkt     | 291            | JM Taylor & JV Garner   | 1st Grade v Waverley           | 1923-24 |
| 4th wkt     | 313            | CR Jones & P O'Halloran | 2nd Grade v Mosman             | 2009-10 |
| 5th wkt     | 307            | RCM Boyce & LC Donovan  | 1st Grade v Cumberland         | 1919-20 |
| 6th wkt     | 187*           | A Wiles & T Mornane     | 4th Grade v Eastern Suburbs    | 1997-98 |
| 7th wkt     | 150*           | BW Collins & RJ Thomas  | 2nd Grade v Gordon             | 1976-77 |
| 8th wkt     | 188            | A Webster & C Graham    | 3rd Grade v Eastern Suburbs    | 1996-97 |
| 9th wkt     | 153            | S Ruff & PV James       | 2nd Grade v North Sydney       | 1968-69 |
| 10th wkt    | 154            | Al Blue & WD Cargill    | 2nd Grade v Central Cumberland | 1898-99 |
| Highest Par | tnerships (otl | ner matches)            |                                |         |
| 1st wkt     | 348            | TW Garrett & HH Lee     | 1st Grade v Albert             | 1888-89 |
| 1st wkt     | 301            | K Lahey & LReynolds     | PG v North Sydney              | 2003-04 |
| 3rd wkt     | 294            | CJ Tozer & FM Farrar    | Intervarsity v Melbourne       | 1913    |
| 4th wkt     | 239            | EF Waddy & RF Harvey    | Intervarsity v Melbourne       | 1905    |
| 9th wkt     | 232            | FE McElhone & CV Single | Intervarsity v Melbourne       | 1910    |

| Most runs in a career            | GJ Mail      | 10247 (av 50.47) |                        | 2004-2016 |
|----------------------------------|--------------|------------------|------------------------|-----------|
| Most runs in a season            | GJ Mail      | 1242 (av 77.62)  | 1st Grade              | 2009-10   |
| Highest individual score         | TW Garrett   | 274              | 1st Grade v Albert     | 1888-89   |
| Highest average in a season      | RJ Davison   | 157.8 (789 runs) | 1st Grade              | 2000-01   |
| Most wickets in a career         | JF Rodgers   | 869 (av 16.03)   |                        | 1972-2013 |
| Most wickets in a season         | J Coates     | 105 (av 6.18)    | 1st Grade              | 1871-72   |
| Best bowling in an innings       | TW Garrett   | 10-11            | 1st Grade v Singleton  | 1876-77   |
| Best bowling in a match          | HM Faithfull | 14-27            | 1st Grade v Warwick    | 1871-72   |
| Most career fielding dismissals  | AB Crompton  | 384              |                        | 1961-83   |
| Most fielding dismissals/season  | SD Stanton   | 65 (55ct, 10st)  | 1st Grade              | 2002-03   |
| Most fielding dismissals/innings | l Wilson     | 7 (3ct, 4st)     | 1st Grade v UNSW       | 1980-81   |
|                                  | S McKay      | 7 (7ct)          | 3rd Grade v Wests      | 1986-87   |
|                                  | AD Shaw      | 7 (4ct, 3st)     | 2nd Grade v Parramatta | 1987-88   |
|                                  | JD Crowley   | 7 (7ct)          | 2nd Grade v Parramatta | 2009-10   |

| Double Centu | ıries           |                      |           |         |
|--------------|-----------------|----------------------|-----------|---------|
| 274          | TW Garrett      | v Albert             | 1st Grade | 1888-89 |
| 253          | JM Taylor       | v Waverley           | 1st Grade | 1923-24 |
| 253          | EJM Cowan       | v Manly              | 1st Grade | 2006-07 |
| 246          | NCR Larkin      | v Mosman             | 1st Grade | 2017-18 |
| 240          | S Hobson        | v Parramatta         | 5th Grade | 2011-12 |
| 229*         | S Hobson        | v Hawkesbury         | 2nd Grade | 2017-18 |
| 226          | A F Theobald    | v Northern District  | 2nd Grade | 2011-12 |
| 221          | AD Forbes       | v Randwick           | 3rd Grade | 1909-10 |
| 215          | P Pathirana     | v Parramatta         | 4th Grade | 2006-07 |
| 214          | GJ Mail         | v Randwick-Petersham | 1st Grade | 2009-10 |
| 212          | GJ Mail         | v Northern District  | 1st Grade | 2009-10 |
| 211          | CJ Tozer        | v Redfern            | 2nd Grade | 1910-11 |
| 209          | JV Garner       | v Manly              | 1st Grade | 1923-24 |
| 207          | WH Gregson      | v Waverley           | 2nd Grade | 1900-01 |
| 206*         | NCR Larkin      | v Manly-Warringah    | 1st Grade | 2016-17 |
| 205*         | P Hamblin       | v Gordon             | 2nd Grade | 1986-87 |
| 202*         | IA Moran        | v Manly              | 1st Grade | 2011-12 |
| 201*         | RLP Turner      | v Marrickville       | 2nd Grade | 1935-36 |
| 201          | A Low           | v St George          | 2nd Grade | 1958-59 |
| 201          | AW Ross         | v Manly              | 1st Grade | 1926-27 |
| 200*         | MJ Phelps       | v Mosman             | 1st Grade | 2005-06 |
| 200*         | GJ Mail         | v Mosman             | 1st Grade | 2005-06 |
| 200*         | SO Henry        | v Eastern Suburbs    | 1st Grade | 2013-14 |
| 200*         | JW Hill         | v Mosman             | 2nd Grade | 2013-14 |
| Most Wickets | s in an innings |                      |           |         |
| 10-11        | TW Garrett      | v Singleton          | 1st Grade | 1876-77 |
| 10-36        | P Garrett       | v Mosman             | 2nd Grade | 1988-89 |
| 10-63        | C Alderdice     | v St George          | 2nd Grade | 1939-40 |
| 9-12         | J Coates        | v Parramatta         | 1st Grade | 1876-77 |
| 9–15         | OE Nothling     | v Marrickville       | 1st Grade | 1925-26 |
| 9–17         | A Baigent       | v Gordon             | 5th Grade | 1980-81 |
| 9-25         | R Hudson        | v Glebe              | 2nd Grade | 1943-44 |
| 9-25         | MW O'Sullivan   | v Randwick           | 2nd Grade | 1971-72 |
| 9-37         | R Wilkinson     | v Gordon             | 5th Grade | 1977–78 |
| 9–38         | S Ruff          | v Randwick           | 3rd Grade | 1968-69 |
| 9-41         | SD Grant        | v Uni of NSW         | 2nd Grade | 1974-75 |
| 9-44         | D Carney        | v Manly              | 3rd Grade | 1951-52 |
| 9-51         | DW Hanlin       | v Petersham          | 1st Grade | 1947-48 |
| 9-52         | R Harrison      | v Randwick           | 4th Grade | 1984-85 |
| 9-55         | D McDonald      | v Drummoyne          | 7th Grade | 1975-76 |
| 9-56         | R Howlett       | v Cumberland         | 5th Grade | 1977-78 |
| 9-64         | HC Delohery     | v North Sydney       | 2nd Grade | 1898-99 |
| 9-73         | H Smith         | v Petersham          | 3rd Grade | 1995-96 |
| 9-78         | SG Webb         | v Waverley           | 2nd Grade | 1922-23 |

| 14-27         HM Faithfull         v Warwick         1st Grade         1871-72           14-45         CIM McRae         v Petersham         3rd Grade         1973-74           14-75         WF Matthews         v Randwick         2nd Grade         1907-08           14-84         R Howlett         v Gordon         5th Grade         1977-78           14-106         J Farra         v Mosman         2nd Grade         1912-13           14-27         J Coates         v Albion         1st Grade         1967-80           13-54         P Dillon         v Balmain         4th Grade         1977-80           13-70         SG Webb         v Celebe         2nd Grade         1912-13           13-70         SG Webb         v Veledington         2nd Grade         1913-14           13-95         NW Broughton         v Paddington         2nd Grade         1913-14           13-96         RJA Massie         v North Sydney         1st Grade         1913-14           13-97         T Croft         v Mosman         5th Grade         1924-85           13-103         R Harrison         v Randwick         4th Grade         1924-85           13-79         T Croft         v Randwick         1st Grade<  | Most Wickets   | Most Wickets in a match |   |   |         |  |
|---|----------------|-------------------------|---|---|---------|--|
| 14-75         WF Matthews         v Randwick         2nd Grade         1907-08           14-84         R Howlett         v Gordon         5th Grade         1977-78           14-106         J Farrar         v Mosman         2nd Grade         1912-13           14-7         J Coates         v Albion         1st Grade         1867-68           13-54         P Dillon         v Balmain         4th Grade         1979-80           13-70         SG Webb         v Glebe         2nd Grade         1922-23           13-80         RJA Massie         v Sydney         1st Grade         1913-14           13-95         NW Broughton         v Paddington         2nd Grade         1913-14           13-96         RJA Massie         v North Sydney         1st Grade         1913-14           13-97         T Croft         v Mosman         5th Grade         1998-99           13-103         R Harrison         v Randwick         4th Grade         1998-99           13-2-7         TW Garrett         v Catterbury         1st Grade         1994-95           13-2-7         TW Garrett         v Catterbury         1st Grade         1914-15           13-7         TW Grade         Citchert         1904-25 <td>14-27</td> <td>HM Faithfull</td> <td>v Warwick</td> <td>1st Grade</td> <td>1871-72</td> | 14-27          | HM Faithfull            | v Warwick                                 | 1st Grade                                   | 1871-72 |  |
| 14-84         R Howlett         v Gordon         5th Grade         1977-78           14-106         J Farrar         v Mosman         2nd Grade         1912-13           14-7         J Coates         v Albion         1st Grade         1867-68           13-54         P Dillon         v Balmain         4th Grade         1979-80           13-70         SG Webb         v Glebe         2nd Grade         1922-23           13-80         RJA Massie         v Sydney         1st Grade         1913-14           13-95         NWB Broughton         v Paddington         2nd Grade         1913-14           13-96         RJA Massie         v North Sydney         1st Grade         1913-14           13-97         T Croft         v Mosman         5th Grade         1913-14           13-97         T Croft         v Mosman         5th Grade         1998-99           13-103         R Harrison         v Randwick         4th Grade         1988-85           13-2         TW Garrett         v Canterbury         1st Grade         1984-85           13-2         TW Garrett         v Canterbury         1st Grade         1914-15           JM Taylor         141**         v Randwick         1st Grade  | 14-45          | CIM McRae               | v Petersham                               | 3rd Grade                                   | 1973-74 |  |
| 14-106         J Farrar         v Mosman         2nd Grade         1912-13           14-?         J Coates         v Albion         1st Grade         1867-68           13-54         P Dillon         v Balmain         4th Grade         1979-80           13-70         SG Webb         v Glebe         2nd Grade         1922-23           13-80         RJA Massie         v Sydney         1st Grade         1913-14           13-95         NW Broughton         v Paddington         2nd Grade         1913-14           13-96         RJA Massie         v North Sydney         1st Grade         1913-14           13-97         T Croft         v Mosman         5th Grade         1998-99           13-103         R Harrison         v Randwick         4th Grade         1984-85           13-2         TW Garrett         v Canterbury         1st Grade         1984-85           13-2         TW Garrett         v Canterbury         1st Grade         1983-94           Century on devut for SUCC in Grade Cricket           Cantury on   | 14-75          | WF Matthews             | v Randwick                                | 2nd Grade                                   | 1907-08 |  |
| 14-?         J Coates         v Albion         1st Grade         1867-68           13-54         P Dillon         v Balmain         4th Grade         1979-80           13-70         SG Webb         v Glebe         2nd Grade         1922-23           13-80         RJA Massie         v Sydney         1st Grade         1913-14           13-95         NW Broughton         v Paddington         2nd Grade         1913-14           13-96         RJA Massie         v North Sydney         1st Grade         1913-14           13-97         T Croft         v Mosman         5th Grade         1998-99           13-103         R Harrison         v Randwick         4th Grade         1988-85           13-?         TW Garrett         v Canterbury         1st Grade         1893-94           Century on debut for SUCC in Grade Cricket           Century on debut for SUCC in Grade Cricket           Century on debut for SUCC in Grade Cricket           AR Muir         100         v Leichhardt         2nd Grade         1914-15           JM Taylor         141*         v Randwick         1st Grade         1914-15           JM Taylor         141*         v Randwick         1st  | 14-84          | R Howlett               | v Gordon                                  | 5th Grade                                   | 1977-78 |  |
| 13-54         P Dillon         v Balmain         4th Grade         1979-80           13-70         SG Webb         v Glebe         2nd Grade         1922-23           13-80         RJA Massie         v Sydney         1st Grade         1913-14           13-95         NW Broughton         v Paddington         2nd Grade         1913-14           13-96         RJA Massie         v North Sydney         1st Grade         1991-14           13-97         T Croft         v Mosman         5th Grade         1998-99           13-103         R Harrison         v Randwick         4th Grade         1984-85           13-?         TW Garrett         v Canterbury         1st Grade         1989-94           Century on debut for SUCC in Grade Cricket           Century on debut for SUCC in Grade Cricket           AR Muir         100         v Leichhardt         2nd Grade         1914-15           JM Taylor         141*         v Randwick         1st Grade         1922-23           HV Single         100         v Randwick         3rd Grade         1924-25           BI Hill         118         v Balmain         2nd Grade         1991-92           PW Logan         15   | 14-106         | J Farrar                | v Mosman                                  | 2nd Grade                                   | 1912-13 |  |
| 13-70         SG Webb         v Glebe         2nd Grade         1922-23           13-80         RJA Massie         v Sydney         1st Grade         1913-14           13-95         NW Broughton         v Paddington         2nd Grade         1913-14           13-96         RJA Massie         v North Sydney         1st Grade         1913-14           13-97         T Croft         v Mosman         5th Grade         1998-99           13-103         R Harrison         v Randwick         4th Grade         1984-85           13-?         TW Garrett         v Canterbury         1st Grade         1893-94           Century on debut for SUCC in Grade Cricket           AR Muir         100         v Leichhardt         2nd Grade         1914-15           JM Taylor         141*         v Randwick         1st Grade         1922-23           HV Single         100         v Randwick         3rd Grade         1991-92           PW Logan         115         v Sutherland         5th Grade         1991-92           PW Logan         115         v Balmain         2nd Grade         1991-92           D Townsend         101         v Balmain         2nd Grade         1991-92   | 14-?           | J Coates                | v Albion                                  | 1st Grade                                   | 1867-68 |  |
| 13-80         RJA Massie         v Sydney         1st Grade         1913-14           13-95         NW Broughton         v Paddington         2nd Grade         1913-14           13-96         RJA Massie         v North Sydney         1st Grade         1913-14           13-97         T Croft         v Mosman         5th Grade         1998-99           13-103         R Harrison         v Randwick         4th Grade         1984-85           13-7         TW Garrett         v Canterbury         1st Grade         1893-94           Century on debut for SUCC in Grade Cricket           Century on debut for SUCC in Grade Cricket           AR Muir         100         v Leichhardt         2nd Grade         1914-15           JM Taylor         141*         v Randwick         1st Grade         1922-23           HV Single         100         v Randwick         3rd Grade         1924-25           BI Hill         118         v Balmain         2nd Grade         1991-92           PW Logan         115         v Sutherland         5th Grade         1978-79           D Townsend         101         v Balmain         2nd Grade         1991-92           M Hackett         127* </td <td>13-54</td> <td>P Dillon</td> <td>v Balmain</td> <td>4th Grade</td> <td>1979-80</td>                   | 13-54          | P Dillon                | v Balmain                                 | 4th Grade                                   | 1979-80 |  |
| 13-95         NW Broughton         v Paddington         2nd Grade         1913-14           13-96         RJA Massie         v North Sydney         1st Grade         1913-14           13-97         T Croft         v Mosman         5th Grade         1998-99           13-103         R Harrison         v Randwick         4th Grade         1984-85           13-?         TW Garrett         v Canterbury         1st Grade         1893-94           Century on debut for SUCC in Grade Cricket           AR Muir         100         v Leichhardt         2nd Grade         1914-15           JM Taylor         141*         v Randwick         1st Grade         1922-23           HV Single         100         v Randwick         3rd Grade         1924-25           BI Hill         118         v Balmain         2nd Grade         1991-92           PW Logan         115         v Sutherland         5th Grade         1978-79           D Townsend         101         v Balmain         2nd Grade         1991-92           M Hackett         127*         v Bankstown         5th Grade         2007-08           HN Clark         120         v Randwick Petersham         6th Grade         2011-12   | 13-70          | SG Webb                 | v Glebe                                   | 2nd Grade                                   | 1922-23 |  |
| 13-96         RJA Massie         v North Sydney         1st Grade         1913-14           13-97         T Croft         v Mosman         5th Grade         1998-99           13-103         R Harrison         v Randwick         4th Grade         1984-85           13-?         TW Garrett         v Canterbury         1st Grade         1893-94           Century on debut for SUCC in Grade Cricket           AR Muir         100         v Leichhardt         2nd Grade         1914-15           JM Taylor         141*         v Randwick         1st Grade         1922-23           HV Single         100         v Randwick         3rd Grade         1924-25           BI Hill         118         v Balmain         2nd Grade         1991-92           PW Logan         115         v Sutherland         5th Grade         1991-92           D Townsend         101         v Balmain         2nd Grade         1991-92           D Baffsky         124*         v Balmain         3rd Grade         1991-92           M Hackett         127*         v Bankstown         5th Grade         2007-08           HN Clark         120         v Randwick Petersham         6th Grade         2010-11     <  | 13-80          | RJA Massie              | v Sydney                                  | 1st Grade                                   | 1913-14 |  |
| 13-97         T Croft         v Mosman         5th Grade         1998-99           13-103         R Harrison         v Randwick         4th Grade         1984-85           13-?         TW Garrett         v Canterbury         1st Grade         1893-94           Century on debut for SUCC in Grade Cricket           AR Muir         100         v Leichhardt         2nd Grade         1914-15           JM Taylor         141*         v Randwick         1st Grade         1922-23           HV Single         100         v Randwick         3rd Grade         1922-25           BI Hill         118         v Balmain         2nd Grade         1991-92           PW Logan         115         v Sutherland         5th Grade         1978-79           D Townsend         101         v Balmain         2nd Grade         1991-92           D Baffsky         124*         v Balmain         3rd Grade         1991-92           M Hackett         127*         v Bankstown         5th Grade         2007-08           HN Clark         120         v Randwick Petersham         6th Grade         2010-11           W Capps         153*         v UNSW         6th Grade         2011-12           B Trevor-J   | 13-95          | NW Broughton            | v Paddington                              | 2nd Grade                                   | 1913-14 |  |
| 13-103         R Harrison         v Randwick         4th Grade         1984-85           13-?         TW Garrett         v Canterbury         1st Grade         1893-94           Century on debut for SUCC in Grade Cricket           AR Muir         100         v Leichhardt         2nd Grade         1914-15           JM Taylor         141*         v Randwick         1st Grade         1922-23           HV Single         100         v Randwick         3rd Grade         1924-25           BI Hill         118         v Balmain         2nd Grade         1991-92           PW Logan         115         v Sutherland         5th Grade         1978-79           D Townsend         101         v Balmain         2nd Grade         1991-92           D Baffsky         124*         v Balmain         3rd Grade         1991-92           M Hackett         127*         v Bankstown         5th Grade         2007-08           HN Clark         120         v Randwick Petersham         6th Grade         2011-12           S Hobson         240         v Parramatta         5th Grade         2011-12           B Trevor-Jones         115         v Manly         2nd Grade         2014-15  | 13-96          | RJA Massie              | v North Sydney                            | 1st Grade                                   | 1913-14 |  |
| 13-?         TW Garrett         v Canterbury         1st Grade         1893-94           Century on debut for SUCC in Grade Cricket         SUCC in Grade Cricket           AR Muir         100         v Leichhardt         2nd Grade         1914-15           JM Taylor         141*         v Randwick         1st Grade         1922-23           HV Single         100         v Randwick         3rd Grade         1924-25           BI Hill         118         v Balmain         2nd Grade         1991-92           PW Logan         115         v Sutherland         5th Grade         1978-79           D Townsend         101         v Balmain         2nd Grade         1991-92           D Baffsky         124*         v Balmain         3rd Grade         1991-92           M Hackett         127*         v Bankstown         5th Grade         2007-08           HN Clark         120         v Randwick Petersham         6th Grade         2011-12           S Hobson         240         v Parramatta         5th Grade         2011-12           B Trevor-Jones         115         v Manly         2nd Grade         2014-15           M Lowen         118*         v Western Suburbs         6th Grade         201  | 13-97          | T Croft                 | v Mosman                                  | 5th Grade                                   | 1998-99 |  |
| Century on debut for SUCC in Grade Cricket           AR Muir         100         v Leichhardt         2nd Grade         1914-15           JM Taylor         141*         v Randwick         1st Grade         1922-23           HV Single         100         v Randwick         3rd Grade         1924-25           BI Hill         118         v Balmain         2nd Grade         1991-92           PW Logan         115         v Sutherland         5th Grade         1978-79           D Townsend         101         v Balmain         2nd Grade         1991-92           D Baffsky         124*         v Balmain         3rd Grade         1991-92           M Hackett         127*         v Bankstown         5th Grade         2007-08           HN Clark         120         v Randwick Petersham         6th Grade         2010-11           W Capps         153*         v UNSW         6th Grade         2011-12           S Hobson         240         v Parramatta         5th Grade         2011-12           B Trevor-Jones         115         v Manly         2nd Grade         2014-15           M Lowen         118*         v Western Suburbs         6th Grade         2014-15           D Morti   | 13-103         | R Harrison              | v Randwick                                | 4th Grade                                   | 1984-85 |  |
| AR Muir       100       v Leichhardt       2nd Grade       1914-15         JM Taylor       141*       v Randwick       1st Grade       1922-23         HV Single       100       v Randwick       3rd Grade       1924-25         BI Hill       118       v Balmain       2nd Grade       1991-92         PW Logan       115       v Sutherland       5th Grade       1978-79         D Townsend       101       v Balmain       2nd Grade       1991-92         D Baffsky       124*       v Balmain       3rd Grade       1991-92         M Hackett       127*       v Bankstown       5th Grade       2007-08         HN Clark       120       v Randwick Petersham       6th Grade       2010-11         W Capps       153*       v UNSW       6th Grade       2011-12         S Hobson       240       v Parramatta       5th Grade       2011-12         B Trevor-Jones       115       v Manly       2nd Grade       2014-15         M Lowen       118*       v Western Suburbs       6th Grade       2014-15         D Mortimer scored 122 against Hawkesbury in 1st Grade in 2016-17, in his first innings for SUCC, but in his fourth match.  | 13-?           | TW Garrett              | v Canterbury                              | 1st Grade                                   | 1893-94 |  |
| JM Taylor         141*         v Randwick         1st Grade         1922-23           HV Single         100         v Randwick         3rd Grade         1924-25           BI Hill         118         v Balmain         2nd Grade         1991-92           PW Logan         115         v Sutherland         5th Grade         1978-79           D Townsend         101         v Balmain         2nd Grade         1991-92           D Baffsky         124*         v Bankstown         3rd Grade         1991-92           M Hackett         127*         v Bankstown         5th Grade         2007-08           HN Clark         120         v Randwick Petersham         6th Grade         2010-11           W Capps         153*         v UNSW         6th Grade         2011-12           S Hobson         240         v Parramatta         5th Grade         2011-12           B Trevor-Jones         115         v Manly         2nd Grade         2014-15           M Lowen         118*         v Western Suburbs         6th Grade         2014-15           D Mortimer scored         122 against Hawkesbury in 1st Grade in 2016-17, in his first innings for SUCC, but in his fourth match.   | Century on de  | but for SUCC in         | Grade Cricket                             |   |         |  |
| HV Single       100       v Randwick       3rd Grade       1924-25         BI Hill       118       v Balmain       2nd Grade       1991-92         PW Logan       115       v Sutherland       5th Grade       1978-79         D Townsend       101       v Balmain       2nd Grade       1991-92         D Baffsky       124*       v Balmain       3rd Grade       1991-92         M Hackett       127*       v Bankstown       5th Grade       2007-08         HN Clark       120       v Randwick Petersham       6th Grade       2010-11         W Capps       153*       v UNSW       6th Grade       2011-12         S Hobson       240       v Parramatta       5th Grade       2011-12         B Trevor-Jones       115       v Manly       2nd Grade       2014-15         M Lowen       118*       v Western Suburbs       6th Grade       2014-15         D Mortimer scored 122 against Hawkesbury in 1st Grade in 2016-17, in his first innings for SUCC, but in his fourth match.   | AR Muir        | 100                     | v Leichhardt                              | 2nd Grade                                   | 1914-15 |  |
| Bl Hill         118         v Balmain         2nd Grade         1991-92           PW Logan         115         v Sutherland         5th Grade         1978-79           D Townsend         101         v Balmain         2nd Grade         1991-92           D Baffsky         124*         v Balmain         3rd Grade         1991-92           M Hackett         127*         v Bankstown         5th Grade         2007-08           HN Clark         120         v Randwick Petersham         6th Grade         2010-11           W Capps         153*         v UNSW         6th Grade         2011-12           S Hobson         240         v Parramatta         5th Grade         2011-12           B Trevor-Jones         115         v Manly         2nd Grade         2014-15           M Lowen         118*         v Western Suburbs         6th Grade         2014-15           D Mortimer scored 122 against Hawkesbury in 1st Grade in 2016-17, in his first innings for SUCC, but in his fourth match.         2014-15  | JM Taylor      | 141*                    | v Randwick                                | 1st Grade                                   | 1922-23 |  |
| PW Logan         115         v Sutherland         5th Grade         1978-79           D Townsend         101         v Balmain         2nd Grade         1991-92           D Baffsky         124*         v Balmain         3rd Grade         1991-92           M Hackett         127*         v Bankstown         5th Grade         2007-08           HN Clark         120         v Randwick Petersham         6th Grade         2010-11           W Capps         153*         v UNSW         6th Grade         2011-12           S Hobson         240         v Parramatta         5th Grade         2011-12           B Trevor-Jones         115         v Manly         2nd Grade         2014-15           M Lowen         118*         v Western Suburbs         6th Grade         2014-15           D Mortimer scored         122 against Hawkesbury in 1st Grade in 2016-17, in his first innings for SUCC, but in his fourth match.  | HV Single      | 100                     | v Randwick                                | 3rd Grade                                   | 1924-25 |  |
| D Townsend         101         v Balmain         2nd Grade         1991–92           D Baffsky         124*         v Balmain         3rd Grade         1991–92           M Hackett         127*         v Bankstown         5th Grade         2007–08           HN Clark         120         v Randwick Petersham         6th Grade         2010–11           W Capps         153*         v UNSW         6th Grade         2011–12           S Hobson         240         v Parramatta         5th Grade         2011–12           B Trevor-Jones         115         v Manly         2nd Grade         2014–15           M Lowen         118*         v Western Suburbs         6th Grade         2014–15           D Mortimer scored         122 against Hawkesbury in 1st Grade in 2016–17, in his first innings for SUCC, but in his fourth match.  | BI Hill        | 118                     | v Balmain                                 | 2nd Grade                                   | 1991-92 |  |
| D Baffsky       124*       v Balmain       3rd Grade       1991–92         M Hackett       127*       v Bankstown       5th Grade       2007–08         HN Clark       120       v Randwick Petersham       6th Grade       2010–11         W Capps       153*       v UNSW       6th Grade       2011–12         S Hobson       240       v Parramatta       5th Grade       2011–12         B Trevor-Jones       115       v Manly       2nd Grade       2014–15         M Lowen       118*       v Western Suburbs       6th Grade       2014–15         D Mortimer scored 122 against Hawkesbury in 1st Grade in 2016–17, in his first innings for SUCC, but in his fourth match.   | PW Logan       | 115                     | v Sutherland                              | 5th Grade                                   | 1978-79 |  |
| M Hackett 127* v Bankstown 5th Grade 2007-08  HN Clark 120 v Randwick Petersham 6th Grade 2010-11  W Capps 153* v UNSW 6th Grade 2011-12  S Hobson 240 v Parramatta 5th Grade 2011-12  B Trevor-Jones 115 v Manly 2nd Grade 2014-15  M Lowen 118* v Western Suburbs 6th Grade 2014-15  D Mortimer scored 122 against Hawkesbury in 1st Grade in 2016-17, in his first innings for SUCC, but in his fourth match.  | D Townsend     | 101                     | v Balmain                                 | 2nd Grade                                   | 1991-92 |  |
| HN Clark 120 v Randwick Petersham 6th Grade 2010–11 W Capps 153* v UNSW 6th Grade 2011–12 S Hobson 240 v Parramatta 5th Grade 2011–12 B Trevor-Jones 115 v Manly 2nd Grade 2014–15 M Lowen 118* v Western Suburbs 6th Grade 2014–15 D Mortimer scored 122 against Hawkesbury in 1st Grade in 2016–17, in his first innings for SUCC, but in his fourth match.   | D Baffsky      | 124*                    | v Balmain                                 | 3rd Grade                                   | 1991-92 |  |
| W Capps         153*         v UNSW         6th Grade         2011-12           S Hobson         240         v Parramatta         5th Grade         2011-12           B Trevor-Jones         115         v Manly         2nd Grade         2014-15           M Lowen         118*         v Western Suburbs         6th Grade         2014-15           D Mortimer scored         122 against Hawkesbury in 1st Grade in 2016-17, in his first innings for SUCC, but in his fourth match.   | M Hackett      | 127*                    | v Bankstown                               | 5th Grade                                   | 2007-08 |  |
| S Hobson 240 v Parramatta 5th Grade 2011–12  B Trevor-Jones 115 v Manly 2nd Grade 2014–15  M Lowen 118* v Western Suburbs 6th Grade 2014–15  D Mortimer scored 122 against Hawkesbury in 1st Grade in 2016–17, in his first innings for SUCC, but in his fourth match.  | HN Clark       | 120                     | v Randwick Petersham                      | 6th Grade                                   | 2010-11 |  |
| B Trevor-Jones 115 v Manly 2nd Grade 2014-15  M Lowen 118* v Western Suburbs 6th Grade 2014-15  D Mortimer scored 122 against Hawkesbury in 1st Grade in 2016-17, in his first innings for SUCC, but in his fourth match.   | W Capps        | 153*                    | v UNSW                                    | 6th Grade                                   | 2011-12 |  |
| M Lowen 118* v Western Suburbs 6th Grade 2014–15  D Mortimer scored 122 against Hawkesbury in 1st Grade in 2016–17, in his first innings for SUCC, but in his fourth match.   | S Hobson       | 240                     | v Parramatta                              | 5th Grade                                   | 2011-12 |  |
| D Mortimer scored 122 against Hawkesbury in 1st Grade in 2016–17, in his first innings for SUCC, but in his fourth match.   | B Trevor-Jones | 115                     | v Manly                                   | 2nd Grade                                   | 2014-15 |  |
| · · · · · · · · · · · · · · · · · · ·   | M Lowen        | 118*                    | v Western Suburbs                         | 6th Grade                                   | 2014-15 |  |
| BJ Walsh 125* v Sydney 3rd Grade 2019–20  | D Mortimer sco | red 122 against H       | awkesbury in 1st Grade in 2016-17, in his | first innings for SUCC, but in his fourth m | atch.   |  |
|   | BJ Walsh       | 125*                    | v Sydney                                  | 3rd Grade                                   | 2019-20 |  |

89

ANNUAL REPORT 2019-20 // Sydney University Cricket Club // ANNUAL REPORT 2019-20

### Club Records: 1854-93

FOR SEVERAL YEARS, THE CLUB'S ANNUAL REPORT HAS CARRIED THE CLUB'S RECORDS SINCE THE COMMENCEMENT OF THE GRADE COMPETITION IN 1893-94. THE CLUB WAS, HOWEVER, ESTABLISHED IN 1864 AND FOR THIRTY YEARS BEFORE THE GRADE COMPETITION WAS FORMED, IT COMPETED AS ONE OF THE LEADING CLUBS IN SYDNEY.

The following records are taken from all available published sources, including newspapers, club annual reports and sporting periodicals. For some seasons, full details exist for all the club's First Eleven matches: in other seasons, the records are incomplete. For example, in 1873–74 the club played 11 matches, but details have survived of only nine; in 1874–75, 13 games were played, of which only eleven were reported. It is doubtful that these figures can be improved unless some unpublished source (such as scorebooks) is discovered.

In the early years of Sydney cricket it was common for scores to be published without full bowling analyses. Where it is known from a published score that a bowler took wickets, but the full analysis is not available, those wickets are identified by the + symbol. For example, Tom Garrett's figures are 622 (545+77) wickets for 5891 runs, average 10.81.

This means that, in games for which the full analysis is known, he took 545 wickets for 5891 runs at an average of 10.81, but he also took 77 wickets for which no analysis is available.

As early as 1866, the University club fielded Second and Third Elevens. The scores of these matches were published so erratically and infrequently that it is not possible to compile meaningful records from them. All records listed below refer to matches played by the University 1st Eleven.

### **Challenge Cup**

Between 1870 and 1878, the "senior" clubs in Sydney (Albert, Warwick, University, East Sydney and Newtown) competed for a Challenge Cup. University held the Challenge Cup in 1871–72 after defeating the holder, Warwick, by an innings and 98 runs. Albert won the Cup from University later in the same season.

### **Holdsworth-Gardyne Cup**

The Holdsworth-Gardyne Cup was donated for competition between the senior Sydney cricket clubs in 1881–82. Sydney University won the Cup in 1882–83 and 1883–84. After successfully defending the Cup on three occasions, Sydney University became, under the competition rules, the permanent holder of the Cup.

| Highest to | tals fo | or Unive               | rsity           |         |                   |      |        |
|------------|---------|------------------------|-----------------|---------|-------------------|------|--------|
| 635        | v Alb   | ert                    |                 |         | 1888              | -89  |        |
| 496        | v Wa    | rwick                  |                 |         | 1892              | -93  |        |
| 423        | v Me    | lbourne l              | Jniversity      | /       | 1880              | -81  |        |
| Highest ag | gainst  | for Univ               | ersity          |         |                   |      |        |
| 376        | v Me    | v Melbourne University |                 | /       | 1879 <sup>-</sup> | -80  |        |
| Lowest to  | tals by | Univers                | sity            |         |                   |      |        |
| 23         | v Alb   | ert                    |                 |         | 1875·             | -76  |        |
|            | v Ne    | wcastle                |                 |         | 1871-             | -72  |        |
| 25         | v Wa    | rwick                  |                 |         | 1870              | -71  |        |
| 26         | v Alb   | ert                    |                 |         | 1872 <sup>-</sup> | -73  |        |
|            | v Wa    | rwick                  |                 |         | 1868              | -69  |        |
| Lowest to  | tals aç | ainst Ur               | niversity       |         |                   |      |        |
| 14         | v Ma    | v Manly                |                 | 1872-73 |                   |      |        |
| 16         | v Red   | dfern                  |                 | 1874-75 |                   |      |        |
| 23         | v Eas   | st Sydney              | /               | 1873-74 |                   |      |        |
| 27         | v Par   | ramatta <i>i</i>       | Alfred          | 1876-77 |                   |      |        |
|            | v Ne    | wtown                  |                 | 1873-74 |                   |      |        |
| 500 runs i | n a se  | ason                   |                 |         |                   |      |        |
| 620        | TW      | Garrett                |                 |         | 1888              | -89  |        |
| 616        | SPJ     | ones                   |                 |         | 1880              | -81  |        |
| Individual | score   | s of 200               | or more         |         |                   |      |        |
| 274        | TW      | Garrett v              | Albert          |         | 1888              | -89  |        |
| Highest pa | artner  | ships                  |                 |         |                   |      |        |
| 1st wicket | 348     | T W Ga<br>H H Le       | arrett and<br>e | l v     | Albert            | 18   | 888-89 |
| 1st wicket | 211     | S P Jor<br>R C All     | nes and<br>en   | V       | Albert            | 18   | 881-82 |
| 1500 runs  | in 1st  | XI matcl               | nes             |         |                   |      |        |
| Batsman    | (       | Career                 | Inns            | NO      | HS                | Runs | Ave    |
| T W Garret | t 1     | 873-98                 | 219             | 8       | 274               | 5017 | 23.77  |
| T Powell   | 1       | 871-89                 | 197             | 16      | 88                | 3367 | 18.60  |
| S P Jones  | 1       | 880-97                 | 105             | 12      | 138               | 3229 | 34.72  |

3086 25.93

2366 15.07

1868 12.79

11.53

1925

| Fifty w | Fifty wickets in a season |         |  |  |  |
|---------|---------------------------|---------|--|--|--|
| 105     | J Coates                  | 1871-72 |  |  |  |
| 82      | H M Faithfull             | 1871-72 |  |  |  |
| 76      | H M Faithfull             | 1878-79 |  |  |  |
| 57      | H M Faithfull             | 1881-82 |  |  |  |
| 55      | T W Garrett               | 1876-77 |  |  |  |
| 51      | T W Garrett               | 1889-90 |  |  |  |

Note: in 1871–72 Coates (105 wickets) and Faithfull (82 wickets) both achieved a bowling average of 6.18. University used only four bowlers in the season of 15 matches.

In 1859-60, before the establishment of the present club, John Kinloch took 54 wickets in 8 recorded matches for Sydney University at an average of 3.43.

| Eight or m         | Eight or more wickets in an innings |                     |         |  |  |  |
|--------------------|-------------------------------------|---------------------|---------|--|--|--|
| 10-11              | T W Garrett                         | v Singleton         | 1876-77 |  |  |  |
| 9-12               | J Coates                            | v Parramatta Alfred | 1876-77 |  |  |  |
| 8 (no<br>analysis) | H M Faithfull                       | v Newtown           | 1866-67 |  |  |  |
| 8-15               | T W Garrett                         | v Conservative CC   | 1885-86 |  |  |  |
| 8-18               | T W Garrett                         | v Carlton           | 1880-81 |  |  |  |
| 8-21               | T W Garrett                         | v South Sydney      | 1876-77 |  |  |  |
| 8-24               | H M Faithfull                       | v Toxteth           | 1873-74 |  |  |  |
| 8-38               | H M Faithfull                       | v Bathurst          | 1872-73 |  |  |  |
| 8-47               | J Coates                            | v Albert            | 1874-75 |  |  |  |

Note: in 1859–60, before the establishment of the present club, John Kinloch took 8 wickets (no analysis recorded) for Sydney University against the Surry Club.

| Other o | utstanding analyse | s           |         |
|---------|--------------------|-------------|---------|
| 7-6     | H M Faithfull      | v Redfern   | 1874-75 |
| 6-5     | T W Garrett        | v Belvidere | 1879-80 |
| 5-4     | J Sheridan         | v Albert    | 1873-74 |
| 5-6     | T H Iceton         | v Manly     | 1872-73 |

Note: in 1859-60, before the establishment of the present club, John Kinloch took 5-7 for Sydney University against Fort Denison.

| Twelve or more wickets in a match     |   |   |  |  |  |
|---------------------------------------|---|---|--|--|--|
| (7-11 and 7-16)                       | H M Faithfull   | v Warwick   | 1871-72  |  |  |
| (7 and 7,<br>no analysis<br>recorded) | J Coates  | v Albion  | 1867-68  |  |  |
| (6-20 and 7-20)                       | H M Faithfull   | v Warwick   | 1881-82  |  |  |
| (4-36 and 8-38)                       | H M Faithfull   | v Bathurst  | 1872-73  |  |  |
| Four wickets in five balls            |   |   |  |  |  |
| D W Gregory v Bathurst 1874-75        |   |   |  |  |  |
|                                       | (7-11 and 7-16)  (7 and 7, no analysis recorded)  (6-20 and 7-20)  (4-36 and 8-38)  ickets in five ball | (7-11 and 7-16) H M Faithfull (7 and 7, J Coates no analysis recorded) (6-20 and 7-20) H M Faithfull (4-36 and 8-38) H M Faithfull ickets in five balls | (7-11 and 7-16) H M Faithfull v Warwick  (7 and 7, J Coates v Albion no analysis recorded)  (6-20 and 7-20) H M Faithfull v Warwick  (4-36 and 8-38) H M Faithfull v Bathurst ickets in five balls |  |  |

| 150 wickets in | lst XI match | nes          |      |       |
|----------------|--------------|--------------|------|-------|
| Bowler         | Career       | Wkts         | Runs | Ave   |
| T W Garrett    | 1873-98      | 622 (545+77) | 5891 | 10.81 |
| H M Faithfull  | 1865-86      | 619 (542+67) | 4883 | 9.01  |
| J Coates       | 1866-85      | 501 (411+90) | 3408 | 8.29  |
| T H Iceton     | 1867-83      | 262 (198+64) | 1960 | 9.89  |
| S P Jones      | 1880-97      | 185 (167+18) | 2022 | 12.11 |
| T Powell       | 1871-89      | 171 (141+30) | 1803 | 12.78 |

Note: in 18 recorded matches for Sydney University between 1853–54 and 1860–61, before the establishment of the present club, John Kinloch took 133 wickets (76+57) at a known average of 3.85. He took ten wickets in a match on five occasions and five wickets in an innings on 15 occasions.

### Ten wickets and 100 runs in a match

T W Garrett, 6–24 and 5–61 and 56 and 49 not out v Ivanhoe 1892–93

R C Allen

J Coates

H M Faithfull

T H Iceton

1876-97

1866-85

1865-86

1867-83

133

169

183

155

14

12

16

112

102

73

61

### First Grade Records

(Since 1893-94)

| Premiers                 | 1909–10 (J B Lane capt); 1911–12 (J B Lane); 1913–14 (W J Stack); 2002–03 (S D Stanton);<br>2004–05 (S D Stanton); 2010–11 (W R Hay); 2011–12 (G J Mail); 2013–14 (GJ Mail); 2016–17 (NCR Larkin) |
|--------------------------|---|
| Minor Premiers           | 2013-14 (GJ Mail); 2016-17 (NCR Larkin); 2018-19 (LS Robertson)   |
| Runners-up               | 1912–13 ( B Lane); 1923–24 (JM Taylor); 1924–25 (JM Taylor); 1929–30 (JEP Hogg)<br>2008–09 (GJ Mail); 2017–18 (NCR Larkin); 2018–19 (LS Robertson); 2019–20 (LS Robertson)                        |
| Semi-finalists           | 1956–57 (K Sheffield); 2006–07 (S D Stanton)  |
| Qualifying finalist      | 2000-01 (J M Stewart); 2007-08 (G J Mail); 2009-10 (G J Mail)   |
| Limited Overs Champions  | 2010-11 (W R Hay); 2017-18 (LS Robertson); 2019-20 (LS Robertson)   |
| Limited Overs Runners-up | 1997-98 (B I Hill); 2009-10 (W R Hay); 2018-19 (LS Robertson)   |
| Limited Overs: (Semi)    | 1972–73 (IE Fisher, Rothmans Cup, Quarter-finals); 2003–04 (S D Stanton); 2004–05 (S D Stanton); 2011–12 (G J Mail); 2016–17 (Quarter-finals, N C R Larkin)                                       |
| Twenty 20 Runners-up     | 2009-10 (W R Hay); 2011-12 (I A Moran); 2015-16 (N C R Larkin); 2018-19 (LS Robertson)  |

| Most runs in a season            | G J Mail     | 1242                 | (av 77.62)            | 2009-10 |
|----------------------------------|--------------|----------------------|-----------------------|---------|
| Highest individual score         | J M Taylor   | 253                  | v Waverley            | 1923-24 |
|                                  | E J M Cowan  | 253                  | v Manly               | 2006-07 |
| Highest average in a season      | R J Davison  | 157.8                | (789 runs)            | 2000-01 |
| Most wickets in a season         | R J A Massie | 69                   | (av 10.4)             | 1913-14 |
| Best bowling average             | R J A Massie | 10.4                 | (69 wickets)          | 1913-14 |
| Best bowling in an innings       | O E Nothling | 9-15                 | v Marrickville        | 1925-26 |
| Best bowling in a match          | R J A Massie | 13-80                | v Sydney              | 1913-14 |
| Best all-round performance       | G J Mail     | 1242 runs (av 77.63) | 31 wickets (av 17.94) | 2009-10 |
| Most fielding dismissals/season  | S D Stanton  | 65                   | (55ct, 10st)          | 2002-03 |
| Most fielding dismissals/innings | l Wilson     | 7 (3ct, 4st)         | v UNSW                | 1980-81 |

| Highest partnership | s    |                           |                     |         |
|---------------------|------|---------------------------|---------------------|---------|
| 1st wkt             | 337  | N C R Larkin & G J Mail   | v Manly             | 2016-17 |
| 2nd wkt             | 390* | M J Phelps & G J Mail     | v Mosman            | 2005-06 |
| 3rd wkt             | 291  | J M Taylor & J V Garner   | v Waverley          | 1923-24 |
| 4th wkt             | 310  | G J Mail & D Miller       | v Northern District | 2009-10 |
| 5th wkt             | 307  | R C M Boyce & L C Donovan | v Cumberland        | 1919-20 |
| 6th wkt             | 144  | J M Taylor & R Stanley    | v Glebe             | 1924-25 |
| 7th wkt             | 140  | R B Minnett & C J Tozer   | v Paddington        | 1910-11 |
| 8th wkt             | 179  | H H Massie & A D Watson   | v Petersham         | 1909-10 |
| 9th wkt             | 100  | D Quoyle & B Spencer      | v Balmain           | 1998-99 |
| 10th wkt            | 94   | J I Toyer & N J Cowell    | v Mosman            | 2009-10 |

### Successive Double Centuries

G J Mail 2009-10 214 (v Randwick-Petersham),

212 (v Northern District)

### **Three Successive Centuries**

J M Taylor 1923-24 104 (v Western 253 (v Waverley), Suburbs), 110 (v Petersham)

### Century on Debut in 1st Grade

J M Taylor 1922-23 141\* v Randwick G C Hogg 1926-27 125\* v Cumberland

### Century Opening Partnership in Each Innings

R Bardsley & E F Rofe 1915-16 102 & 100 v Middle Harbour

### **Highest Team Totals**

512 v Gordon, 1914-15

Against: 3d 585 (Petersham), 1915-16

7-571 (by Gordon), 1941-42

### **Lowest Team Totals**

37 v Western Suburbs, 1942-43

37 v Gordon, 1973-74

Against: 22 (by Cumberland), 1912-13



Tim Cummins during his magnificent 150 vs Northern Districts



| in a season  J Mail  J Mail  Mortimer  CR Larkin  J Mail  Bogle  J Mail  J M Cowan  C R Larkin  C R Larkin | 2009-10<br>2006-07<br>2017-18<br>2017-18<br>2010-11<br>1918-19<br>2011-12<br>2002-03  | 733<br>732<br>731<br>719<br>713<br>713<br>702   | I A Moran W R Hay I A Moran LS Robertson I E Fisher H O Rock   | 2003-04<br>2009-10<br>2007-08<br>2017-18<br>1971-72 | 601<br>600<br>599  | G J Mail<br>S O Henry<br>T Parsonage   | 2012-13<br>2014-15<br>1930-31                              |
|--|---|---|--|---|--|--|--|
| J Mail Mortimer CR Larkin J Mail Bogle J Mail J M Cowan C R Larkin   | 2006-07<br>2017-18<br>2017-18<br>2010-11<br>1918-19<br>2011-12  | 731<br>719<br>713<br>713<br>702   | I A Moran  LS Robertson  I E Fisher  | 2007-08<br>2017-18                                  | 599  |  |  |
| Mortimer CR Larkin J Mail Bogle J Mail J M Cowan C R Larkin  | 2017-18<br>2017-18<br>2010-11<br>1918-19<br>2011-12   | 719<br>713<br>713<br>702  | LS Robertson   | 2017-18   |  | T Parsonage  | 1930-31  |
| CR Larkin  J Mail  Bogle  J Mail  J M Cowan  C R Larkin  | 2017-18<br>2010-11<br>1918-19<br>2011-12  | 713<br>713<br>702   | I E Fisher   |   | 500  |  |  |
| J Mail<br>Bogle<br>J Mail<br>J M Cowan<br>C R Larkin   | 2010-11<br>1918-19<br>2011-12   | 713<br>702  |  | 1071–72   | 599  | M W B Faraday  | 2010-11  |
| Bogle  J Mail  J M Cowan  C R Larkin   | 1918-19<br>2011-12  | 702   | H O Rock   | 17/1 /2   | 598  | l A Moran  | 2008-09  |
| J Mail<br>J M Cowan<br>C R Larkin  | 2011-12   |   |  | 1922-23   | 596  | B Dwyer  | 1946-47  |
| J M Cowan<br>C R Larkin  |   | /00   | I A Moran  | 2009-10   | 589  | G J Mail   | 2013-14  |
| C R Larkin   | 2002-03   | 698   | W R Hay  | 2008-09   | 587  | B Trevor-Jones   | 2017-18  |
|  |   | 696   | R J Davison  | 2001-02   | 577  | N G Falk   | 1934-35  |
| C R Larkin   | 2013-14   | 696   | M W B Faraday  | 2012-13   | 577  | T P Cummins  | 2017-18  |
|  | 2016-17   | 691   | R J Brewster   | 1999-2000   | 573  | S D Stanton  | 2005-06  |
| O Henry  | 2011-12   | 673   | J E P Hogg   | 1929-30   | 570  | H O Rock   | 1919-20  |
| A Moran  | 2002-03   | 665   | W A South  | 1944-45   | 564  | C J Tozer  | 1910-11  |
| J Davison  | 1999-2000   | 664   | D J Waugh  | 2002-03   | 564  | M Perry  | 1982-83  |
| J Mail   | 2005-06   | 662   | M Perry  | 1984-85   | 556  | E F Waddy  | 1904-05  |
| M Taylor   | 1923-24   | 662   | M J Phelps   | 2005-06   | 556  | S D Stanton  | 2001-02  |
| \ Moran  | 2011-12   | 661   | S D Stanton  | 2003-04   | 555  | E P Barbour  | 1914-15  |
| S Robertson  | 2019-20   | 658   | G J Mail   | 2008-09   | 555  | A W Ross   | 1926-27  |
| J M Cowan  | 2004-05   | 656   | H O Rock   | 1924-25   | 550  | D N Scott-Orr  | 1956-57  |
| O Henry  | 2010-11   | 651   | J M Saint  | 1993-94   | 550  | A C Ridley   | 1992-93  |
| J M Cowan  | 2003-04   | 643   | E P Barbour  | 1911-12   | 548  | E P Barbour  | 1913-14  |
| J Mail   | 2007-08   | 641   | M Hansen   | 2003-04   | 548  | J E P Hogg   | 1927-28  |
| D Stanton  | 2002-03   | 640   | E J M Cowan  | 2008-09   | 547  | R Bardsley   | 1915-16  |
| D Stanton  | 2004-05   | 638   | J E P Hogg   | 1926-27   | 547  | H O Rock   | 1923-24  |
| Kerr   | 2019-20   | 632   | N C R Larkin   | 2011-12   | 547  | E J M Cowan  | 2001-02  |
| Fisher   | 1970-71   | 632   | M W B Faraday  | 2013-14   | 544  | A C Ridley   | 1991-92  |
| J Tozer  | 1913-14   | 631   | A Alderson   | 1951-52   | 544  | G J Mail   | 2014-15  |
| A Moran  | 2006-07   | 630   | M W B Faraday  | 2011-12   | 539  | I E Fisher   | 1975-76  |
| J Phelps   | 2003-04   | 630   | R McElduff   | 2018-19   | 537  | I E Fisher   | 1974-75  |
| Hellmrich  | 1930-31   | 625   | A Alderson   | 1952-53   | 534  | L S Robertson  | 2014-15  |
| J Davison  | 2000-01   | 624   | R C M Boyce  | 1919-20   | 533  | E P Barbour  | 1910-11  |
| O Henry  | 2013-14   | 615   | N C R Larkin   | 2015-16   | 533  | H O Rock   | 1920-21  |
| Mortimer   | 2018-19   | 613   | H O Rock   | 1921-22   | 532  | N C R Larkin   | 2014-15  |
| P Pietersen  | 2002-03   | 611   | P J Stanbridge   | 2000-01   | 529  | W A South  | 1938-39  |
| J M Cowan  | 2006-07   | 611   | E J M Cowan  | 2007-08   | 528  | O E Nothling   | 1923-24  |
| P Barbour  | 1912-13   | 610   | P J Stanbridge   | 1997-98   | 527  | R Shand  | 1966-67  |
| Mortimer   | 2016-17   | 608   | L S Robertson  | 2015-16   | 527  | T W Garrett  | 1894-95  |
| A Moran  | 2010-11   | 607   | L S Robertson  | 2018-19   |  |  | 1941-42  |
| Kerr   | 2018-19   | 606   | J G W Erby   | 1964-65   | 520  |  | 2010-11  |
| V Garner   | 1923-24   | 604   | R Bardsley   | 1920-21   |  |  | 1983-84  |
| A Moran  | 2005-06   | 604   | P J Stanbridge   | 1999-2000   | 519  | I A Moran  | 2000-01  |
|  | Mail Mail Mayor Moran Robertson M Cowan D Henry M Cowan D Stanton Cerr Fisher D Tozer Moran D Phelps Dellmrich Davison D Henry Mortimer D Pietersen M Cowan D Barbour Moran Cerr Moran D Graner | Mail 2005-06 Mail 2019-24 Moran 2011-12 Robertson 2019-20 M Cowan 2004-05 D Henry 2010-11 M Cowan 2003-04 D Mail 2007-08 D Stanton 2002-03 D Stanton 2004-05 Cerr 2019-20 Fisher 1970-71 D Tozer 1913-14 Moran 2006-07 D Phelps 2003-04 D Henry 2013-14 D Davison 2000-01 D Henry 2013-14 Mortimer 2018-19 D Pietersen 2002-03 M Cowan 2006-07 D Barbour 1912-13 Mortimer 2016-17 Moran 2010-11 Cerr 2018-19 D Garner 1923-24 | Mail 2005-06 662 May Taylor 1923-24 662 Moran 2011-12 661 Robertson 2019-20 658 May Cowan 2004-05 656 Defensy 2010-11 651 May Cowan 2003-04 643 Defensy 2002-03 640 Defensy 2019-20 638 Defensy 2019-20 632 Defensy 2019-20 632 Defensy 2019-20 632 Defensy 2019-20 632 Defensy 2003-04 630 Defensy 2003-04 630 Defensy 2003-04 630 Defensy 2003-04 630 Defensy 2013-14 615 Defensy 2013-14 610 Defensy 2013-14 610 Defensy 2016-17 608 De | Mail   2005-06   662   M Perry                      | Mail         2005-06         662         M Perry         1984-85           M Taylor         1923-24         662         M J Phelps         2005-06           Moran         2011-12         661         S D Stanton         2003-04           Robertson         2019-20         658         G J Mail         2008-09           M Cowan         2004-05         656         H O Rock         1924-25           D Henry         2010-11         651         J M Saint         1993-94           M Cowan         2003-04         643         E P Barbour         1911-12           M Mail         2007-08         641         M Hansen         2003-04           D Stanton         2002-03         640         E J M Cowan         2008-09           D Stanton         2004-05         638         J E P Hogg         1926-27           Gerr         2019-20         632         N C R Larkin         2011-12           Fisher         1970-71         632         M W B Faraday         2013-14           D Tozer         1913-14         631         A Alderson         1951-52           Moran         2006-07         630         M W B Faraday         2011-12           D Phelps <td< td=""><td>D Mail         2005-06         662         M Perry         1984-85         556           M Taylor         1923-24         662         M J Phelps         2005-06         556           Moran         2011-12         661         S D Stanton         2003-04         555           Robertson         2019-20         658         G J Mail         2008-09         555           M Cowan         2004-05         656         H O Rock         1924-25         550           M Cowan         2003-04         643         E P Barbour         1911-12         548           M Mail         2007-08         641         M Hansen         2003-04         548           D Stanton         2002-03         640         E J M Cowan         2008-09         547           D Stanton         2004-05         638         J E P Hogg         1926-27         547           Gerr         2019-20         632         N C R Larkin         2011-12         547           Fisher         1970-71         632         M W B Faraday         2011-12         547           Moran         2006-07         630         M W B Faraday         2011-12         539           D Phelps         2003-04         630<!--</td--><td>  Mail   2005-06   662   M Perry   1984-85   556   E F Waddy    </td></td></td<> | D Mail         2005-06         662         M Perry         1984-85         556           M Taylor         1923-24         662         M J Phelps         2005-06         556           Moran         2011-12         661         S D Stanton         2003-04         555           Robertson         2019-20         658         G J Mail         2008-09         555           M Cowan         2004-05         656         H O Rock         1924-25         550           M Cowan         2003-04         643         E P Barbour         1911-12         548           M Mail         2007-08         641         M Hansen         2003-04         548           D Stanton         2002-03         640         E J M Cowan         2008-09         547           D Stanton         2004-05         638         J E P Hogg         1926-27         547           Gerr         2019-20         632         N C R Larkin         2011-12         547           Fisher         1970-71         632         M W B Faraday         2011-12         547           Moran         2006-07         630         M W B Faraday         2011-12         539           D Phelps         2003-04         630 </td <td>  Mail   2005-06   662   M Perry   1984-85   556   E F Waddy    </td> | Mail   2005-06   662   M Perry   1984-85   556   E F Waddy |

| 516                                      | A B Crompton   | 1968-69  |
|--|--|--|
| 514                                      | J M Taylor   | 1922-23  |
| 514                                      | A Alderson   | 1961-62  |
| 514                                      | P Hamblin  | 1990-91  |
| 513                                      | D Grattan-Smith  | 1986-87  |
| 511                                      | H H Massie   | 1909-10  |
| 511                                      | D Grattan-Smith  | 1980-81  |
| 510                                      | J Cope   | 1958-59  |
| 506                                      | J E P Hogg   | 1925-26  |
| 506                                      | R J Brewster   | 2000-01  |
| 506                                      | S D Stanton  | 2000-01  |
| 505                                      | D Grattan-Smith  | 1984-85  |
| 504                                      | J M Taylor   | 1924-25  |
| 503                                      | L C Best   | 1915-16  |
| 502                                      | E F Rofe   | 1923-24  |
| 502                                      | T P Cummins  | 2018-19  |
| 501                                      | D D Ridley   | 1981-82  |
| 50 Wi                                    | ckets in a Season  |  |
|  |  | 1010 14  |
| 69                                       | R J A Massie   | 1913-14  |
| 69<br>65*                                | R J A Massie P V James   | 1973-74  |
|  |  |  |
| 65*                                      | P V James  | 1973-74  |
| 65*<br>65                                | P V James<br>A M Staunton  | 1973-74<br>2002-03   |
| 65*<br>65<br>65                          | P V James<br>A M Staunton<br>D Malone  | 1973-74<br>2002-03<br>2018-19  |
| 65*<br>65<br>65                          | P V James A M Staunton D Malone GS Smith   | 1973-74<br>2002-03<br>2018-19<br>1945-46   |
| 65*<br>65<br>65<br>64                    | P V James A M Staunton D Malone GS Smith N J Cowell  | 1973-74<br>2002-03<br>2018-19<br>1945-46<br>2013-14  |
| 65*<br>65<br>65<br>64<br>64<br>61        | P V James A M Staunton D Malone GS Smith N J Cowell E Trennery   | 1973-74<br>2002-03<br>2018-19<br>1945-46<br>2013-14<br>1919-20   |
| 65* 65 65 64 64 61 60                    | P V James A M Staunton D Malone GS Smith N J Cowell E Trennery GS Smith  | 1973-74<br>2002-03<br>2018-19<br>1945-46<br>2013-14<br>1919-20<br>1943-44  |
| 65* 65 65 64 64 61 60 59                 | P V James A M Staunton D Malone GS Smith N J Cowell E Trennery GS Smith GS Smith   | 1973-74<br>2002-03<br>2018-19<br>1945-46<br>2013-14<br>1919-20<br>1943-44<br>1942-43   |
| 65* 65 64 64 61 60 59                    | P V James A M Staunton D Malone GS Smith N J Cowell E Trennery GS Smith GS Smith J A Grimble   | 1973-74<br>2002-03<br>2018-19<br>1945-46<br>2013-14<br>1919-20<br>1943-44<br>1942-43<br>1983-84  |
| 65* 65 64 64 61 60 59 59                 | P V James A M Staunton D Malone GS Smith N J Cowell E Trennery GS Smith GS Smith J A Grimble T J D Ley   | 1973-74<br>2002-03<br>2018-19<br>1945-46<br>2013-14<br>1919-20<br>1943-44<br>1942-43<br>1983-84<br>2013-14   |
| 65* 65 65 64 64 61 60 59 59              | P V James A M Staunton D Malone GS Smith N J Cowell E Trennery GS Smith GS Smith J A Grimble T J D Ley T J D Ley   | 1973-74<br>2002-03<br>2018-19<br>1945-46<br>2013-14<br>1919-20<br>1943-44<br>1942-43<br>1983-84<br>2013-14<br>2017-18  |
| 65* 65 64 64 61 60 59 59 59              | P V James A M Staunton D Malone GS Smith N J Cowell E Trennery GS Smith GS Smith J A Grimble T J D Ley T J D Ley W J Stack   | 1973-74<br>2002-03<br>2018-19<br>1945-46<br>2013-14<br>1919-20<br>1943-44<br>1942-43<br>1983-84<br>2013-14<br>2017-18<br>1912-13   |
| 65* 65 64 64 61 60 59 59 59 56           | P V James A M Staunton D Malone GS Smith N J Cowell E Trennery GS Smith GS Smith J A Grimble T J D Ley T J D Ley W J Stack W S Searles                                   | 1973-74<br>2002-03<br>2018-19<br>1945-46<br>2013-14<br>1919-20<br>1943-44<br>1942-43<br>1983-84<br>2013-14<br>2017-18<br>1912-13<br>1982-83                                  |
| 65* 65 64 64 61 60 59 59 59 56 56        | P V James A M Staunton D Malone GS Smith N J Cowell E Trennery GS Smith J A Grimble T J D Ley T J D Ley W J Stack W S Searles J A Grimble                                | 1973-74<br>2002-03<br>2018-19<br>1945-46<br>2013-14<br>1919-20<br>1943-44<br>1942-43<br>1983-84<br>2013-14<br>2017-18<br>1912-13<br>1982-83<br>1992-93                       |
| 65* 65 64 64 61 60 59 59 59 56 56 56 51* | P V James A M Staunton D Malone GS Smith N J Cowell E Trennery GS Smith J A Grimble T J D Ley T J D Ley W J Stack W S Searles J A Grimble P V James                      | 1973-74<br>2002-03<br>2018-19<br>1945-46<br>2013-14<br>1919-20<br>1943-44<br>1942-43<br>1983-84<br>2013-14<br>2017-18<br>1912-13<br>1982-83<br>1992-93<br>1971-72            |
| 65* 65 64 64 61 60 59 59 59 56 56 51*    | P V James A M Staunton D Malone GS Smith N J Cowell E Trennery GS Smith GS Smith J A Grimble T J D Ley T J D Ley W J Stack W S Searles J A Grimble P V James J M Stewart | 1973-74<br>2002-03<br>2018-19<br>1945-46<br>2013-14<br>1919-20<br>1943-44<br>1942-43<br>1983-84<br>2013-14<br>2017-18<br>1912-13<br>1982-83<br>1992-93<br>1971-72<br>2000-01 |

11

\* not including 6 wickets in Rothmans Cup matches in 1973-74, 5 in 1971-72 and one in 1969-70 respectively

| <b>V</b> P | _   |       | -    | arade |
|------------|-----|-------|------|-------|
| N/III      | 151 | 11123 | II - |       |
|            |     |       |      |       |

| 2005–06); 131 (v Blacktown 2011–12); 131 (v North Sydney 2012–13); 131 (v Blacktown 2013–14); 129 (v Mosman 2006–07); 127 (v St George 2006–07); 126* (v Eastern Suburbs 2012–13); 125 (v Northern District 2008–09); 110 (v Eastern Suburbs 2006–07); 110 (v Eastern Suburbs 2007–08); 107* (v Blacktown, 2016–17); 102 |  | 164no (v Western Suburbs 2015–16); 150 (v Penrith 2007–08); 145 (v Eastern Suburbs 2010–11); 138no (v Sydney 2014–15); 138 (v Mosman 2010–11); 137 (v Hawkesbury 2011–12); 134 (v Parramatta 2005–06); 131 (v Blacktown 2011–12); 131 (v North Sydney 2012–13); 131 (v Blacktown 2013–14); 129 (v Mosman 2006–07); 127 (v St George 2006–07); 126* (v Eastern Suburbs 2012–13); 125 (v Northern District 2008–09); 110 (v Eastern Suburbs 2006–07); 110 (v Eastern Suburbs 2006–07); 110 (v Eastern Suburbs 2006–07); 102 (v Penrith 2008–09); 106 (v Campbelltown-Camden 2004–05); 105 |
|--|--|---|
|--|--|---|

17 N C R
Larkin
Sydney 2017–18); 162\* (v Sutherland 2017–18); 157\* (v Eastern
Suburbs 2014–15); 140 (v Hawkesbury 2017–18); 138 (v Sydney,
2016–17); 136 (v Fairfield-Liverpool 2017–18); 133 (v Northern District
2013–14); 129 (v Sutherland 2016–17);124 (v Bankstown 2010–11);
124 (v Manly 2011–12); 120 (v Eastern Suburbs, 2016–17); 117 (v
Bankstown 2013–14); 113 (v Sutherland 2012–13); 138 (v UTS North
Sydney, 2018–19); 138 (v Campbelltown-Camden, 2018–19).

13 E J M 253 (v Manly 2006–07); 199 (v Bankstown 2006–07); Cowan 193 no (v Randwick 2007–08); 160 (v Blacktown 2004–05); 160 (v Hawkesbury 2001–02); 131 (v St George 2004–05); 127 (v Hawkesbury 2003–04); 121 (v Bankstown 2003–04); 121 (v St George 2002–03); 120 (v Parramatta 2003–04); 120 (v St George 2017–18); 119 (v UTS Balmain 2002–03); 112 (v Fairfield 2002–03)

E P 181 (v Gordon 1914–15); 153 (v Sydney 1910–11); 152 (v Gordon 1913–14); 143 (v Redfern 1912–13); 135\* (v Burwood 1912–13); 135 (v Glebe 1913–14); 123\* (v Petersham 1910–11); 120 (v Sydney 1912–13); 117 (v Redfern 1911–12); 109 (v Glebe 1911–12); 103 (v North Sydney 1914–15).

Note: In successive innings in 1913 Eric Barbour scored 120, 31\*, 135\*, 143, 87, 99.

H O Rock 161 (v Glebe 1922–23); 154 (v Randwick 1924–25); 150 (v North Sydney 1923–24); 144 (v Petersham 1924–25); 133 (v Balmain 1925–26); 132 (v Western Suburbs 1923–24); 126 (v North Sydney 1919–20); 117 (v Marrickville 1921–22); 117 (v North Sydney 1920–21).

I E Fisher 136 (v Sutherland 1976–77); 120 (v St George 1972–73); 119\* (v Randwick 1973–74); 109 (v Sydney 1971–72); 107 (v Cumberland 1970–71); 100\* (v Northern District 1974–75); 100 (v Petersham 1970–71); 100 (v Cumberland 1969–70); 100 (v North Sydney 1970–71).

| Career Records - Bat | tting (min 2500 runs) |      |    |      |       |       |
|----------------------|-----------------------|------|----|------|-------|-------|
| Batsmen              | Career                | Inns | NO | HS   | Runs  | Ave   |
| G J Mail             | 2004-2017             | 238  | 35 | 214* | 10247 | 50.47 |
| I A Moran            | 2000-2013             | 281  | 35 | 202  | 8695  | 35.34 |
| EJM Cowan            | 1999-2020             | 205  | 20 | 253  | 7820  | 42.27 |
| NCR Larkin           | 2008-2020             | 191  | 21 | 246  | 6560  | 38.58 |
| I E Fisher           | 1969-1978             | 164  | 19 | 136  | 4560  | 31.44 |
| S D Stanton          | 2000-2008             | 153  | 26 | 134* | 4557  | 35.88 |
| A B Crompton         | 1961-1980             | 256  | 32 | 109  | 4484  | 20.02 |
| M W B Faraday        | 2005-2016             | 195  | 21 | 147* | 4262  | 24.49 |
| H O Rock             | 1919-1926             | 95   | 7  | 161  | 3899  | 44.31 |
| S O Henry            | 2009-2015             | 107  | 11 | 200* | 3850  | 40.10 |
| R J Davison          | 1997-2002             | 86   | 21 | 168* | 3684  | 56.67 |
| LS Robertson         | 2009-2020             | 185  | 26 | 193  | 4439  | 27.92 |
| W R Hay              | 2006-2017             | 137  | 14 | 162* | 3307  | 26.88 |
| C J Tomko            | 1980-1995             | 165  | 14 | 103* | 3219  | 21.31 |
| M Perry              | 1975-1986             | 124  | 24 | 125  | 3095  | 30.95 |
| E P Barbour          | 1909-1915             | 59   | 7  | 181  | 3086  | 59.35 |
| D Grattan-Smith      | 1980-1987             | 111  | 6  | 89   | 3008  | 28.64 |
| A Alderson           | 1951-1966             | 96   | 28 | 139  | 2991  | 43.98 |
| J A Grimble          | 1982-1994             | 177  | 15 | 93   | 2982  | 18.41 |
| J M Hellmrich        | 1930-1937             | 113  | 11 | 124  | 2974  | 29.15 |
| K Sheffield          | 1949-1961             | 146  | 22 | 121* | 2919  | 23.54 |
| J E P Hogg           | 1924-1930             | 76   | 7  | 150  | 2800  | 40.53 |
| A D Shaw             | 1981-1992             | 130  | 14 | 127  | 2736  | 23.58 |
| DJP Mortimer         | 2016-2020             | 83   | 8  | 143  | 2993  | 39.91 |
| R Bardsley           | 1914-1922             | 85   | 10 | 112  | 2677  | 35.69 |
| L Best               | 1914-1921             | 107  | 13 | 169* | 2643  | 28.11 |
| G C Hogg             | 1926-1933             | 86   | 5  | 149  | 2576  | 31.80 |
| W A South            | 1937-1943             | 115  | 13 | 106  | 2561  | 25.11 |

| Career Records - Bowling (min 150 wickets) |           |      |       |       |  |
|--|-----------|------|-------|-------|--|
| Bowlers                                    | Career    | Wkts | Runs  | Ave   |  |
| M W O'Sullivan                             | 1969-1994 | 652  | 13570 | 20.81 |  |
| J A Grimble                                | 1982-1994 | 382  | 8570  | 22.43 |  |
| T J D Ley                                  | 2007-2019 | 340  | 7388  | 21.72 |  |
| I A Moran                                  | 2000-2013 | 337  | 7394  | 21.94 |  |
| P V James                                  | 1968-1977 | 320  | 7137  | 22.30 |  |
| W J Stack                                  | 1905-1915 | 259  | 4915  | 18.93 |  |
| G H Pike                                   | 1971–1980 | 242  | 5043  | 20.83 |  |
| GS Smith                                   | 1941–1946 | 241  | 4386  | 18.19 |  |
| M B Pawley                                 | 1962-1969 | 234  | 4445  | 18.99 |  |
| G J Mail                                   | 2004-2017 | 222  | 4501  | 20.27 |  |
| T W R Kierath                              | 2002-2019 | 216  | 4890  | 22.64 |  |
| D W Hanlin                                 | 1946-1952 | 197  | 3176  | 16.12 |  |
| C A Elder                                  | 1975-1989 | 190  | 4884  | 25.71 |  |
| J V Garner                                 | 1920-1926 | 186  | 3579  | 19.24 |  |
| R B Minnett                                | 1906-1915 | 186  | 3469  | 18.65 |  |
| N J Cowell                                 | 2006-2016 | 158  | 3253  | 20.58 |  |
| B Joy                                      | 2011-2020 | 173  | 4493  | 29.97 |  |
| D Malone                                   | 2016-2020 | 162  | 3792  | 23.41 |  |

| Career Records - Wicket Keeping (min 250 dismissals) |         |         |           |       |  |
|--|---------|---------|-----------|-------|--|
| Wicket keepers                                       | Career  | Catches | Stumpings | Total |  |
| A B Crompton   | 1961-80 | 268     | 63        | 331   |  |
| S D Stanton  | 2000-08 | 228     | 55        | 283   |  |

| Wicket keeping 40 dismissals in a season |              |         |  |  |  |
|--|--------------|---------|--|--|--|
| 65 (55/10)                               | S D Stanton  | 2002-03 |  |  |  |
| 52 (45/7)                                | T P Cummins  | 2018-19 |  |  |  |
| 51 (40/11)                               | S D Stanton  | 2004-05 |  |  |  |
| 49 (42/7)                                | T P Cummins  | 2017–18 |  |  |  |
| 46 (39/7)                                | A B Crompton | 1973–74 |  |  |  |
| 41 (34/7)                                | S D Stanton  | 2006-07 |  |  |  |
| 40 (34/6)                                | TP Cummins   | 2019-20 |  |  |  |

## Second Grade Records

## From 1898–99 to 1901–02, the Club's 1st XI played in the Second Grade competition

| Premiers            | 1898–99 (A B S White capt); 1901–02 (H M Stephen); 1911–12 (R C M Boyce); 1962–63 (I McCristal); 1963–64 (J H Everett); 1964–65 (J H Everett); 1979–80 (D D Ridley); 2007–08 (D A Butchart); 2008–09 (D Ward); 2011–12 (T W R Kierath); 2012–13 (B Larkin); 2013–14 (T W R Kierath); 2014–15 (T W R Kierath); 2018–19 (J Larkin) |
|---------------------|--|
| Minor Premiers      | 1962-63 undefeated (I McCristal); 1963-64 (J H Everett); 2006-07 (D A Butchart); 2013-14 (T W R Kierath); 2013-14 (T W R Kierath); 2013-14 (T W R Kierath); 2018-19 (J Larkin)   |
| Runners-up          | 1907-08 (W F Matthews); 1909-10; 1977-78 (D D Ridley); 2006-07 (D A Butchart)  |
| Semi-finalists      | 1960-61 (I McCristal); 1961-62 (I McCristal); 1971-72 (D Scanlan); 2009-10 (A F Theobald); 2010-11 (A F Theobald)  |
| Qualifying finalist | 2000-01 (S J Gray); 2004-05 (D Ward); 2015-16 (T W R Kierath); 2017-18 (J Larkin)  |

| Most runs in a seasonD A Butchart1019Highest individual scoreA F Theobald226Highest average in a seasonO E Nothling133.3 | (av 53.63) 2006-07                     |
|--|--|
|  | N. J. Britis (OF)                      |
| Highest average in a season O E Nothling 133.3   | v Northern District (SF) 2011–12       |
|  | (400 runs) 1921-22                     |
| Most wickets in a season I E Wolfe 69  | (av 14.0) 1974-75                      |
| Best bowling average O E Nothling 6.3  | (25 wickets) 1920-21                   |
| Best bowling in an innings P Garrett 10-36   | v Mosman 1988–89                       |
| Best all-round performance D A Butchart 1019 runs (av  | v 53.63) 23 wickets (av 19.48) 2006-07 |
| Most dismissals/season A D Shaw 38   | (26ct, 12st) 1987-88                   |
| Most dismissals/innings A D Shaw 7   | v Parramatta 1987–88                   |
| J D Crowley 7  | v Parramatta 2009–10                   |
| Most runs in a career AF Theobald 4889   | (av 37.89) 1999-201                    |
| Most wickets in a career CIM McRae 220   | (av 17.5) 1972-87                      |

| Highest partne | erships |                              |                     |         |
|----------------|---------|------------------------------|---------------------|---------|
| 1st wkt        | 291     | J Ryan & N C R Larkin        | v Manly             | 2008-09 |
| 2nd wkt        | 292     | A F Theobald & M W B Faraday | v Northern District | 2009-10 |
| 3rd wkt        | 223     | A F Theobald & S Hobson      | v Hawkesbury        | 2011-12 |
| 4th wkt        | 313     | C R Jones & P O'Halloran     | v Mosman            | 2009-10 |
| 5th wkt        | 243     | G B T Lovell & D A Macintosh | v North Sydney      | 1995-96 |
| 6th wkt        | 177     | T W R Kierath & K Desai      | v Manly             | 2011-12 |
| 7th wkt        | 150*    | B W Collins & R J Thomas     | v Gordon            | 1976-77 |
| 8th wkt        | 179*    | M Culkoff & T J D Ley        | v Parramatta        | 2009-10 |
| 9th wkt        | 153     | S Ruff & P V James           | v North Sydney      | 1968-69 |
| 10th wkt       | 154     | A I Blue & W D Cargill       | v Cent Cumb         | 1898-99 |
|                |         |                              |                     |         |

| 500 Runs in a season |              |         |  |
|----------------------|--------------|---------|--|
| 1019                 | DA Butchart  | 2006-07 |  |
| 694                  | WH Gregson   | 1900-01 |  |
| 688                  | AF Theobald  | 2009-10 |  |
| 679                  | RH Storey    | 1968-69 |  |
| 672                  | RCM Boyce    | 1912-13 |  |
| 672                  | AF Theobald  | 2011-12 |  |
| 664                  | R Shand      | 1963-64 |  |
| 650                  | JH Everett   | 1965-66 |  |
| 643                  | AF Theobald  | 2013-14 |  |
| 640                  | TWR Kierath  | 2011-12 |  |
| 639                  | DA Butchart  | 2008-09 |  |
| 630                  | RCM Boyce    | 1910-11 |  |
| 617                  | ABS White    | 1898-99 |  |
| 601                  | N Craze      | 2017-18 |  |
| 587                  | S D Pardy    | 1998-99 |  |
| 579                  | AJ Elbourne  | 1994-95 |  |
| 579                  | L Reynolds   | 2003-04 |  |
| 575                  | GJ Lennon    | 1990-91 |  |
| 575                  | WR Hay       | 2014-15 |  |
| 554                  | JH Everett   | 1963-64 |  |
| 552                  | EC Heden     | 1901-02 |  |
| 551                  | LS Robertson | 2012-13 |  |
| 537                  | V H George   | 2018-19 |  |
| 536                  | R A Danne    | 2018-19 |  |
| 535                  | MWB Faraday  | 2009-10 |  |
| 528                  | AF Theobald  | 2007-08 |  |
| 528                  | NCR Larkin   | 2008-09 |  |
| 525                  | G Cooper     | 1984-85 |  |
| 524                  | A Cowan      | 2006-07 |  |
| 518                  | AF Theobald  | 2008-09 |  |
| 515                  | MWB Faraday  | 2008-09 |  |
| 512                  | IW Foulsham  | 1973-74 |  |
| 508                  | HM Stephen   | 1899-00 |  |
| 508                  | DS Miller    | 2016-17 |  |
| 507                  | J Ryan       | 2006-07 |  |
| 505                  | K Lahey      | 2003-04 |  |
| 503                  | RLP Turner   | 1935-36 |  |
| 502                  | EB LeCouteur | 1969-70 |  |
| 501                  | S Hobson     | 2014-15 |  |
|                      |              |         |  |

| 50 Wic | 50 Wickets in a Season |         |    |             |         |
|--------|------------------------|---------|----|-------------|---------|
| 69     | IE Wolfe               | 1974-75 | 56 | PJ McSharry | 1901-02 |
| 64     | B Joy                  | 2013-14 | 52 | SJ Glenday  | 1979-80 |
| 61     | Al Blue                | 1900-01 | 51 | N Broughton | 1911-12 |

| Mos | st centuries in Se | cond Grade  |
|-----|--------------------|---|
| 13  | A F Theobald       | 226 (v Northern District 2011–12); 179 (v Randwick-Petersham 2007–08); 168 (v Northern District 2009–10); 146 (v Northern District 2013–14); 139 (v Balmain 2001–02); 132 (v Blacktown 2009–10); 125* (v Bankstown 2007–08); 120 (v Hawkesbury 2013–14); 112 (v St. George 2010–11); 108 (Fairfield-Liverpool 2012–13); 107 (v Easts 2008–09); 102 (v Parramatta 2008–09); 100 (v Hawkesbury 2000–01) |
| 8   | S Hobson           | 229* (v Hawkesbury 2017–18); 133 (v Manly 2014–15 GF); 126 (v Hawkesbury 2011–12); 121* (v North Sydney 2013–14); 105* (v Western Suburbs 2017–18); 102* (v Randwick-Petersham 2015–16); 101* (v UNSW 2013–14); 104 (v Fairfield-Liverpool 2018–19)   |
| 5   | R C M Boyce        | 124, 106, 102 (1910–11); 145*, 124 (1912–13)  |
| 5   | D A Butchart       | 183 (v St George 2006–07); 160* (v UTS Balmain 2006–07);<br>115 (v 2008–09); 112 (v Petersham 1995–96); 105 (v Mosman<br>1993–94)   |
| 5   | J Ryan             | 133 (v Manly 2008–09); 109 (v Parramatta 2008–09); 103* (v Mosman 2006–07); 102 (v UNSW 2007–08); 101* (v Randwick 2009–10)   |
| 4   | M W B Faraday      | 186 (v Northern District 2009–10); 154 (v Hawkesbury 2009–10); 120 (v Randwick-Petersham 2006–07); 105* (v Penrith 2005–06)   |
| 4   | J H Everett        | 101* (1954–55); 102 (1960–61); 147* (1963–64); 100 (1964–65)  |
| 4   | B W Collins        | 104 (1968–69); 103 (1972–73); 113 (1973–74); 101* (v Gordon<br>1976–77)   |
| 3   | A I Low            | 201* (1958–59); 104 (1959–60); 184 (1963–64)  |
| 3   | D Townsend         | 156, 124*, 100 (1991–92)  |
| 3   | H M Stephen        | 149, 135, 123 (1898-99)   |
| 3   | J W Hill           | 200* (v Mosman 2013–14); 109 (V Western Suburbs 2012–13); 101 (v Parramatta 2012–13)  |
| 3   | N Craze            | 162 (v Fairfield-Liverpool, 2017–18; 129 (v Penrith, 2017–18; 110 (v Parramatta, 2017–18)   |
|     |                    |   |

## **Third Grade Records**

| Premiers            | 1980-81 (P Gray capt); 1994-95 (J Dunlop); 1997-98 (TA Lester); 2015-16 (A Cowan); 2017-18 (A Cowan)   |
|---------------------|--|
| Minor Premiers      | 1975-76 (RJ Thomas); 1982-83 (JF Rodgers); 1994-95 (J Dunlop); 2004-05 (PB Murray); 2008-09 (D Jessep); 2016-17 (A Cowan); 2018-19 (JW Hill)   |
| Runners-up          | 1951-52; 1974-75 (RJ Thomas); 1982-83 (JF Rodgers); 1995-96 (CJ Tomko); 2008-09 (D Jessep); 2012-13 (PB Murray); 2016-17 (A Cowan); 2018-19 (JW Hill)  |
| Semi-finalists      | 1962-63 (RJ Richards); 1963-64 (RJ Richards); 1975-76 (RJ Thomas); 1989-90 (MC Farrow); 1993-94 (AD Shaw); 2001-02 (M Salisbury); 2004-05 (PB Murray); 2005-06 (PB Murray); 2007-08 (B Smith); 2013-14 (A Cowan) |
| Qualifying finalist | 2000-01 (AC Ridley)  |

| Encouragement Award         | 1973–74 (R J Thomas) | 1019                | (av 53.63)            | 2006-07 |
|-----------------------------|----------------------|---------------------|-----------------------|---------|
| Most runs in a season       | N T Ridley           | 634                 | (av 39.6)             | 1995-96 |
| Highest individual score    | A D Forbes           | 221                 | v Randwick            | 1909-10 |
| Highest average in a season | M Tonkin             | 68.0                | (272 runs)            | 1968-69 |
| Most wickets in a season    | M C Farrow           | 57                  | (av 13.2)             | 1995-96 |
| Best bowling average        | G H Pike             | 7.3                 | (17 wickets)          | 1969-70 |
| Best bowling in an innings  | S Ruff               | 9-38                | v Randwick            | 1968-69 |
| Best bowling in a match     | C I M McRae          | 14-45               | v Petersham           | 1974-75 |
| Best all-round performance  | J Kazaglis           | 311 Runs (av 28.27) | 22 wickets (av 17.54) | 2006-07 |
| Most dismissals/season      | T Driscoll           | 35                  | (25ct, 10st)          | 1980-81 |
| Most dismissals/innings     | S McKay              | 7                   | v W Suburbs           | 1986-87 |
| Most runs in a career       | A Cowan              | 2569                | (av 19.9)             | 2003-19 |
| Most wickets in a career    | M C Farrow           | 287                 | (av 17.8)             | 1986-99 |

| Highest partne | Highest partnerships (records exist from 1960-61) |                                   |                   |         |  |
|----------------|---|-----------------------------------|-------------------|---------|--|
| 1st wkt        | 183   | S D Pardy 161* & T A Lester 85    | v W Suburbs       | 1997-98 |  |
| 2nd wkt        | 203   | D Collins 106* & J Hennessy 98    | v Penrith         | 1987-88 |  |
| 3rd wkt        | 247   | T Harrington 128* & B Burgess 123 | v Randw'k-Ptrsham | 2005-06 |  |
| 4th wkt        | 202*  | R Kelly 114* & A F Theobald 104*  | v Parramatta      | 1999-00 |  |
| 5th wkt        | 191   | T Driscoll 102* & A Frost 97      | v Macquarie Univ  | 1980-81 |  |
| 6th wkt        | 185   | D Baffsky 124 & R McEvilly 93     | v Balmain         | 1991-92 |  |
| 7th wkt        | 146   | D Kearney 102* & S Hennessy 72    | v UNSW            | 1986-87 |  |
| 8th wkt        | 188   | C Graham 125 & A Webster 88       | v Eastern Suburbs | 1996-97 |  |
| 9th wkt        | 90  | D G Fox 46 & M W O'Sullivan 33    | v Sydney          | 1969-70 |  |
| 10th wkt       | 74  | A W Little 65 & J F Rodgers 13*   | v Gordon          | 1982-83 |  |

| 500 R | luns in a season  |         |
|-------|-------------------|---------|
| 634   | N T Ridley        | 1995-96 |
| 609   | O B Young         | 1997-98 |
| 576   | C Williams        | 1994-95 |
| 566   | C Litchfield      | 2018-19 |
| 560   | JW Hill           | 2018-19 |
| 555   | W Knight          | 1994-95 |
| 544   | N T Ridley        | 2001-02 |
| 528   | V Golden          | 1939-40 |
| 512   | T A Lester        | 1997-98 |
| 50 Wi | ckets in a Seasor | 1       |
| 57    | M C Farrow        | 1995-96 |
| 54    | R J Cotton        | 1966-67 |
| 52    | S Dight           | 1980-81 |
| 50    | C I M McRae       | 1973-74 |

| Мо | Most centuries in Third Grade |   |  |
|----|-------------------------------|---|--|
| 4  | Jack Hill                     | 127* (v Gordon 2012–13); 123 (v Hawkesbury 2018–19); 110 (v<br>Sydney 2017–18); 100* (v UNSW 2014–15) |  |
| 4  | N T Ridley                    | 117 (1995–96); 110 (2000–01); 113* (2001–02); 161 (2001–02)   |  |
| 3  | K W Asprey                    | 117 (1923–24); 116 (1923–24); 131 (1924–25)   |  |
| 3  | D Goonesena                   | 116 (1984–85); 121 (1987–88); 116 (1988–89)   |  |
| 3  | M Evans                       | 120 (1991–92); 107 (1992–93); 109* (1993–94)  |  |
| 3  | C Williams                    | 100 (1997–98); 108, 141 (1998–99)   |  |
| 3  | R Jayawardena                 | 119 (v Campbelltown 2005–06); 115 (v Penrith 2005–06); 110* (v Bankstown 2004–05)                     |  |
| 3  | C Litchfield                  | 109* (v Gordon, 2016–17); 108 (v Bankstown, 2018–19); 106 (v<br>Hawkesbury, 2018–19)                  |  |
|    |                               |   |  |



Perfect stance -Ed Arnott

## **Fourth Grade Records**

| Premiers             | 1976–77 (B Druery capt); 1980–81 (P Gannon); 1988–89 (P Somerville); 1994–95 (M T B Bonnell); 2015–16 (A J Grant)  |
|----------------------|--|
| Minor Premiers       | 1980-81 (P Gannon); 1988-89 (P Somerville); 1994-95 (M T B Bonnell); 2011-12 (P B Murray); 2018-19 (A Cowan)   |
| Runners-up           | 2018-19 (A Cowan)  |
| Semi-finalists       | 1963–64 (F Hampshire); 1971–72 (A Punch); 1974–75 (B Druery); 1977–78 (P Gannon); 1986–87 (J F Rodgers); 2004–05 (M Gaggin); 2011–12 (P B Murray); 2018–19 (A Cowan) |
| Qualifying finalists | 1998-99 (N T Ridley), 2005-06 (E Quoyle) 2007-08 (D Jessep); 2016-17 (A J Grant); 2017-18 (A J Grant)  |

| Most runs in a season       | D Jessep    | 654                | (av 59.45)           | 2007-08 |
|-----------------------------|-------------|--------------------|----------------------|---------|
| Highest individual score    | P Pathirana | 215                | v Parramatta         | 2006-07 |
| Highest average in a season | R Scamps    | 119.0              | (238 runs)           | 1965-66 |
| Most wickets in a season    | A Jakes     | 76                 | (av 9.8)             | 1969-70 |
| Best bowling average        | A Smythe    | 3.6                | (16 wickets)         | 1950-51 |
| Best bowling in an innings  | R Harrison  | 9-52               | v Randwick           | 1984-85 |
| Best bowling in a match     | P Dillon    | 13-54              | v Balmain            | 1979-80 |
| Best all-round performance  | T Mornane   | 358 runs (av 39.8) | 24 wickets (av 23.8) | 1997-98 |
|                             | T Murphy    | 216 runs (av 24.0) | 35 wickets (av 15.9) | 1979-80 |
| Most dismissals/season      | A Wallis    | 29                 | (24ct, 5st)          | 1980-81 |
| Most runs in a career       | K W Pitty   | 1749               | (av 29.6)            | 1982-96 |
| Most wickets in a career    | A Jakes     | 199                | (av 9.7)             | 1965-72 |

| Highest partne | rships |                                  |                        |         |
|----------------|--------|----------------------------------|------------------------|---------|
| 1st wkt        | 263    | K Whatham 176 & L Foulsham 157   | v Eastern Suburbs      | 2000-01 |
| 2nd wkt        | 191    | R Mangan 118 & I Tabrett 73      | v Mosman               | 1972-73 |
|                | 191    | P Mackay 125 & P W Logan 122     | v Waverley             | 1982-83 |
| 3rd wkt        | 136*   | P Hamblin 163* & D Goonesena 42* | v Macquarie University | 1982-83 |
| 4th wkt        | 204    | D H Loxton 138 & J Robinson 99   | v Waverley             | 1989-90 |
| 5th wkt        | 186    | A Mihalyka 119 & D Visser 104    | v Sutherland           | 2012-13 |
| 6th wkt        | 187*   | A G C Wiles 132* & T Mornane 69* | v Eastern Suburbs      | 1997-98 |
| 7th wkt        | 122    | A Rolfe 114 & A Morison 56       | v UNSW                 | 1998-99 |
| 8th wkt        | 99     | P L Jeffrey 62 & A Clarke 52     | v North Sydney         | 1961-62 |
| 9th wkt        | 114    | C Campbell 56 & A G Shaw 68*     | v Northern District    | 2012-13 |
| 10th wkt       | 86     | T Driscoll 62* & S Dight 17      | v Northern District    | 1983-84 |

| 500 Runs in a season |                  |         |  |
|----------------------|------------------|---------|--|
| 654                  | D Jessep         | 2007-08 |  |
| 642                  | N T Ridley       | 1994-95 |  |
| 565                  | J Watts          | 1975-76 |  |
| 564                  | P Mackay         | 1982-83 |  |
| 525                  | N T Ridley       | 1998-99 |  |
| 50 Wi                | ckets in a Seaso | on      |  |
| 76                   | A Jakes          | 1969-70 |  |
| 65                   | A Jakes          | 1971-72 |  |
| 59                   | P Dillon         | 1979-80 |  |
| 52                   | S White          | 1979-80 |  |

| Most centuries in Fourth Grade |            |               |                             |  |  |
|--------------------------------|------------|---------------|-----------------------------|--|--|
| 3                              | PW Logan   | 122 (1982-83) | 115 (1981-82) 114 (1982-83) |  |  |
| 2                              | M Hackett  | 138 (2008-09) | 111 (2009–10)               |  |  |
| 2                              | A Mihalyka | 124 (2012-13) | 119 (2012–13)               |  |  |
|                                |            |               |                             |  |  |



## Fifth Grade Records

SUCC entered the 5th Grade competition in 1969–70; from 1974–75 to 1984–85 two teams were entered

| Premiers             | 1980–81 (D Morgan capt); 1981–82 (L Deverall); 1987–88 (PJ Rodgers);<br>1988–89 (PJ Rodgers); 1998–99 (JF Rodgers); 2001–02 (JF Rodgers); 2002–03 (JF Rodgers) |
|----------------------|--|
| Minor Premiers       | 1980-81 (Undefeated - D Morgan); 1987-88 (PJ Rodgers); 1997-98 (JF Rodgers);<br>1998-99 (JF Rodgers); 2001-02 (JF Rodgers); 2002-03 (JF Rodgers)               |
| Runners-up           | 1997-98 (JF Rodgers); 2004-05 (JF Rodgers); 2011-12 (M Skinner)  |
| Semi-finalists       | 1974-75 (J Malicki); 1977-78 (J Malicki); 1994-95 (JW Banks); 2000-01 (JF Rodgers)   |
| Qualifying finalists | 1999-00 (JF Rodgers); 2007-08 (JF Rodgers); 2008-09 (JF Rodgers); 2009-10 (JF Rodgers); 2018-19 (A Wilkinson)  |

| Most runs in a season        | J W Banks   | 617        | (av 34.30)   | 1994-95   |
|------------------------------|-------------|------------|--------------|-----------|
| Highest individual score     | S Hobson    | 240        | v Parramatta | 2011-12   |
| Highest average in a season  | G Gulliver  | 213.0      | (213 runs)   | 1969-70   |
| Most wickets in a season     | R Howlett   | 57         | (av 10.60)   | 1977-78   |
| Best bowling average         | J Malicki   | 8.4        | (20 wickets) | 1976-77   |
| Best bowling in an innings   | A Baigent   | 9-17       | v Gordon     |           |
| Best bowling in a match      | R Howlett   | 14-84      | v Gordon     | 1977-78   |
| Best all-round performance   | J W Banks   | 617 runs   | 39 wickets   | 1994-95   |
|                              |             | (av 34.30) | (av 17.70)   | 1980-81   |
| Most dismissals/season       | M Moore     | 35         | (32ct, 3st)  | 1997-98   |
| Most fielding catches/season | M Pemberton | 19         | 1997-98      | 2003-17   |
| Most runs in a career        | M E Wilson  | 2296       | (av 27.30)   | 1975-2000 |
| Most wickets in a career     | J F Rodgers | 342        | (av 12.90)   | 1972-2010 |
| *                            |             |            |              |           |

| Highest partnerships |      |                                 |                   |         |  |  |
|----------------------|------|---------------------------------|-------------------|---------|--|--|
| 1st wkt              | 257  | J Quoyle 140 & R Thompson 126   | v Mosman          | 1991-92 |  |  |
| 2nd wkt              | 187  | C Granger 116* & N T Ridley 89  | v Petersham       | 1993-94 |  |  |
| 3rd wkt              | 244* | M Wilding 115* & M Hackett 127* | v Bankstown       | 2007-08 |  |  |
| 4th wkt              | 137  | G Carroll 123 & C Polites 64    | v Fairfield       | 1997-98 |  |  |
| 5th wkt              | 150  | J Ryan 74 & A Holden 68         | v Balmain A       | 1983-84 |  |  |
| 6th wkt              | 174  | P Greenwood 93 & M Lynch 113    | v UNSW            | 1977-78 |  |  |
| 7th wkt              | 124  | P Gregg 76* & J W Banks 75      | v Campbelltown    | 1987-88 |  |  |
| 8th wkt              | 160* | T Murphy 101* & R Wilson 58*    | v Balmain         | 1991-92 |  |  |
| 9th wkt              | 77   | S Frances 79* & M Palmer 28     | v Western Suburbs | 1983-84 |  |  |
| 10th wkt             | 89   | M E Wilson 107* & M Moore 44    | v Parramatta      | 1997-98 |  |  |

| 500 Runs in a season   |   |  |  |  |
|------------------------|---|--|--|--|
| J W Banks              | 1994-95   |  |  |  |
| M Skinner              | 2011-12   |  |  |  |
| G Carroll              | 1997-98   |  |  |  |
| M Pemberton            | 1997-98   |  |  |  |
| 50 Wickets in a Season |   |  |  |  |
| R Howlett              | 1977-78   |  |  |  |
| T Croft                | 2002-03   |  |  |  |
|                        | J W Banks  M Skinner  G Carroll  M Pemberton  kets in a Season  R Howlett |  |  |  |

| Мо | st centuries in F | ifth Grade                                   |  |
|----|-------------------|--|--|
| 3  | M E Wilson        | 103 (1988–89); 107* (1997–98); 120 (1998–99) |  |
| 2  | J Emmett          | 101* (1973–74); 122 (1981–82)                |  |
| 2  | M F Sewell        | 109 (1984–85); 104* (1984–85)                |  |
| 2  | S Duncan          | 102 (1985–86); 107 (1986–87)                 |  |
| 2  | J Quoyle          | 100 (1986–87); 140 (1991–92)                 |  |
| 2  | A Rowe            | 101* (1992–93); 107* (1993–94)               |  |
| 2  | C Granger         | 101* (1992–93); 116* (1993–94)               |  |
| 2  | G Carroll         | 123 (1997–98); 117 (1997–98)                 |  |
|    |                   |  |  |



ANNUAL REPORT 2019-20 // Sydney University Cricket Club // ANNUAL REPORT 2019-20 10

## **Lower Grade Records**

**Balmain-Drummoyne** 1969–1974: 1 team; 1973–1985: 2 teams 1985–1988 1 team 1989–1991

City & Suburban 1985–1986: 1 team

Municipal & Shire 1986–1988: 1 team

Catholic Competition 1988–1992: 1 team

Gordon A Grade 1992–1999: 1 team

SCA Metropolitan Cup 1999–2019; 1 team

| Premiers       | 1973-74 (6th Grade, J Malicki captain); 1979-80 (8th Grade, M Best); 1986-87 (6th Grade, R DeCarvalho); 1987-88 (6th Grade, R DeCarvalho); 1999-2000 (6th Grade, J Drayton): 2004-05 (A Coutts-Smith); 2007-08 (6th Grade, A. Rhodes); 2009-10 (S Cowell); 2013-14 (M Harris)   |
|----------------|---|
| Runners-up     | 1990-91 (6th Grade, J Conomos); 1993-94 (6th Grade, G Fitzsimmons); 2001-02 (J J Anderson); 2014-15 (H de Kretser)  |
| Semi-finalists | 1985–86 (7th Grade, M Groves); 1989–90 (6th Grade, T Clarsen); 1998–99 (6th Grade, D Dawson), 2005–06 (6th Grade, J Wright); 2006–07 (6th Grade, D Brooker); 2008–09 (6th Grade, P. Bertelle); 2010–11 (6th Grade, S. Green); 2011–12 (6th Grade, S. Green); 2016–17 (6th Grade, A Wilkinson); 2018–19 (6th Grade, A Wilkinson) |

| Most runs in a season       | TWR Kierath       | 604 (ave. 40.2)         | 1999-00 |
|-----------------------------|-------------------|-------------------------|---------|
| Highest individual score    | A Rose (6th)      | 148 v Pennant Hills     | 1986-87 |
| Highest average in a season | C Whittaker (6th) | 71.8 (287 runs)         | 1998-99 |
| Most wickets in a season    | T Saul (6th B)    | 45 (av 12.2)            | 1980-81 |
| Best bowling average        | R Burkett (6th)   | 6.3 (23 wickets)        | 1970-71 |
| Best bowling in an innings  | D McDonald (7th)  | 9–55 v Drummoyne Rowers | 1975-76 |
| Most dismissals/season      | G. Cade (6th)     | 21 (16ct, 5st)          | 2017-18 |

| Highest partnerships |     |                        |                            |         |  |
|----------------------|-----|------------------------|----------------------------|---------|--|
| 1st wkt              | 225 | W Capps & A Toomey     | v UNSW (6th)               | 2011-12 |  |
| 2nd wkt              | 187 | G Cluff & P Waddell    | v Burwood (6th)            | 1987-88 |  |
| 3rd wkt              | 163 | E Hickson & J Hanrahan | v North Sydney (6th)       | 1997-98 |  |
| 4th wkt              | 182 | Z Islam & H Rogers     | v Randwick-Petersham (6th) | 2016-17 |  |
| 5th wkt              | 196 | J Wright & A Braid     | v Penrith (6th)            | 2004-05 |  |
| 6th wkt              | 95  | P Gannon & J Fernon    | v Ashfield (6th A)         | 1981-82 |  |
| 7th wkt              | 92  | R Chadwick & K Pulley  | v Tarban Creek (7th)       | 1987-88 |  |
| 8th wkt              | 121 | D Dawson & G Juul      | v Bradfield (6th)          | 1992-93 |  |
| 9th wkt              | 69  | M E Caisley & V Cook   | v Wentworthville (6th)     | 1986-87 |  |
| 10th wkt             | 91  | L Barker & G Bouloux   | v Marrickville (6th)       | 1989-90 |  |
|                      |     |                        |                            |         |  |

| Most centuries |             |   |  |  |
|----------------|-------------|---|--|--|
| 3              | M Caisley   | 100 (1987–88), 139 (1987–88), 128 (1989–90) |  |  |
| 3              | M Barwick   | 116, 119* (2007–08), 101 (2011–12)          |  |  |
| 2              | C Whittaker | 123, 143* (1998–99)                         |  |  |
| 2              | L Carfax    | 153, 151 (2014–15)                          |  |  |

## Poidevin-Gray Shield Records

| Premiers 1996–1997 (A J Elbourne - Capt); 2010–11 (N C R Larkin)                |                          |                            |                         |           |
|---|--------------------------|----------------------------|-------------------------|-----------|
| Runners Up 1959–1960 (M J Ives); 1986–1987 (G B T Lovell); 1990–1991 (S J Gray) |                          |                            |                         |           |
| Semi-finalists  | 1997–1998 (A J Elbourne) | ; 2006-07 (W R Hay); 2008- | 09 (M Cook); 2009-10 (D | S Miller) |
| Qualifying finals   | 2016-17 (N Craze)        |                            |                         |           |
| Most runs in a season   | Dladia                   | F02 ( 71 0/)               | 2000 10                 | 1994-95   |
| Most runs in a season   | B Larkin                 | 503 (av 71.86)             | 2009-10                 | 1994-95   |
| Highest individual score  | E J M Cowan              | 199 v Mosman               | 2002-03                 | 2011-12   |

| Most runs in a season       | B Larkin    | 503 (av 71.86)      | 2009-10 | 1994-95 |
|-----------------------------|-------------|---------------------|---------|---------|
| Highest individual score    | E J M Cowan | 199 v Mosman        | 2002-03 | 2011-12 |
| Highest average in a season | S D Stanton | 146.0 (292 runs)    | 2000-01 | 1969-70 |
| Most wickets in a season    | J Jeffrey   | 33 (av 11.2)        | 1938-39 | 1977-78 |
| Best bowling average        | M Salisbury | 5.0 (8 wickets)     | 1996-97 | 1976-77 |
| Best bowling in an innings  | G Keighran  | 8-41 v Bankstown    | 1973-74 | 1980-81 |
| Most dismissals/season      | J Atkins    | 18 (15ct, 3st)      | 1990-91 | 1977-78 |
|                             | L Hartman   | 18 (16ct, 2st)      | 1996-97 | 1994-95 |
| Best all-round performance  | R J Lee     | 291 runs (av 58.2)  | 1969-70 |         |
|                             |             | 12 wickets (av 5.5) |         |         |

| Highest partne | erships |                            |                      |         |
|----------------|---------|----------------------------|----------------------|---------|
| 1st wkt        | 301     | K Lahey & L Reynolds       | v North Sydney       | 2003-04 |
| 2nd wkt        | 236     | E J M Cowan & R J Brewster | v Hawkesbury         | 1998-99 |
| 3rd wkt        | 144     | R Lopez & A D Smith        | v Balmain            | 1990-91 |
| 4th wkt        | 206     | E J M Cowan & A F Theobald | v Mosman             | 2002-03 |
| 5th wkt        | 124     | T Jenkins & M Sinclair     | v North Sydney       | 1975-76 |
| 6th wkt        | 111*    | G Maddocks & A McMinn      | v Sydney             | 1975-76 |
| 7th wkt        | 105     | T G Buddin & G H Pike      | v Sydney             | 1969-70 |
| 8th wkt        | 63      | B Carey & M Paskal         | v Randwick-Petersham | 2005-06 |
| 9th wkt        | 91      | S Woodhouse & I McMinn     | v Northern District  | 1971-72 |
| 10th wkt       | 88      | W Gell & T Quilter         | v Randwick-Petersham | 2002-03 |
|                |         |                            |                      |         |

| Centu | ıries (44)   |         |
|-------|--------------|---------|
| 199   | E J M Cowan  | 2002-03 |
| 186   | K Lahey      | 2003-04 |
| 175*  | D Walkham    | 1938-39 |
| 165   | F Farrar     | 1939-40 |
| 152*  | J Dyer       | 2006-07 |
| 147*  | K Lahey      | 2004-05 |
| 145   | J Dyer       | 2006-07 |
| 132*  | R Clark      | 1939-40 |
| 132*  | D Walkham    | 1939-40 |
| 130   | R J Lee      | 1969-70 |
| 129   | E J M Cowan  | 1998-99 |
| 127   | C Desamaulds | 1952-53 |
| 127*  | N Burke      | 2005-06 |
| 123*  | A Beech      | 2006-07 |
|       |              |         |

| 121* | Matt Moran   | 2018-19 |
|------|--------------|---------|
| 119  | B Larkin     | 2009-10 |
| 118  | L Reynolds   | 2003-04 |
| 117* | B Larkin     | 2007-08 |
| 116* | R J Lee      | 1970-71 |
| 116  | R Lopez      | 1990-91 |
| 113* | T Jenkins    | 1975-76 |
| 113  | P Hamblin    | 1982-83 |
| 113  | J Wilkinson  | 1984-85 |
| 113  | C Williams   | 1993-94 |
| 111* | K Whatham    | 2000-01 |
| 110* | S D Stanton  | 2000-01 |
| 109  | R J Brewster | 1998-99 |
| 109  | S J Gray     | 1988-89 |
| 108  | C Hood       | 1972-73 |
|      |              |         |

| 108  | N C R Larkin | 2008-09   |
|------|--------------|-----------|
| 108* | M P Morgan   | 2010-11   |
| 107* | R J Brewster | 1999-2000 |
| 106* | T Harrington | 2005-06   |
| 106  | W R Hay      | 2006-07   |
| 106* | N C R Larkin | 2010-11   |
| 105  | M P Morgan   | 2008-09   |
| 104  | D S Clarke   | 1962-63   |
| 103  | P H Scanlan  | 1964-65   |
| 101* | C Pearson    | 1954-55   |
| 101* | B Larkin     | 2008-09   |
| 100  | A L Cash     | 1957-58   |
| 100* | F C Munro    | 1959-60   |
| 100  | T Jenkins    | 1974-75   |
| 100* | A J Elbourne | 1997-98   |
| 100  | K Lahey      | 2004-05   |

## A.W. Green Shield Records

## SUCC entered the A.W. Green Shield competition for the first time in 1997–98

| Runners-up                 | 2014-15 (A Johnston)       |                        |         |
|----------------------------|----------------------------|------------------------|---------|
| Semi-Finalists             | 2000-01 (L Reynolds); 2012 | 2–13 (J Stewart)       |         |
|                            |                            |                        |         |
| Most runs in a season      | N Arnold                   | 443 (av 44.30)         | 2014-15 |
| Highest individual score   | P Pathirana                | 138* v North Sydney    | 2003-04 |
| Highest average in a seaso | n S Hinton                 | 106.00 (318 runs)      | 2000-01 |
| Most wickets in a season   | N Ryan                     | 21 (av 11.2)           | 1997-98 |
| Best bowling average       | T Harrington               | 10.1 (17 wickets)      | 2000-01 |
| Best bowling in an innings | G Elliot                   | 6-26 v Western Suburbs | 2001-02 |
| Best all-round performance | J R Pattison               | 331 runs (av 47.29)    | 2012/13 |
|                            |                            | 14 wickets (av 11.14)  |         |
|                            | N French                   | 219 runs (av 31.3)     | 1997-98 |
|                            |                            | 14 wickets (av 15.4)   |         |
|                            | L Reynolds                 | 286 runs (av 57.2)     | 1999-00 |
|                            |                            | 11 wickets (av 14.5)   |         |
|                            | R Jayawardena              | 293 runs (av 41.9)     | 2000-01 |
|                            |                            | 10 wickets (av 18.7)   |         |
| Most fielding              | L S Robertson              | 10 (10ct)              | 2006-07 |
|                            |                            |                        |         |

| Most centuries |      |            |  |
|----------------|------|------------|--|
| P Pathirana    | 138* | 2003-04    |  |
| S Hinton       | 127* | 2000-01    |  |
| N Arnold       | 115  | 2014-15    |  |
| L Reynolds     | 111* | 1999-2000  |  |
| E Fitzpatrick  | 112  | 2018-19    |  |
| E J M Cowan    | 107* | 1997–98    |  |
| N Arnold       | 105  | 2014-15 QF |  |

9 (6ct, 3st)

1997-98

## **Veterans Records**

### City and Suburban Competition since 1902–03

| Most runs in a season       | H H Massie    | 943 (ave 36.30)        | 1925-26 |
|-----------------------------|---------------|------------------------|---------|
| Highest Individual Score    | A B S White   | 175                    | 1922-23 |
| Highest average in a season | J H Everett   | 240.00 (480 runs)      | 1972-73 |
| Most wickets in a season    | R J A Massie  | 85 (ave 9.70)          | 1922-23 |
| Best Bowling average        | M T B Bonnell | 5.44 (18 wickets)      | 2003-04 |
| Best All-Round performance  | P S Jones     | 594 runs (ave 31.20)   | 1903-04 |
|                             |               | 52 wickets (ave 13.50) |         |

| 500 Rt | uns in a season |         |
|--------|-----------------|---------|
| 943    | H H Massie      | 1925-26 |
| 816    | F C Rogers      | 1929-30 |
| 797    | R Sellers       | 2002-03 |
| 767    | F C Rogers      | 1925-26 |
| 758    | I G Mackay      | 1925-26 |
| 725    | F C Rogers      | 1930-31 |
| 724    | H H Massie      | 1930-31 |
| 696    | H H Massie      | 1929-30 |
| 688    | A B S White     | 1925-26 |
| 687    | F C Rogers      | 1931-32 |
| 668    | T A Lester      | 1995-96 |
| 658    | R Harvey        | 1933-34 |
| 656    | J B Lane        | 1922-23 |
| 651    | A B S White     | 1927-28 |
| 638    | K J O'Keeffe    | 1987-88 |
| 606    | H H Massie      | 1927-28 |
| 598    | F C Rogers      | 1927-28 |
|        |                 |         |

| 594 | P S Jones    | 1903-04 |
|-----|--------------|---------|
| 589 | F C Rogers   | 1934-35 |
| 578 | K J O'Keeffe | 1986-87 |
| 571 | W J Mackie   | 1961-62 |
| 554 | L Bell       | 1953-54 |
| 541 | H H Massie   | 1924-25 |
| 539 | A B S White  | 1922-23 |
| 529 | I G Mackay   | 1929-30 |
| 528 | F C Rogers   | 1932-33 |
| 528 | A B S White  | 1912-13 |
| 527 | A B S White  | 1930-31 |
| 521 | A B S White  | 1910-11 |
| 515 | P S Jones    | 1904-05 |
| 515 | F C Rogers   | 1912-13 |
| 514 | H H Massie   | 1922-23 |
| 509 | K J O'Keeffe | 1990-91 |
| 507 | G P Barbour  | 1906-07 |
| 500 | F C Rogers   | 1924-25 |
|     |              |         |

| 40 W | ickets in a Season | :       |
|------|--------------------|---------|
| 85   | R J A Massie       | 1922-23 |
| 54   | R Townsend         | 1969-70 |
| 52   | P S Jones          | 1903-04 |
| 52   | R Townsend         | 1967-68 |
| 47   | A I Blue           | 1912-13 |
| 44   | G C Willcocks      | 1936-37 |
| 43   | A I Blue           | 1902-03 |
| 42   | H G Purves         | 1906-07 |
| 42   | G C Willcocks      | 1934-35 |
| 42   | C King             | 1948-49 |
| 41   | A B S White        | 1932-33 |
| 41   | R Townsend         | 1968-69 |
| 40   | C Latimer          | 1987-88 |

Dismissals/season

N Schroeder

## All Time Leading Aggregates

| ank | Player        | Years played | Wkts | Runs  | Ave   |
|-----|---------------|--------------|------|-------|-------|
| 1   | JF Rodgers    | 1972-2013    | 869  | 13932 | 16.03 |
| 2   | MW O'Sullivan | 1968-1995    | 807  | 16104 | 19.95 |
| 3   | CIM McRae     | 1970-1989    | 549  | 9187  | 16.73 |
| 4   | TJD Ley       | 2004-2019    | 545  | 11686 | 21.44 |
| 5   | MC Farrow     | 1983-1999    | 528  | 9997  | 18.93 |
| 6   | TWR Kierath   | 1999-2019    | 503  | 10509 | 20.89 |
| 7   | T Murphy      | 1978-1995    | 501  | 8634  | 17.23 |
| 8   | B Joy         | 2007-2020    | 466  | 8706  | 18.68 |
| 9   | T Croft       | 1994-2014    | 451  | 6987  | 15.49 |
| 10  | GH Pike       | 1969-1984    | 430  | 8746  | 20.34 |
| 11  | M Culkoff     | 1998-2014    | 413  | 7767  | 18.81 |
| 12  | JI Toyer      | 2007-2020    | 409  | 8296  | 20.28 |
| 13  | JA Grimble    | 1982-1998    | 401  | 8878  | 22.14 |
| 14  | CA Elder      | 1975-1989    | 366  | 7871  | 21.51 |
| 15  | DG Fox        | 1957-1986    | 356  | 6618  | 18.59 |
| 16  | PV James      | 1967-1977    | 356  | 7765  | 21.81 |
| 17  | ME Wilson     | 1975-2000    | 341  | 6133  | 17.99 |
| 18  | IA Moran      | 2000-2013    | 337  | 7429  | 22.04 |
| 19  | PJ Armitage   | 1973-1986    | 321  | 6482  | 20.19 |
| 20  | BJ Smith      | 1997-2011    | 318  | 5816  | 18.29 |
| 21  | RJ Cotton     | 1964-1972    | 310  | 4909  | 15.84 |
| 22  | NJ Cowell     | 2006-2016    | 305  | 5691  | 18.66 |
| 23  | A Baigent     | 1971-1981    | 297  | 5174  | 17.42 |
| 24  | A Jakes       | 1964-1973    | 295  | 3311  | 11.22 |
| 25  | D Quoyle      | 1981-2007    | 292  | 5849  | 20.03 |
| 26  | SJ Glenday    | 1976-1986    | 291  | 5726  | 19.68 |
| 27  | J White       | 1974-1983    | 287  | 4332  | 15.09 |
| 28  | G Metcalfe    | 2001–2012    | 285  | 4832  | 16.95 |
| 29  | WJ Stack      | 1905-1915    | 280  | 5338  | 19.06 |
| 30  | MTB Bonnell   | 1987-2012    | 280  | 5398  | 19.27 |
| 31  | A W Little    | 1979-1993    | 279  | 5963  | 21.37 |
| 32  | J Kazaglis    | 2000-2013    | 276  | 5303  | 19.21 |
| 33  | S Quartermain | 1978-1985    | 266  | 5165  | 19.42 |
| 34  | J Baird       | 1972-1979    | 264  | 4883  | 18.49 |
| 35  | D W Hanlin    | 1946-1952    | 258  | 3883  | 15.05 |
| 36  | B Druery      | 1967-1979    | 257  | 3443  | 13.40 |
| 37  | MB Pawley     | 1962-1968    | 256  | 5035  | 19.67 |

| Rank | Player       | Years played | Inn | NO | HS   | Runs  | Av   |
|------|--------------|--------------|-----|----|------|-------|------|
| 1    | GJ Mail      | 2004-2017    | 238 | 35 | 214* | 10247 | 50.  |
| 2    | EJM Cowan    | 1997-2020    | 240 | 22 | 253  | 9040  | 41   |
| 3    | NCR Larkin   | 2007-2020    | 250 | 27 | 246  | 8836  | 39.  |
| 4    | IA Moran     | 2000-2013    | 278 | 34 | 202  | 8731  | 35.  |
| 5    | AF Theobald  | 1999-2015    | 269 | 25 | 226  | 8191  | 33.  |
| 6    | LS Robertson | 2005-2020    | 284 | 38 | 193  | 7295  | 29.  |
| 7    | SJ Gray      | 1988-2004    | 269 | 22 | 143  | 6852  | 27.  |
| 8    | WR Hay       | 2005-2017    | 255 | 20 | 162* | 6525  | 27.  |
| 9    | AB Crompton  | 1961-1983    | 355 | 44 | 156  | 6373  | 20.  |
| 10   | CJ Tomko     | 1980-1999    | 275 | 27 | 103* | 6366  | 25.  |
| 11   | MWB Faraday  | 2005-2016    | 243 | 24 | 186  | 6241  | 28.  |
| 12   | D Quoyle     | 1981-2007    | 253 | 27 | 124  | 6236  | 27.  |
| 13   | A Cowan      | 2002-2020    | 281 | 17 | 108* | 6191  | 23.  |
| 14   | PW Logan     | 1978-2013    | 258 | 21 | 122  | 5781  | 24.  |
| 15   | T Jenkins    | 1974-1990    | 240 | 24 | 121* | 5778  | 26.  |
| 16   | AC Ridley    | 1987-2002    | 209 | 24 | 143* | 5679  | 30.  |
| 17   | TWR Kierath  | 1999-2019    | 298 | 64 | 123  | 5570  | 23.  |
| 18   | B Larkin     | 2006-2019    | 208 | 24 | 151  | 5455  | 29.  |
| 19   | AD Shaw      | 1979-2006    | 240 | 26 | 180  | 5294  | 24.  |
| 20   | ND Ridley    | 1991–2005    | 199 | 13 | 161  | 5229  | 28   |
| 21   | ME Wilson    | 1975-2000    | 247 | 36 | 120  | 5058  | 23.  |
| 22   | SD Stanton   | 2000-2008    | 188 | 29 | 134* | 5052  | 31.  |
| 23   | G Cooper     | 1977-1994    | 211 | 29 | 148  | 5015  | 27.  |
| 24   | KW Pitty     | 1980-1996    | 239 | 17 | 159  | 5009  | 22.  |
| 25   | JW Hill      | 2006-2020    | 193 | 24 | 200* | 4956  | 29.  |
| 26   | DS Miller    | 2007-2020    | 224 | 42 | 143  | 4903  | 26.  |
| 27   | DA Butchart  | 1990-2009    | 184 | 18 | 183  | 4761  | 28.  |
| 28   | IE Fisher    | 1960-1978    | 167 | 19 | 136  | 4620  | 31.  |
| 29   | BW Collins   | 1967-1982    | 214 | 11 | 113  | 4489  | 22   |
| 30   | JH Everett   | 1954-1967    | 193 | 19 | 147* | 4416  | 25.  |
| 31   | EB LeCouteur | 1960-1974    | 205 | 28 | 128  | 4349  | 24.  |
| 32   | RH Storey    | 1963-1976    | 191 | 30 | 107* | 4343  | 26.  |
| 33   | Р МасКау     | 1971-1986    | 192 | 16 | 125  | 4334  | 24.  |
| 34   | H Kerr       | 2013-2020    | 131 | 12 | 133  | 4198  | 35.  |
| 35   | S Sivapalan  | 2007-2018    | 155 | 7  | 122  | 4185  | 28.  |
| 36   | IW Foulsham  | 1963-1976    | 220 | 13 | 123* | 4180  | 20.  |
| 37   | P Hamblin    | 1982-1991    | 145 | 22 | 205* | 4066  | 33.  |
| 38   | C Williams   | 1992-2004    | 163 | 10 | 141  | 4039  | 26.  |
| 39   | KH Sheffield | 1947-1961    | 192 | 26 | 134* | 3982  | 23.  |
| 40   | HO Rock      | 1919-1926    | 95  | 7  | 161  | 3899  | 44.  |
| 41   | PO'Halloran  | 1997-2010    | 160 | 19 | 150* | 3828  | 27.  |
| 42   | I McCristal  | 1948-1966    | 199 | 40 | 96   | 3794  | 23.  |
| 43   | J Kazaglis   | 2000-2013    | 187 | 26 | 125  | 3742  | 23.  |
| 44   | R J Davison  | 1997-2002    | 88  | 6  | 168  | 3729  | 45.  |
| 45   | R Crittenden | 1982-1994    | 186 | 17 | 113  | 3664  | 21.0 |
| 46   | P Gannon     | 1969-1982    | 258 | 26 | 81   | 3597  | 15.  |
| 47   | H McKay      | 2001-2009    | 119 | 16 | 171  | 3574  | 34.7 |
|      | E Quoyle     | 1991-2010    | 166 | 5  | 132* | 3555  | 22.0 |

## SUCC Engages With Local Aboriginal Communities

### SEASON 2019/20 SAW SUCC SUPPORT THE INAUGURAL RECONCILIATION ROUND.

This initiative was driven by Cricket Australia following development of their first Reconciliation Action plan.

All community and premier cricket clubs throughout Australia were encouraged to have a barefoot huddle and take a significant step in Acknowledging the Traditional custodians in local communities. SUCC welcomed this initiative and engaged with a local cultural performer Harry Whitting for this event. Barefoot Huddles took place when 2nd grade and 4th faced Campbelltown-Camden on Feb 1, 2020.

The Cadigal tribe of the Eora Nation are the traditional custodians of the area from Sydney Harbour down to Tempe and to some of the Eastern suburbs.

The Board of SUCC also set out to engage with local Aboriginal communities and took steps to get local kids in for some coaching.

Koori Kids Cricket started in February.

2 sessions held on Sundays in Feb & March saw us begin supporting local Aboriginal kids with some coaching in the Martin Lambert centre. The anticipated numbers were down slightly due to a biblical deluge in Feb and a developing pandemic in Mar. However the kids who did attend jumped at the opportunity in using the facilities and the coaches and walked away very impressed. Thanks to Cam Borgas, Chris Blake and ex SUCC player Ryan Bulger for the coaching. And credit to Phil Logan, ex 1st grade Captain John Grimble, ex player Tim Croft and local Aboriginal Dad, Ronald Prince, for helping develop this initiative. Support for this ongoing program is welcome and the Foundation would like to welcome any alumni to enquire about this through Phil Logan (pwlogan@optusnet. com.au) and Tim Croft (timothy.croft@health.nsw.gov.au).



